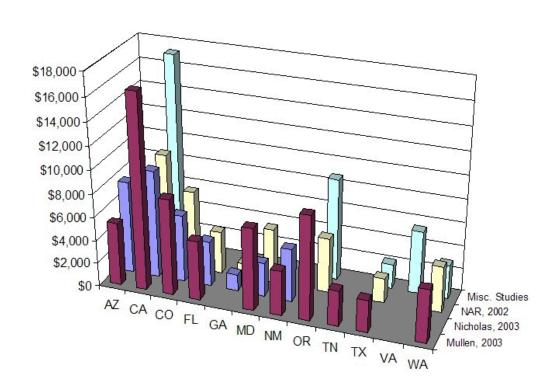
IMPACT FEE SURVEYS: THE NATIONAL PERSPECTIVE



Clancy Mullen, AICP

Duncan Associates Austin, Texas

presented at the Impact Fee Roundtable San Diego, California October 2003

IMPACT FEE SURVEYS: THE NATIONAL PERSPECTIVE¹

Increasingly, local government are charging new development up-front fees to defray the cost of major off-site infrastructure and facilities needed to serve growth. Because impact fees, unlike other types of in-kind developer exactions, are expressed in dollars and have published fee schedules, it is relatively easy to compare fees charged by different jurisdictions. In addition, local governments often take keen interest in the fees their neighbors and competing jurisdictions are charging. Consequently, impact fee surveys are in relatively high demand.

Despite the interest in impact fee surveys, however, there has been relatively little information available at the national level about what communities are charging. The most comprehensive national survey has been the one conducted by Dr. James C. Nicholas of the University of Florida. But while Dr. Nicholas has periodically released average impact fees by facility type, he has not published detailed information on fees charged by individual jurisdictions in his survey in many years.

This paper is primarily a vehicle for presenting detailed surveys of impact fees that individual jurisdictions across the country are charging. With Dr. Nicholas' permission, the author has reorganized his most recent survey data into a publishable format (see Appendix B). The author also presents the results of his own national impact fee survey for the first time (see Appendix A). The author also summarizes and presents the results from several other national and state-level surveys (see Appendices C through H).

What Qualifies as an Impact Fee?

The multitude of names used to refer to impact fees is one obstacle to developing an accurate survey of such fees. Common terms used to refer to impact fees include "capacity fees," "facility fees," "system development charges" and "capital recovery fees." Their common characteristics are that (1) they are charged only to new development, (2) they are standardized fees as opposed to ad hoc, negotiated payments and (3) they are designed and used to fund capital improvements needed to serve growth.

Utility Connection Fees. Water and wastewater connection fees that are used fund growth-related capital improvements should be classified as impact fees. However, connection fees often mix impact fee components with service fees that cover other types of costs, such as the purchase of a water meter, the inspection of the connection, or the administrative cost of establishing a new customer account. This presents the researcher with a problem. Counting only clearly labeled water and wastewater impact fees is likely to under-represent them, but seldom are there sufficient resources to interview local officials to determine what portion of a connection fee is actually an impact fee. As a general rule, a single-family connection fee in excess of \$1,000 for either water or wastewater is likely to be an impact fee in whole or part. Because water and wastewater fees preceded other kinds of impact fees, they are often less controversial than other types of impact fees. For these reason, it is often useful to look at "non-utility" impact fees separately from total impact fees.

¹The author, Clancy Mullen, AICP, is vice-president of infrastructure finance with Duncan Associates in Austin, Texas.

Fees-in-Lieu. Fees charged in-lieu of land dedication for parks and schools are conceptually very similar to impact fees, and should also be counted in an impact fee survey. Essentially, they function much like an impact fee for the land component of the facility. Indeed, some communities use an impact fee for the construction cost component, and combine that with a land dedication/fee-in-lieu requirement for the land component. In California, park fees in-lieu of land dedication are known as "Quimby fees," after the name of the 1966 state act authorizing such fees. Because they are not labeled as impact fees, land dedication fees-in-lieu are often overlooked in impact fee surveys.

Development Taxes. Another class of fees that is functionally very similar to impact fees is the development tax, which is sometimes also referred to as a development excise tax, privilege tax or facilities tax. This is a tax that only applies to new development, often on a per square foot basis, and is earmarked for capital improvements. For example, Boulder, Colorado hired consultants to conduct a nexus study and adopted an ordinance that had all of the trappings of an impact fee ordinance, including the earmarking of funds for specific types of capital facilities and providing credit against the charges for developer-constructed improvements, but instead of adopting them as impact fees adopted them as development taxes. The author includes development taxes in his impact fee survey.

Some Caveats

The results of impact fee surveys can easily be misinterpreted. This can be avoided if the reader keeps the following caveats in mind.

Not Exhaustive Samples. Most impact fee surveys only include communities that do charge impact fees, and exclude those that do not. Thus, an "average impact fee" must be understood as an average fee for those communities that charge impact fees, not as an average for all communities. Although in California state limits on local taxing authority and relatively liberal impact fee enabling legislation have combined to make impact fees virtually universal, in most other parts of the country communities that have impact fees (other than the ubiquitous water and wastewater connection fees) still tend to be in the minority.

Average Total or Total Average. In this paper, average fees are presented for a variety of capital facilities. These averages exclude communities that are represented in the survey but do not charge impact fees for the particular facility type. One could sum these average fees by facility type, but this "total of the average fees" does not represent the average fee for communities that charge impact fees. A more meaningful statistic, and the one reported in this paper, is the "average of the total impact fees" charged by all communities represented in the survey.

Not Random Samples. Impact fee surveys tend to be opportunistic. For the most part, the inclusion of a community is determined by how readily available the information is. Communities that post their fee schedules on the internet are more likely to be included in a survey than communities that do not. Consultants who compile surveys are more likely to include communities that have been clients or that are in the same region with former clients. For example, I compiled extensive surveys of impact fees in Arizona and Florida for client communities in those states. For these reasons, the fact that a state is not well represented in a national survey does not necessarily mean that the state does not have many impact fees (although that may be true).

Impact Fee Enabling Acts

State enabling legislation obviously influences the kind of impact fees that local governments enact. In most states, local governments have the authority to impose impact fees for water and wastewater facilities, although they may be called something else. To date, 27 states have adopted general impact fee enabling legislation for facilities other than water and wastewater. Arkansas was the most recent addition to the list with the passage of legislation in 2003. However, some states where impact fees are



popular, such as Florida, do not have impact fee enabling legislation. And in other states, such as Tennessee and North Carolina, enabling legislation takes the form of special acts for individual jurisdictions. The types of facilities that are eligible for impact fees under general state enabling acts are listed in Table 1.

Figure 2
FACILITIES ELIGIBLE FOR IMPACT FEES

				Storm					Solid	
State	Roads	Water	Sewer	Water	Parks	Fire	Police	Library	Waste	School
Arizona	-	-	-	-	-	•	-	-	-	
Arkansas	-	-	-	-	-	•	-	-		
California	-	-	•	-	-	•	-	•	•	•
Colorado	-	-	•	-	-	•	-	•	•	
Delaware	-	-	•	-	•	•	-	•	•	•
Georgia	-	•	•	•	•	•	•	•		
Hawaii	-	-	•	-	•	•	-	•	•	•
Idaho	-	•	•	•	•	•	•			
Illinois	-									
Indiana	-	-	•	•	•					
Maine	-	-	•		•	•			-	
Maryland (counties)	-	-	•	-	-	•	-	•	•	•
Nevada	-	-	•	-	-	•	-			
New Hampshire	-	-	•	-	-		•	•	•	•
New Jersey	-	-	•	-						
New Mexico	-	-	•	-	-		•			
Oregon	-	-	•	-	•					
Pennsylvania	-									
Rhode Island	-	•		•	•				•	
South Carolina	-	•	•	•	•		•			
Texas (cities)	-	•	•	•						
Utah	-	•	•	•	•	•	-			
Vermont	•	•	•	•	•		•	•	•	•
Virginia	•	•	-							
Washington	•				-	•				-
West Virginia	•	•	•	•	•	•	•			•
Wisconsin (cities)	•		•	•	•	•	•	•	-	
Wisconsin (counties)						•				

National Impact Fee Surveys

There are at least three recent impact fee surveys of national scope. The one with the longest lineage is the survey by Dr. James C. Nicholas of the University of Florida, which he has been conducting since 1988 and which has been published periodically. This paper presents for the first time a survey conducted by the author. Finally, this paper summarizes the results of a survey conducted for the National Association of Realtors (NAR) in 2002.

The three studies differ in certain important respects. The NAR survey reports impact fees only for single-family units, while the other two also report fees for multi-family units and per 1,000 square feet for retail, office and industrial uses. Each survey includes about 150 communities, but because of some overlap, the combined sample is 349. The NAR survey generally tends to report lower fees than the other two, which appears to be at least partly the result of incomplete and outdated information for some communities.

Mullen Survey, 2003. The author's survey includes 159 jurisdictions, with concentrations in Florida (33) and Arizona (27). Only 4 percent of the jurisdictions are from California, compared to 15 percent for the NAR study and 23 percent for the Nicholas study. Ninety-three percent of surveyed jurisdictions charge at least one non-utility impact fee. The fees charged by individual jurisdictions are presented in **Appendix A**. In cases where multiple fees would be possible based on location or some other factor, an attempt was made wherever possible to present an "average fee."

Nicholas Survey, 2003. The current version of this long-running survey includes 152 jurisdictions, with the bulk of them in Florida (51) and California (41). Most of these jurisdictions (96%) charge at least one non-utility impact fee. The survey results for individual jurisdictions are presented in **Appendix B**. Where fees within a jurisdiction vary by location or some other factor, Dr. Nicholas reports the highest and lowest fees in the range, and this has been presented here as the average of the extremes. Dr. Nicholas provides an analysis of the evolution of impact fees over time as reflected in his on-going survey in an accompanying paper.² The average fees and sample sizes reported in that paper differ from the ones shown in the appendix because they were calculated slightly differently (Dr. Nicholas counts low and high fees charged by the same jurisdiction as two separate observations).

NAR Survey, 2002. The National Association of Realtors survey was reportedly conducted in 2002, although some of the information is older. Unlike the other two surveys, this one only reports fees for single-family units. Of the 150 jurisdictions surveyed, there are modest concentrations in Florida (24) and California (22). Ten percent of jurisdictions included in the survey charge only water or wastewater impact fees. The survey results for individual jurisdictions are presented in **Appendix C**.

² James C. Nicholas, "Impact Fees Around the Country: From Hither to Yon," presented at the 2003 Impact Fee Roundtable, San Diego, California, October 2003.

State-Level Surveys

More narrowly-focused surveys within a single state sometimes avoid the problems of self-selection and surveyor bias that plague national impact fee surveys. Some of the more comprehensive of these state-level surveys are listed below.

Arizona. Planning and Research, Inc., Development Impact Fees, Best Practices Paper #3: Growing Smarter Implementation Project, Maricopa Association of Governments, January 15, 2002, http://www.mag.maricopa.gov/detail.cms?item=2319 (contains a survey of impact fees in the Phoenix area). Most of these are covered more accurately in the author's national survey.

City of Phoenix, Valley-Wide Cost of Development Study, 2001, proceedings of 2002 Impact Fee Roundtable (survey of development fees and impact fees for 11 cities and Maricopa County).

California. California Department of Housing and Community Development, *Pay to Play: Residential Development Fees in California Cities and Counties, 1999*, August 2001, http://www.hcd.ca.gov/hpd/pay2play/pay_to_play.html (survey of 89 cities and counties). The fee data has been extracted by the author and is attached as **Appendix D**.

Santa Barbara County Association of Governments, *Traffic Impact Fee Survey*, May 1997(survey of road and transit impact fees for 264 California jurisdictions, including all 58 counties and 44 percent of cities). Somewhat dated but the most comprehensive study of road impact fees in California. Only available in hard copy (contact Mike Powers, Deputy Director of Planning at 805-961-8910).

Florida. The Planning Commission *Hillsborough County Impact Fee Staff Report*, August 15, 2003, http://www.plancom.org (includes a survey of non-utility impact fees per single-family unit for 34 Florida counties). This survey was conducted by the city/county planning agency serving Tampa, Hillsborough County, Plant City and Temple Terrace.

Maryland. Ridlington, Elizabeth and Brad Heavner, Accounting for Sprawl's Costs: How Development Impact Fees Can Discourage Low-Density Development, MaryPIRG Foundation, September 2003, http://marypirg.org/reports/Maryland_ImpactFees03.pdf (includes a survey of impact fees/excise taxes charged by Maryland counties).

Oregon. City of Eugene Public Works, *System Development Charges, Community Comparison*, November 2002, http://www.ci.eugene.or.us/PW/SDC/ (survey of 16 Oregon cities and one county, includes fees for single-family, multi-family, office, quality restaurant, and home improvement superstore). The author has compiled the data and presents it in **Appendix E**.

Tennessee. Tennessee Advisory Commission on Intergovernmental Relations, *Paying for Growth: General Assembly Authorizations for Development Taxes and Impact Fees*, Staff Research Brief Number 9, April 2002, http://www.state.tn.us/tacir/PDF_FILES/Growth_Policy/PayingForGrowth.pdf (identifies all 26 jurisdictions that charge an impact fee or development tax, as well as all that are authorized by special act or home rule powers).

Texas. City of Denton, "Development Impact Fee Survey: Water and Sewer Impact Fees as of 11-22-02" (a graph summarizing the results of a survey of 24 cities). The author presents the survey data in **Appendix F**.

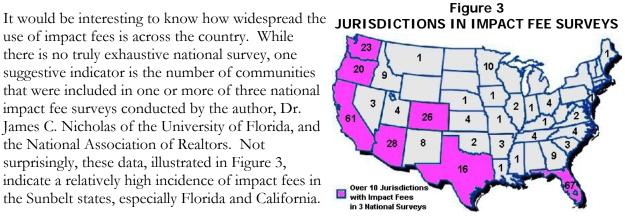
Virginia. University of Virginia, Weldon Cooper Center for Public Service, 2002 Tax Rates, Virginia's Cities, Counties and Selected Towns, 21st Annual Edition, Sections 22 and 23, http://www.virginia.edu/coopercenter/vastat/taxrates2002 (all cities and counties as well as many towns responded to survey on water and sewer connection fees; also lists several cities and counties that assess road impact fees). The author has summarized the results in **Appendix G**. Communities that identified non-impact fee components of connection fees (hookup or meter fees), specifically listed availability fees, local facilities fees, off-site facilities fees or system development charges, or that charged an unspecified water or wastewater connection fee that exceeds \$2,000 (for either water or sewer) were included.

Washington. Municipal Research & Services Center, "Impact Fees Collected by Washington Cities," from MRSC website (www.mrsc.org accessed 6/5/2000, no longer available on-line), identifies 49 cities that collect Growth Management Act impact fees for road, park, school and fire facilities (water/wastewater fees not surveyed), gives single-family rates per unit from Association of Washington Cities 1998 Tax & User Fee Survey for some cities. The results of this survey have been summarized by the author in **Appendix H**.

Municipal Research & Services Center, "Impact Fees Collected by Washington Counties," from MRSC website (www.mrsc.org accessed on 6/5/2000, no longer available on-line), identifies road, park and school impact fees for six counties based on 1998 Washington Association of Counties survey and 1999 Survey of Clark and Thurston Counties by MRSC. The results of this survey have been summarized by the author in **Appendix H**.

Utilization Rates

use of impact fees is across the country. While there is no truly exhaustive national survey, one suggestive indicator is the number of communities that were included in one or more of three national impact fee surveys conducted by the author, Dr. James C. Nicholas of the University of Florida, and the National Association of Realtors. Not surprisingly, these data, illustrated in Figure 3, indicate a relatively high incidence of impact fees in the Sunbelt states, especially Florida and California.



Average Fees by State

Average total impact fees, including utility connection fees that function like impact fees, reported for each of the states in the three national surveys and in selected state surveys are summarized in Table 1. These data are graphically illustrated in Figure 4. Most striking is how much higher the impact fees are in some of the western states (California in particular, but also Arizona, Colorado and Oregon) than in most of the rest of the country.

Part of the reason for higher fees in Arizona, Colorado and Oregon is that the have relatively high water and wastewater impact fees. Looking only at non-utility fees, the difference is less pronounced, as illustrated in Figure 5..

Impact fees charged by communities in California, however, are tend to be about twice as high as in other states, regardless of whether one is looking at total or non-utility fees. The reason for California's higher fees may be found in analyzing the breakdown of fees by facility type by state.

Figure 4 AVG. TOTAL FEE PER SINGLE-FAMILY UNIT

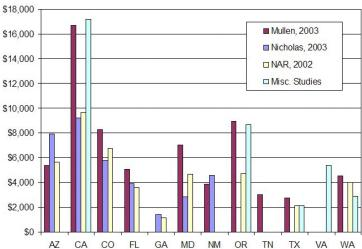


Figure 5
AVG. NON-UTILITY FEE PER SINGLE-FAMILY UNIT

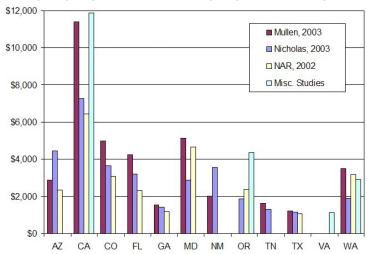


Table 1
AVERAGE TOTAL SINGLE-FAMILY IMPACT FEE BY STATE, SELECTED SURVEYS

	Mullen, 20	003	Nicholas,	2003	NAR, 20	02	State S	urve	ys
State	Avg Fee	n	Avg Fee	n	Avg Fee	n	Avg Fee	n	Year
AR	\$2,146	3	na	1					
AZ	\$5,389	27	\$7,924	5	\$5,667	7			
CA	\$16,710	7	\$9,224	41	\$9,658	22	\$17,191	87	1999
CO	\$8,253	14	\$5,795	11	\$6,778	9			
DE	na	1			na	1			
FL	\$5,090	33	\$3,921	51	\$3,599	24			
GA	\$1,541	3	\$1,434	4	\$1,153	5			
HI			na	1					
IA			na	1					
ID	\$3,215	2	\$3,458	2	\$2,738	7			
IL			na	1	na	1			
IN					na	1			
KS	\$1,775	2	na	1	\$1,595	2			
KY			na	1					
LA	na	1							
ME					na	1			
MD	\$7,025	11	\$2,868	11	\$4,656	5			
MO	na	1							
MS	na	1							
MT	na	1	na	1					
NC	\$5,380	3	na	1	na	1			
NE	na	1							
NH	\$3,526	2	na	1	\$4,679	4			
NM	\$3,860	7	\$4,545	4					
NV	\$2,704	2	\$3,342	2		1			
ОН			na	1	\$1,630	3			
OK					\$1,022	2			
OR	\$8,935	5	\$2,184	2	\$4,717	15	\$8,708	17	2002
RI					na	1			
SC	\$3,672	3	\$515	2					
TN	\$3,059	4	\$2,128	3	na	1			
TX	\$2,727	8	\$2,194	2	\$2,114	9	\$2,114	24	2002
UT	\$2,158	3			na	1			
VA	\$9,156	2					\$5,413	60	2002
VT	\$6,063	2			\$2,248	3			
WA	\$4,510	8	\$4,631	2	\$3,988	15	\$2,895	30	1999
WI	\$5,953	2			\$964	9			
Total	\$5,626	159	\$5,584	152	\$4,465	150	na	na	

Source: See text.

Impact fees charged by California jurisdictions tend to be almost four times as high as average fees charged nationally. A comparison of average fees by facility type in Table 2 below reveals that this is due almost equally to two factors. First, the average fees for individual facilities tend to be almost twice as high as average fees charged nationally (see California to national ratio of theoretical total fees, which represents the fee that would be charged by a community that charged the average of all types of fees). Second, California jurisdictions are about twice as likely to charge an impact fee for a particular facility (see California to national ratio of the percent of theoretical total fees actually charged).

Table 2
CALIFORNIA VERSUS NATIONAL AVERAGE FEES

	National	California	CA/
Type of Facility	Average	Average	National
Roads	\$1,643	\$2,758	168%
Water	\$2,178	\$3,369	155%
Wastewater	\$1,958	\$2,901	148%
Drainage	\$1,158	\$1,051	91%
Parks	\$1,158	\$3,235	279%
Libraries	\$433	\$328	76%
Fire/EMS	\$279	\$441	158%
Police	\$146	\$343	235%
Gen. Govt	\$518	\$1,174	227%
Schools	\$2,779	\$4,354	157%
Other	\$965	\$3,036	315%
Avg. Total Charged	\$4,614	\$17,191	373%
Avg. Total Non-Utility Charged	\$3,084	\$11,884	385%
Theoretical Total	\$12,893	\$22,991	178%
Theoretical, Non-Utility	\$8,757	\$16,720	191%
% of Theoretical Total	36%	75%	208%
% of Theoretical Non-Utility	35%	71%	203%

Source: National average is unweighted average of average fees from Mullen, Nicholas and NAR national surveys taken in 2002-2003; California average is average fees from 1999 survey by California Department of Housing.

What does this mean in ordinary language? Proposition 13 and liberal state enabling legislation have combined to encourage local governments to charge impact fees. For example, virtually all of the 87 jurisdictions represented in the 1999 California impact fee survey charged school impact fees, whereas school impact fees are rare in the rest of the country (outside of Florida and Washington state). In addition, relatively high land costs in California help to account for higher fees for individual facilities, particularly for land-intensive facilities such as parks (park fees in lieu of land dedication often are several times as high as park development fees). Finally, relatively high housing costs (due in part to high land costs) make it easier to absorb high impact fees.

Single-Family (3-BR, 2,000 sf, on 10,000 sq. ft. lot at density of 4 UPA and value of \$200,000)

State	County	Jurisdiction	T	Total		Roads					Library			GenGovt	Schools	Other
	Benton	Bentonville		\$3,598	\$504	Noaus	\$1,371		Diani	I di Ko	Library	\$504	1 Olice	OCHOOVE	OCHOOIS	Other
	Faulkner	Conway		\$1,698		\$1,039	Ψ1,571	ψ1,720		\$659		ΨΟΟΨ				
	Washington	Fayetteville		\$1,143	ψ1,030	ψ1,009	\$308	\$835		ψυυσ						
AK	vvasnington	rayetteville		φ1,1 4 3			\$300	φοσσ								
ΑZ	Cilo	Dayson		\$5,032	¢4 247	ተ ርባባ	Ф2 7 0 <i>E</i>			\$647		1			I	
AZ		Payson			\$1,247	\$600	\$3,785	Φ4. Γ 00	ተ ጋርር				ተ ር ር	0450		
		Sedona		\$8,276	\$3,776	\$811	ФО ООО	\$4,500	\$369		ФОО 4	# 400	\$66	\$153		
	Maricopa	Avondale		\$9,999	\$3,456	\$873	\$3,289	\$3,254		\$791	\$264	\$489	\$187	\$585		\$267
	Maricopa	Buckeye		\$4,963	\$380	#4 500	\$1,331	\$3,252		Φ4.400	Ф70	\$380	# 400			
	Maricopa	Chandler		\$7,478	\$3,273	\$1,589	\$3,008	\$1,197		\$1,106	\$70	\$108	\$163	\$237		
	Maricopa	Fountain Hills		\$3,495	\$3,495	\$609	Φο 770	#0.500		\$2,388		Φ00.4	\$32	\$466		
	Maricopa	Gilbert		\$7,530	\$2,219	\$143	\$2,779	\$2,532		\$1,015		\$334	\$395	\$332		2221
	Maricopa	Glendale		\$7,887	\$3,840	\$613	\$2,370	\$1,677		\$1,091	\$514	\$339	\$359	\$660		\$264
	Maricopa	Goodyear		\$7,417	\$3,328	\$739	\$2,955	\$1,134		\$1,065	\$205	\$385	\$290	\$351		\$293
	Maricopa	Mesa		\$3,603	\$1,637		\$907	\$1,059		\$696	\$378	\$145	\$160			\$258
	Maricopa	Peoria		\$12,453	\$6,662	\$4,028	\$3,795	\$1,996		\$1,361	\$294	\$275	\$186	\$518		
	Maricopa	Phoenix		\$11,568	\$6,181	\$3,755	\$3,551	\$1,836		\$1,472	\$271	\$146	\$96	\$79		\$362
AZ	Mariciopa	Scottsdale		\$6,567	\$906		\$3,055	\$2,606	\$906							
	Maricopa	Suprise		\$7,509	\$2,679	\$524	\$2,594	\$2,236		\$1,356			\$445	\$354		
	Maricopa	Tempe		\$2,824			\$1,266	\$1,558								
ΑZ	Mohave	Bullhead City		\$270			\$270									
ΑZ	Navajo	Show Low		\$3,871	\$856		\$907	\$2,108		\$293	\$280		\$283			
ΑZ	Pima	Pima County		\$2,500	\$2,500											
ΑZ	Pima	Marana		\$2,435	\$2,435	\$2,435										
ΑZ	Pima	Oro Valley		\$4,202	\$2,128	\$2,128	\$2,074									
ΑZ	Pima	Tucson		\$1,416			\$1,416									
ΑZ	Pinal	Apache Junction		\$5,448	\$2,527	\$1,485	\$921	\$2,000		\$564	\$262		\$133	\$83		
ΑZ	Pinal	Casa Grande		\$2,864	\$1,473	\$94		\$1,391	\$507		\$204	\$324	\$231	\$113		
ΑZ	Pinal	Florence		\$2,400			\$1,500	\$900								
	Pinal	Queen Creek		\$7,309	\$4,630			\$2,679		\$3,229	\$616		\$185	\$600		
	Yavapai	Chino Valley		\$3,835	\$3,835	\$2,519		. ,		\$455	\$122	\$358	\$252	\$129		
	Yavapai	Prescott		\$2,364	\$2,364	\$469				\$1,116	\$253	\$167	\$84	\$275		
	•	•		. , ,	. ,					. ,			•			
CA	Yolo	Davis		\$15,596	\$12,013	\$5,227	\$2,198	\$1,385	\$376	\$3,261		\$745		\$1,843		\$561
	El Dorado	El Dorado Co				\$11,149	\$6,613	\$5,808	,	\$2,762		\$900			\$8,541	\$885
	Los Angeles	Lancaster		\$8,087	\$8,087	\$1,754	,		\$2,512		\$556			\$119		varies
	Sacramento	Sacramento			\$14,205		\$1,059	\$4,500	\$6,000						\$3,680	
	San Diego	San Diego		\$18,606			\$4,504		. , -	. ,						\$11,602
		San Francisco		\$5,256			\$2,676	+ /							\$2,580	, , , , ,
	Santa Cruz	Santa Cruz Co		\$13,000		\$4,000		\$3.000	\$3,000						. ,	
		100		V 10,000	4 · , · · ·	¥ 1,000	+-,	+ -,	4 0,000						ı	
CO	Adams	Adams Co		\$1,599	\$1,599	\$1,599										
	Adams	Commerce City		\$1,181	\$1,181	\$1,181										
	Boulder	Boulder		\$20,923		\$1,794	\$8,650	\$1,655	\$3,240	\$2,033	\$354	\$189	\$227	\$236	\$2,080	\$465
	Eagle	Eagle Co		\$3,433	\$3,433	\$1,600	+-,000	+ 1,000	Ţ - , = . 0	+=,000	7001	Ţ.00	Ψ -	7_00	\$1,833	7.55
	Eagle	Basalt		\$14,465	\$7,565	\$500	\$3,400	\$3,500		\$5,178					\$1,887	
	Eagle	Eagle		\$2,072	\$2,072	\$922	ψο, 100	\$5,000		Ψ0,110		\$1,150			ψ., σο ι	
	Lagic	Lagie		ΨΖ,01Ζ	ΨΖ,01Ζ	ψυΖΖ						ψ1,100			l .	<u> </u>

State	County	Jurisdiction		Non-Util	Roads	on 10,000 Water	Sewer	Drain	Parks	Library	Fire	Police G	enGovt	Schools	Other
	El Paso	Colorado Springs	\$7.667	\$3.155		\$3,774	\$738	\$1,604	\$834					\$717	
СО	Jefferson	Jefferson Co	\$1,436	\$1,436	\$1,436	+ - /	,	7 /	*					*	
	Larimer	Larimer Co	\$3,172	\$3,172	\$1,913				\$1,259						
CO	Larimer	Loveland	\$16,791		\$3,112	\$3,970	\$1,840	\$445	\$3,650	\$904	\$527	\$365	\$700	\$688	\$590
СО	Larimer	Ft. Collins	\$17,300	\$7,631	\$2,137	\$8,639	\$1,030	\$669	\$3,092	\$489	\$175	\$121	\$222	\$726	
CO	Pitken	Pitken Co	\$9,883	\$9,883	\$5,664				\$3,150					\$1,069	
СО	Weld	Weld Co	\$1,987	\$1,987	\$1,987										
CO	Weld	Windsor	\$13,628	\$5,028	\$1,993	\$6,000	\$2,600	\$730	\$2,305						
DE	New Castle	New Castle Co	\$8,895	\$731			\$8,164		\$328	\$138	\$91	\$62	\$112		
	ID	Draward Ca	<u>фо</u> гоо	<u></u>	i.a.a				#204		ı	1		¢4.007	\$421
	Broward	Broward Co	\$2,502	\$2,502	varies				\$384	¢404	\$156	¢150	ტეტე	\$1,697	\$421
<u>FL</u>	Citrus	Citrus Co	\$3,171	\$3,171	\$1,470				\$435	\$121	\$156	\$150	\$203	\$636	
<u>FL</u>	Clay	Clay Co	\$2,000	\$2,000 \$8,780	\$4,629	ቀኃ ይዕዕ	\$2.040		Φ4 CO2	\$238	Ф200	¢440		\$2,000	\$114
FL FL	Collier	Collier Co Miami/Dade Co	\$14,310			\$2,690	\$2,840		\$1,603 \$1,173	⊅230	\$300 \$177	\$118 \$101		\$1,778 \$2,448	\$114
	Dade		\$5,173 \$4,894	\$5,173 \$4,894	\$1,275				\$1,173	\$95	\$117	\$101	# 400	\$2,446	
<u>FL</u>	Hernando	Hernando Co	\$5,691	\$2,141	\$1,845 \$1,542	\$1,650	\$1,900		\$113 \$354	фээ	\$49	\$131	\$192	\$2,406 \$196	
<u>FL</u>	Hillsborough	Hillsborough Co				\$1,000	\$1,900		 \$354		\$49			\$196	
FL	Hillsborough	Tampa	\$2,051	\$2,051	\$1,855									\$196	
<u>FL</u>	Indian River	Indian River Co	\$1,523	\$1,523	\$1,523						\$130			¢4.440	
FL FL	Lake Lee	Lake Co Lee Co	\$6,461 \$6,274	\$6,461 \$6,274	\$2,189 \$2,436				\$1,116		\$490			\$4,142 \$2,232	
FL		Cape Coral	\$7,415	\$4,979	\$1,379	\$864	\$1,572				\$253			\$2,232	
FL	Lee	Ft. Myers	\$9,207	\$5,188	\$2,436	\$2,023			\$1,115		\$520			\$2,232	
FL	Lee Manatee	Manatee Co	\$5,152	\$5,160	\$2,430	φ2,023	\$1,996		\$400		\$27	\$104		\$2,500	
FL	Marion	Marion Co	\$1,496	\$1,496	\$1,359				φ 4 00		\$137	φ10 4		φ2,300	
FL	Martin	Martin Co	\$5,212	\$5,212	\$2,150			-	\$1,296	\$280	\$103	\$136	\$274	\$973	
FL	Orange	Orange Co.	\$5,212	\$5,212	\$2,130				φ1,290	φ200	\$149	\$70	Ψ ∠14	\$2,828	
FL	Orange	Ocoee	\$9,561	\$5,730	\$1,866	\$966	\$2,865		\$500		\$364	\$172		\$2,828	
FL	Orange	Orlando	\$6,903	\$4,020	\$1,000	ψθΟΟ	\$2,883		ψουσ		ψ504	Ψ112		\$2,828	-
FL	Orange	Winter Garden	\$8,356	\$5,011	\$2,183	\$1,310	\$2,005							\$2,828	-
FL	Osceola	Osceola Co	\$6,977	\$6,977	\$4,149	ψ1,510	ΨΖ,000							\$2,828	
FL	Palm Beach	Palm Beach Co	\$7,143	\$7,143	\$3,604				\$1,350	\$203	\$427	\$115	\$184	\$1,260	
FL	Palm Beach	Palm Beach Gardens	\$9,221	\$9,221	\$4,631				\$2,480	\$203	\$345	\$136	\$166	\$1,260	
FL	Pasco	Pasco Co	\$4,898	\$4,898	\$2,167				\$892	\$145	Ψ5 10	ψ100	Ψ100	\$1,694	
FL	Pinellas	Pinellas Co	\$2,129	\$1,777	\$1,777	\$352			ΨOOZ	ψσ				Ψ1,00+	
FL	Polk	Polk Co	\$2,775	\$2,775	\$967	Ψ00Z					\$49	\$152		\$1,607	
FL	Polk	Lakeland	\$5,984	\$3,974	\$1,559	\$910	\$1,100		\$415		\$161	\$232		\$1,607	varies
FL	St Johns	St. Johns Co	\$2,630	\$2,630	\$1,115	40.0	ψ.,100		\$467		\$91	\$42	\$186	\$729	. 31100
FL	St Lucie	St. Lucie Co	\$3,753	\$3,753	\$1,823				\$403	\$161	\$258	Ψ12	\$308	\$800	
FL	Sarasota	Sarasota Co	\$2,637	\$2,637	\$1,959				\$462	\$216	Ψ_00		4000	Ψ000	
FL	Sarasota	North Port	\$1.587	\$1.587	\$1,113				\$290	Ψ=.0	\$119	\$65			
FL	Seminole	Seminole Co	\$2,671	\$2,671	\$1,061				+ =50	\$54	\$172	400		\$1,384	
FL	Volusia	Volusia Co	\$3,078	\$3,078	\$1,184				\$507	Ţ	\$248	+		\$1,139	

Canton

\$1,054

\$1,054

GA Cherokee

\$1,054

Single-Family (3-BR, 2,000 sf, on 10,000 sq. ft. lot at density of 4 UPA and value of \$200,000)

0		I	Sing							ty of 4 UP						
	County	Jurisdiction			Non-Util		Water	Sewer	Drain		Library		Police	GenGovt	Schools	Other
	Cobb	Roswell		\$2,024		\$162				\$1,303		\$560	ļ			
GΑ	Fulton	Atlanta		\$1,544	\$1,544	\$987	\$0	\$0		\$410		\$114	\$33			
ID	Ada	Boise		\$1,529	\$1,529	\$728				\$801			'			
ID	Kootenai	Post Falls		\$4,901	\$1,025	\$287	\$1,616	\$2,260		\$650			\$88			
<u> </u>				,												
KS	Johnson	Lenexa		\$1,800	\$1,800	\$1,800										
	Johnson	Overland Park		\$1,750		\$1,750										
110	0011110011	O VOITAITA T AIR		ψ1,700	ψ1,700	ψ1,700										
ΙΛ	E Baton Rouge	Baton Rouge		\$864	I	Ī		\$864							Г	
LA	E Balon Rouge	Daton Rouge		φ00 4	<u> </u>	<u> </u>		φου 4								
МР	A ra ra A mu ua al a l	Ann Annadal Ca		#4.004	Φ4 OC4	ተበርብ							C444		<u> </u>	
	Ann Arundel	Ann Arundel Co		\$4,361	\$4,361	\$862				0000			\$111		\$3,388	Φ0.50
	Calvert	Calvert Co		\$3,950						\$600		,			\$3,000	\$350
	Carroll	Carroll Co		\$4,744						\$547			ļ		\$4,197	
	Charles	Charles Co		\$9,700	+ - ,										\$9,700	
MD	Dorchester	Cambridge		\$4,500	\$200		\$1,500			\$200						
MD	Frederick	Frederick Co		\$17,801	\$7,501	\$220	\$4,300	\$6,000			\$414		·		\$6,867	
MD	Howard	Howard Co		\$1,600	\$1,600	\$1,600				ĺ						
MD	Montgomery	Montgomery Co		\$5,322	\$2,268	\$2,268	\$1,344	\$1,710					·			
		Prince George's Co			\$12,000		\$1,344			1					\$12,000	
		Queen Anne's Co		\$5,744			+ 1,0 11	- + 1,1 1 0				\$1,014			\$4,730	
	St. Mary's	St. Mary's Co		\$4,500		\$450	+			\$675		Ψι,σιι			\$3,375	
IVID	Ot. Mary 3	Ot. Mary 3 OO		Ψ+,500	Ψ+,500	Ψ-υυ				ΨΟΙΟ					ψ5,575	
MO	Clay/Jackson	Kansas City		\$711	\$711	\$711									П	
IVIO	Ciay/Jackson	Ransas City		Ψ111	Ψ111	Ψ/ 11										
MC	Madiana	Madiana		Φ 000	#000	ተበርብ									т т	
IVIS	Madison	Madison		\$869	\$869	\$869									<u> </u>	
	0 " "	ln .		AO 107	A4 755	A4 500	A4 040	AO 100				# 400				
MI	Gallatin	Bozeman		\$6,107	\$1,755	\$1,592	\$1,919	\$2,433				\$163	·		<u>i</u>	
		Γ-													т т	
	Wake	Cary		\$7,598		\$2,535	\$1,960	\$3,103					ļ			
	Durham	Durham		\$3,155		\$806				\$349	j	,	İ		\$2,000	
NC	Orange	Orange Co.		\$5,388	\$3,000		\$1,016	\$1,372		į J	j				\$3,000	
NE	Lancaster	Lincoln		\$2,500	\$1,375	\$1,225	\$750	\$375		\$150						
						<u> </u>										<u> </u>
NH	Merrimack	Concord		\$3,290	\$3,290	\$1,330				\$620					\$1,340	
	Rockingham	Fremont		\$3,761		+ /				7			<u> </u>		\$3,761	
	rtoottingnam	Tomone		φο,τοι	φο,νοι	i									ψο,. σ .	
NIM	Bernalillo	Bernalillo Co		\$7,200	\$7,200	\$3,068			\$2,657	\$763		\$490	<u> </u>		Г	\$222
	Dona Ana	Las Cruces		\$2,522	\$249	ψυ,υυυ	\$1,225	\$1,048	ΨΖ,007	\$249		ψ 1 30			 	ΨΖΖΖ
		Ruidoso		\$4,046	φ ∠ 49		\$2,286	\$1,048		φ 24 9					\vdash	
	Lincoln				Φ0.70.1	Φ4 5 4 7				0070		6171		<u> </u>	├	Φ07
	Sandoval	Rio Rancho		\$6,094	\$2,724	\$1,547	\$1,230	\$2,140		\$976		\$174		 '		\$27
	Santa Fe	Santa Fe		\$3,379	\$631	\$181	\$2,013	\$735		\$450				<u> </u>	\longmapsto	
NM	Santa Fe	Santa Fe County		\$550	\$550					1 1		\$550		1 '	1	
	Valencia			\$3,227	\$850		\$1,061	\$1,316		\$850			<u> </u>			

Single-Family (3-BR, 2,000 sf, on 10,000 sq. ft. lot at density of 4 UPA and value of \$200,000)

0		1	011	igie-raiiiii												
	County	Jurisdiction			Non-Util		Water		Drain		Library	Fire	Police	GenGovt	Schools	Other
	Washoe	Reno			\$2,683			\$2,225		\$1,000						
NV	Clark	Las Vegas		\$500	\$500	\$500										
OR	Clackamas	West Linn		\$19,435	\$12,512	\$4,065	\$4,395	\$2,528	\$439							
	Lane	Eugene		\$3,276	\$2,854	\$1,312		\$422	\$560	\$982						
	Marion	Salem		\$10,581	\$4,519		\$3,629		\$389	\$2,602						
	Washington	Washington Co		\$4,150			. ,	\$2,300	\$500	. ,						
	Washington	Hillsboro		\$7,235		\$2,390		\$2,300	\$500	\$2,045	<u> </u>					
0.1	, radimigram			ψ. ,=σσ	ψ .,σσσ	ψ=,σσσ		Ψ=,σσσ	Ψοσο	Ψ=,σ.σ						
SC	Beaufort	Beaufort Co		\$1,018	\$1,018	\$335				\$263	\$420					
	Beaufort	Hilton Head		\$5,717		\$1,084	\$1,475	\$2,836		\$215	\$107					
	Berkeley	Mt. Pleasant		\$4,281		\$958	\$955			\$358	φισι	\$231	\$69			\$234
SC	Derkeley	IVII. FIEdSalli		φ 4 ,201	φ1,00U	\$900	φθυυ	φ1, 4 70		φυυο		Φ231	фОЭ			Φ 234
TNI	In 4	Franklin		ΦE 400	#0.000	#4.000	Φ4.40E	Φ0.00F						I	1	Фооо
	Maury	Franklin		\$5,486	\$2,206	\$1,286	\$1,185			0044						\$920
	Rutherford	LaVergne		\$3,657		\$884	\$587	\$1,875		\$311		^				
	Rutherford	Smyrna		\$1,849		\$1,105				\$469		\$275				
TN	Sumner	White House		\$1,245	\$1,245	\$381				\$396		\$186	\$282			
TX	Brazos	College Station		\$556	\$556					\$556						
	Collin	McKinney		\$2,101	\$1,151	\$1,151	\$425	\$525								
TX	Denton	Denton		\$4,592			\$3,155	\$1,437								
TX	Tarrant	Arlington		\$2,094	\$1,396	\$670	\$383	\$315		\$726						
TX	Tarrant	Colleyville		\$4,011		\$1,776	\$2,056	\$179								
	Tarrant	Ft. Worth		\$826	. ,	. ,	\$372	\$454								
TX	Tarrant	Watauga		\$1,180	\$1,180		·		\$1,180							
	Williamson	Georgetown		\$6,459	¥ 1,100		\$4,590	\$1,869	¥ 1,100							
		goto		ψο, .σσ			ψ.,σσσ	ψ.,σσσ								
LIT	Salt Lake	Sandy City		\$2,926	\$1,740		\$1,186		\$905	\$835						
	Salt Lake	West Valley City		\$1,424		\$467	ψ1,100		\$302	\$595		\$33	\$27			
	Tooele	Tooele		\$2,125		Ψτοι			Ψ002	\$2,125		ψυυ	ΨΖΙ			
01	TOOGIG	100616	100000	ΨΖ, 1ΖΟ	ψΖ, ΙΖΟ					ΨΖ, ΙΖΟ						
١/٨	Louden	Leesburg		\$9,608	T	ı	\$3,756	\$5,852								
					£4.000	64.000									-	
VA	Stafford	Stafford Co		\$8,703	\$1,603	\$1,603	\$3,600	\$3,500								
\	01:11	In it		0.4.400	\$4.400	Φ000				M4.404	Φ 7 0.4	00.40	Φ00		04.540	
	Chittenden	Burlington		\$4,120		\$306				\$1,164	\$724	\$348	\$68		\$1,510	
VT	Chittendon	Williston		\$8,006	\$8,006	\$300				\$799					\$6,908	
														1		
	King	King Co		\$5,087		\$1,715									\$3,372	
	King	Bothell		\$5,431		\$2,093	\$1,400			\$1,345						
	King	Kirkland		\$5,047	\$1,578	\$966	\$1,758	\$1,711		\$612						
WA	Kitsap	Kitsap Co		\$1,974	\$1,974	\$520				\$491					\$963	
	Pierce	Pierce Co		\$1,969	\$1,969					\$294					\$1,675	
	Skagit	Burlington		\$6,342		\$162		\$2,608	\$270	\$500		\$150			\$2,652	
	Snohomish	Snohomish Co		\$5,433		\$2,171		, ,		\$954		·			\$2,308	
	Thurston	Tumwater		\$4,798		\$1,083				\$564		\$203			\$2,949	
. , , ,	1			ψ.,,,ου	Ψ .,, ι ο ο	Ψ.,000		J		ΨΟΟΤ	J	Ψ 2 00			Ψ=,010	

Single-Family (3-BR, 2,000 sf, on 10,000 sq. ft. lot at de	ensity of 4 UPA and value of \$200.000)
--	---

State County	Jurisdiction		Non-Util		Water	Sewer	Drain	Parks		Fire		GenGovt	Schools	Other
WI Ozaukee	Cedarburg	\$3,340	\$2,906			\$434		\$2,040	\$540		\$326			
WI St Croix	Hudson	\$8,566	\$4,979		\$1,880	\$1,707	\$3,908	\$822	\$249					
			•			•								
	National Average	\$5,626	\$3,782	\$1,692	\$2,284	\$2,097	\$1,390	\$1,169	\$304	\$299	\$164	\$346	\$2,637	\$1,059
	Sample Size	159	148	117	74	79	23	95	34	57	43	28	59	18
			-			-								
State Average Fee	es													
AR		\$2,146	\$1,101	\$1,039	\$840	\$1,279	n/a	\$659	n/a	\$504	n/a	n/a	n/a	n/a
AZ		\$5,389		\$1,440	\$2,199	\$2,106	\$594	\$1,237	\$287	\$288	\$209	\$329	n/a	\$289
CA			\$11,389	\$4,746	\$3,342	\$3,439	\$2,972	\$2,519	\$556	\$823	n/a	\$981	\$3,900	\$3,567
CO		\$8,253		\$1,988	\$5,739	\$1,894	\$1,338	\$2,688	\$582	\$510	\$238	\$386	\$1,286	\$527
DE		\$8,895	\$731	n/a	n/a	\$8,164	n/a	\$328	\$138	\$91	\$62	\$112	n/a	n/a
FL		\$5,090		\$2,021	\$1,346	\$2,149	n/a	\$788	\$172	\$210	\$123	\$216	\$1,832	\$268
GA		\$1,541	\$1,541	\$574	n/a	n/a	n/a	\$922	n/a	\$337	\$33	n/a	n/a	n/a
ID		\$3,215		\$508	\$1,616	\$2,260	n/a	\$726	n/a	n/a	\$88	n/a	n/a	n/a
KS		\$1,775	\$1,775	\$1,775	n/a	n/a	n/a	n/a	n/a	n/a	n/a	n/a	n/a	n/a
LA		\$864	n/a	n/a	n/a	\$864	n/a	n/a	n/a	n/a	n/a	n/a	n/a	n/a
MD		\$7,025		\$1,080	\$2,122	\$3,055	n/a	\$506	\$414	\$1,014	\$111	n/a	\$5,907	\$350
MO		\$711	\$711	\$711	n/a	n/a	n/a	n/a	n/a	n/a	n/a	n/a	n/a	n/a
MS		\$869	\$869	\$869	n/a	n/a	n/a	n/a	n/a	n/a	n/a	n/a	n/a	n/a
MT		\$6,107	\$1,755	\$1,592	\$1,919	\$2,433	n/a	n/a	n/a	\$163	n/a	n/a		n/a
NC		\$5,380	\$2,897	\$1,671	\$1,488	\$2,238	n/a	\$349	n/a	n/a	n/a	n/a	\$2,500	n/a
NE		\$2,500	\$1,375	\$1,225	\$750	\$375	n/a	\$150	n/a	n/a	n/a	n/a	n/a	n/a
NH		\$3,526	\$3,526	\$1,330	n/a	n/a	n/a	\$620	n/a	n/a	n/a	n/a	\$2,551	n/a
NM		\$3,860	\$2,034	\$1,599	\$1,563	\$1,400	\$2,657	\$658	n/a	\$405	n/a	n/a	n/a	\$125
NV		\$2,704	\$1,592	\$1,092	n/a	\$2,225	n/a	\$1,000	n/a	n/a	n/a	n/a	n/a	n/a
OR		\$8,935	\$5,334	\$2,129	\$4,012	\$1,997	\$478	\$3,409	n/a	n/a	n/a	n/a	n/a	n/a
SC		\$3,672	\$1,425	\$792	\$1,215	\$2,156	n/a	\$279	\$264	\$231	\$69	n/a	n/a	\$234
TN		\$3,059	\$1,624	\$914	\$886	\$1,985	n/a	\$392	n/a	\$231	\$282	n/a	n/a	\$920
TX		\$2,727	\$1,212	\$1,199	\$1,830	\$796	\$1,180	\$641	n/a	n/a	n/a	n/a		n/a
UT		\$2,158	\$1,763	\$467	\$1,186	n/a	\$603	\$1,185	n/a	\$33	\$27	n/a		n/a
VA		\$9,156	\$1,603	\$1,603	\$3,678	\$4,676	n/a	n/a	n/a	n/a	n/a	n/a		n/a
VT		\$6,063	\$6,063	\$303	n/a	n/a	n/a	\$981	\$724	\$348	\$68	n/a		n/a
WA		\$4,510		\$1,244	\$1,579	\$1,637	\$270	\$680	n/a	\$176	n/a	n/a	\$2,320	n/a
WI		\$5,953	\$3,942	n/a	\$1,880	\$1,071	\$3,908	\$1,431	\$395	n/a	\$326	n/a	n/a	n/a

Appendix A: Mul	llen Survey, 2003	Marile	i Eomily ((2 DD: 4 0	100 og ft i	12 LIDA.	\$100,000	volue, 7	2" motor	o (2 for ire	igotion) f	or 240 ur	it compl	ov)	
State County	Jurisdiction	Willit		Non-Util	Roads	Water	\$100,000 Sewer	Drain	Parks	Library	Fire			Schools	Other
AR Benton	Bentonville		\$1,995	\$373	Rodus	\$320		Diani	Tarks	Library	\$373	1 Olloc	<u> </u>	OCHOOIS	Other
AR Faulkner	Conway		\$1,218		\$771	ΨΟΖΟ	Ψ1,002		\$447		φονο				
AR Washington	Fayetteville		\$812	Ψ.,=.σ	*	\$219	\$593		V · · · ·						
7 it Washington	i ayonoviio	10000000	Ψ0.1			Ψ=10	φοσσ							<u> </u>	
AZ Gila	Payson		\$2,523			\$2,523									
AZ Gila	Sedona		\$3,460	\$2,804	\$534	+ ,	\$656	\$137	\$1,914			\$66	\$153		
AZ Maricopa	Avondale		\$3,692	\$2,829	\$604	\$503	\$359	·	\$669	\$223	\$413	\$158	\$495		\$267
AZ Maricopa	Buckeye		\$1,233	\$380	, , ,	\$311	\$542		,	,	\$380		•		
AZ Maricopa	Chandler		\$5,448	\$2,419	\$1,043	\$2,143	\$886		\$810	\$58	\$108	\$163	\$237		
AZ Maricopa	Fountain Hills		\$3,212	\$3,212	\$326	<u> </u>			\$2,388			\$32	\$466		
AZ Maricopa	Gilbert		\$5,380	\$2,034	\$100	\$1,624	\$1,722		\$873		\$334	\$395	\$332		
AZ Maricopa	Glendale		\$3,117	\$2,566	\$372	\$366	\$185		\$790	\$372	\$245	\$260	\$478		\$49
AZ Maricopa	Goodyear		\$7,008	\$2,919	\$512	\$2,955	\$1,134		\$990	\$191	\$358	\$269	\$327		\$272
AZ Maricopa	Mesa		\$2,542	\$1,146		\$644	\$752		\$494	\$268	\$103	\$160			\$121
AZ Maricopa	Peoria		\$7,040	\$4,454	\$2,791	\$590	\$1,996		\$859	\$186	\$174	\$118	\$326		
AZ Maricopa	Phoenix		\$6,646	\$3,266	\$2,403	\$2,095	\$1,285		\$559	\$122	\$99	\$40	\$36		\$7
AZ Mariciopa	Scottsdale		\$4,387	\$302		\$1,909	\$2,176	\$302							
AZ Maricopa	Suprise		\$2,529	\$1,888	\$369	\$399	\$242		\$956			\$314	\$249		
AZ Maricopa	Tempe		\$2,854			\$1,266	\$1,588								
AZ Mohave	Bullhead City		\$224			\$224									
AZ Navajo	Show Low		\$2,487	\$678		\$140	\$1,669		\$343	\$111		\$224			
AZ Pima	Pima County		\$2,500	\$2,500	\$2,500										
AZ Pima	Marana		\$1,826	\$1,826	\$1,826										
AZ Pima	Oro Valley		\$2,614	\$1,596	\$1,596	\$1,018									
AZ Pima	Tucson		\$330			\$330									
AZ Pinal	Apache Junction		\$2,190	\$2,031	\$1,029	\$107	\$52		\$542	\$252		\$128	\$80		
AZ Pinal	Casa Grande		\$1,194	\$1,045	\$65		\$149		\$360	\$145	\$230	\$164	\$81		
AZ Pinal	Florence		\$1,970			\$1,230	\$740								
AZ Pinal	Queen Creek		\$4,857	\$4,562			\$295		\$3,182	\$607		\$182	\$591		
AZ Yavapai	Chino Valley		\$2,663	\$2,663	\$1,347				\$455	\$122	\$358	\$252	\$129		
AZ Yavapai	Prescott		\$2,364	\$2,364	\$469				\$1,116	\$253	\$167	\$84	\$275		
	Ta .		* • • • • • •	**	00.100	^	*		00.100		^		A.		
CA Yolo	Davis		\$10,366		\$3,192	\$1,220	\$957	\$105	\$2,489		\$568		\$1,407	# 0.000	\$428
CA El Dorado	El Dorado Co		\$25,092		\$7,810	\$4,960	\$4,356	0.1.0	\$3,670		\$250			\$3,382	\$664
CA Los Angeles	Lancaster		\$5,485	\$5,485	\$1,614	A040	A 0.075	\$1,256	\$2,096				\$119	\$400	Φ= 10
CA Sacramento	Sacramento		\$8,511	\$4,920	\$634	\$216	\$3,375	\$2,500	\$1,037						\$749
CA San Diego	San Diego		\$8,294			00.070								0000	\$8,294
CA San Francisco	San Francisco		\$3,536		#0.000	\$2,676	Φο οοο	# 0.000						\$860	
CA Santa Cruz	Santa Cruz Co		\$11,800	\$5,800	\$2,800	\$3,000	\$3,000	\$3,000							
CO Adama	Adama Ca		¢ດດລ	¢ስስስ	ტიიი		ı		ı	ı	ı			ļ Ī	
CO Adams	Adams Co		\$983	\$983	\$983										
CO Rouldor	Commerce City		\$726	\$726	\$726	¢ ፍ ດວດ	¢4 224	¢4 600	¢4 250	ტევი	\$400	\$4 E4	01	¢1 040	<u>ФО44</u>
CO Boulder	Boulder		\$14,257	\$6,013	\$1,083	\$6,920	\$1,324	\$1,620	\$1,356	\$236	\$126	\$151	\$157	\$1,040	\$244
CO Eagle	Eagle Co		\$1,413		\$1,109	¢2.460	¢2 000		¢2 600					\$304	
CO Eagle	Basalt		\$10,918 \$1,736		\$250 \$586	\$2,160	\$2,800		\$3,698		\$1.150			\$2,010	

CO Eagle

Eagle

\$1,150

\$1,736

\$1,736

\$586

			Multi-Family												
	County	Jurisdiction		Non-Util	Roads	Water		Drain	Parks	Library	Fire	Police	GenGovt		Other
	El Paso	Colorado Springs	\$4,264			\$2,151	\$479	\$535	\$591					\$508	
_	Jefferson	Jefferson Co	\$1,194		\$1,194										
CO	Larimer	Larimer Co	\$2,145		\$1,326				\$819						
	Larimer	Loveland	\$13,098		\$2,030	\$2,436		\$196	\$3,650	\$904	\$527	\$365			\$590
	Larimer	Ft. Collins	\$10,800		\$1,474	\$4,519	\$830	\$223	\$2,285	\$361	\$129	\$89	\$164	\$726	
	Pitken	Pitken Co	\$6,969	\$6,969	\$3,505				\$3,150					\$314	
CO	Weld	Weld Co	\$1,377	\$1,377	\$1,377										
CO	Weld	Windsor	\$5,653	\$4,644	\$1,381	\$669	\$341	\$1,033	\$2,230						
DE	New Castle	New Castle Co	\$5,792	\$529			\$5,263		\$225	\$95	\$89	\$43	\$77		
FL	Broward	Broward Co	\$1,966	\$1,966	varies				\$275					\$1,437	\$254
FL	Citrus	Citrus Co	\$1,789	\$1,789	\$742				\$360	\$100	\$129	\$112	\$181	\$165	
FL	Clay	Clay Co	\$920	\$920										\$920	
FL	Collier	Collier Co	\$9,637	\$5,931	\$3,429	\$1,803	\$1,903		\$1,095	\$214	\$150	\$118		\$827	\$98
FL	Dade	Miami/Dade Co	\$3,447	\$3,447	\$960				\$669		\$187	\$101		\$1,530	
FL	Hernando	Hernando Co	\$3,624	\$3,624	\$1,270				\$87	\$73	\$86	\$101	\$149	\$1,858	
FL	Hillsborough	Hillsborough Co	\$3,535		\$1,068	\$825	\$1,330		\$230		\$49			\$33	
	Hillsborough	Tampa	\$947	\$947	\$914									\$33	
	Indian River	Indian River Co	\$830		\$830										
	Lake	Lake Co	\$1,719		\$1,408						\$67			\$244	
	Lee	Lee Co	\$3,460		\$1,687				\$826		\$256			\$691	
FL	Lee	Cape Coral	\$4,960		\$1,097	\$641	\$1,163		\$1,115		\$253			\$691	
FL	Lee	Ft. Myers	\$5,364		\$1,687	\$1,734	\$1,685		ψ.,σ		\$258			Ψ00.	
	Manatee	Manatee Co	\$2,444		\$1,425	Ψί,τοι	ψί,σσο		\$267		\$18	\$64		\$670	
	Marion	Marion Co	\$896		\$781				Ψ=0.		\$115	ΨΟ.		Ψοισ	
	Martin	Martin Co	\$4,973		\$2,026				\$1,247	\$269	\$99	\$131	\$263	\$938	
	Orange	Orange Co.	\$3,655		\$1,439				Ψ1,217	ΨΖΟΟ	\$127	\$182		\$1,907	
	Orange	Ocoee	\$7,159		\$1,293	\$805	\$2,387		\$500		\$182	\$86		\$1,907	
	Orange	Orlando	\$4,977	\$2,714	\$807	ΨΟΟΟ	\$2,263		ψοσο		Ψ102	ΨΟΟ		\$1,907	
	Orange	Winter Garden	\$6,205		\$1,512	\$1,091	\$1,695							\$1,907	
	Osceola	Osceola Co	\$3,550		\$2,547	Ψ1,031	ψ1,033							\$1,003	
	Palm Beach	Palm Beach Co	\$4,473		\$2,523				\$988	\$148	\$119	\$15	\$122	\$558	-
	Palm Beach	Palm Beach Gardens	\$5,961	\$5,961	\$3,235				\$1,714	\$148	\$137	\$47		\$558	
	Pasco	Pasco Co	\$3,207	\$3,207	\$1,761				\$627	\$97	ψισι	Ψ+1	ΨΙΖΖ	\$722	
	Pinellas	Pinellas Co	\$1,337	\$1,161	\$1,761	\$176			ΨυΖΙ	ιεψ				ΨΙΖΖ	
	Polk	Polk Co	\$1,641	\$1,641	\$655	ψι/Ο					\$25	\$129		\$832	-
	Polk Polk	Lakeland	\$4,044			\$910	\$825		\$303		\$88			\$832	
	St Johns	St. Johns Co		\$1,809	\$756	φσιυ	φυΖΟ		\$375		\$73	\$34			
	St Lucie	St. Lucie Co	\$2,846		\$1,328				\$375 \$359	\$144	\$133	Ф 34	\$149 \$274		
		Sarasota Co	\$2,040		\$1,679					\$1 44 \$161	क्राउउ		⊅∠/4	φυυδ	
	Sarasota								\$342	φισι	¢110	\$65		}	
	Sarasota Sominolo	North Port Seminole Co	\$1,096 \$1,574		\$683				\$229	\$54	\$119 \$172	900		\$620	
	Seminole Valueia		\$1,574		\$709				¢ E07	Ф О4	\$172			\$639	
	Volusia	Volusia Co	\$3,068	\$3,068	\$1,174		I I		\$507		\$248			\$1,139	

Canton

GA Cherokee

\$527

\$527

\$527

Multi-Family (2 BR: 1.000 sq. ft.: 12 UPA: \$100.000 value: 7-2" meters (2 for irrigation) for 240-unit complex)

			Mul	ti-Family ((2 BR; 1,0					·2" meters	s (2 for iri	igation) f				
State	County	Jurisdiction			Non-Util		Water	Sewer	Drain		Library	Fire	Police	GenGovt	Schools	Other
GA	Cobb	Roswell		\$1,793	\$1,793	\$110				\$1,303		\$380				
GA	Fulton	Atlanta		\$857	\$857	\$470				\$285		\$79	\$23			
		•														
ID	Ada	Boise		\$1,050	\$1,050	\$414				\$636						
	Kootenai	Post Falls		\$1,608	\$1,025	\$287	\$253	\$330		\$650			\$88			
	rtooteriai	1 0001 0110		ψ1,000	Ψ1,020	ΨΖΟΊ	ΨΖΟΟ	ψοσο		ψοσο			ΨΟΟ		l l	
KC	Johnson	Lenexa		\$653	\$653	\$653									I I	
	Johnson	Overland Park		\$635	\$635	\$635										
NO	JUHISUH	Overland Fark		\$033	φυσσ	ФООО										
Ι.Δ	C Datas Davisa	Datan Davina		6464	1			# 404	1	1	ı	ı		ı	1	
LA	E Baton Rouge	Baton Rouge		\$464				\$464								
		I			40.000	***	1		1		Ī	Ī		1		
	Ann Arundel	Ann Arundel Co		\$2,206	\$2,206	\$606							\$64		\$1,536	
	Calvert	Calvert Co		\$1,000	\$1,000										\$1,000	
	Carroll	Carroll Co		\$1,925	\$1,925					\$382					\$1,543	
	Charles	Charles Co		\$7,000	\$7,000										\$7,000	
MD	Dorchester	Cambridge		\$0	\$0											
MD	Frederick	Frederick Co		\$6,224	\$1,589	\$30	\$1,935	\$2,700			\$274				\$1,285	
MD	Howard	Howard Co		\$800	\$800	\$800										
	Montgomery	Montgomery Co		\$3,566	\$1,530	\$1,530	\$896	\$1,140								•
		Prince George's Co			\$12,000	+ /	\$896	\$1,140							\$12,000	
	Queen Anne's	Queen Anne's Co		\$3,397	\$3,397		7000	4 1,1 10				\$828			\$2,569	-
	St. Mary's	St. Mary's Co		\$4,500	\$4,500	\$450				\$675		ΨΟΣΟ			\$3,375	
IVID	Ot. Mary 3	Ot. Mary 3 OO		ψ+,500	Ψ+,000	Ψπου				ψοίο					ψο,στο	
MO	Clay/Jackson	Kansas City		\$435	\$435	\$435									I I	
IVIC	Olay/Jack3011	rtansas Oity		Ψτυυ	Ψ-υυ	Ψτοσ									<u> </u>	
MC	Madison	Madison		\$0	\$0	Ī										
IVIO	Madison	IVIAUISOIT		φυ	φυ											
L AT	0-11-4:-	In		¢4 570	Φ4.4 5 4	Φ4 0 7 0	ФО БО	#400				Ф 7.г			1	
IVI I	Gallatin	Bozeman		\$1,572	\$1,154	\$1,079	\$256	\$162				\$75				
		I.a.			AI	A		40	1	1		ı		ı		
	Wake	Cary		\$5,640	\$1,556	\$1,556	\$1,551	\$2,533								
	Durham	Durham		\$1,866	\$1,866	\$495				\$216					\$1,155	
NC	Orange	Orange Co.		\$3,335	\$1,420		\$702	\$1,213							\$1,420	
											-	-		•	,	
NE	Lancaster	Lincoln		\$1,010	\$835	\$746	\$117	\$58		\$89						
	Merrimack	Concord		\$1,931	\$1,931	\$931				\$400					\$600	
NH	Rockingham	Fremont		\$2,438	\$2,438										\$2,438	
	-			•	•	•		•		•	-	-			•	
NM	Bernalillo	Bernalillo Co		\$3,613	\$3,613	\$1,902			\$886	\$481		\$165				\$179
	Dona Ana	Las Cruces		\$1,713	\$175	. ,	\$788	\$750		\$175						
	Lincoln	Ruidoso		\$827			\$533	\$293						Ì		-
	Sandoval	Rio Rancho		\$2,380	\$1,736	\$1,034	\$287	\$357		\$581		\$103				\$18
	Santa Fe	Santa Fe		\$1,494	\$598	\$148	\$335	\$561		\$450		ψ.00		-		Ψισ
	Santa Fe	Santa Fe County		\$275	\$275	Ψιτυ	ψυσυ	ΨΟΟΙ		Ψ-30		\$275				
	Valencia	Los Lunas		\$1,137	\$745		\$206	\$186		\$745		ψ∠ιΌ				
IAIAI	valenda	LUS LUHAS		φι,ιο/	φ/43	l	φΖυδ	φιού		φ <i>1</i> 40				<u> </u>		

Multi-Family (2 BR; 1,000 sq. ft.; 12 UPA; \$100,000 value; 7-2" meters (2 for irrigation) for 240-unit complex)

			IVIUI	ti-Family (
	County	Jurisdiction			Non-Util		Water		Drain		Library	Fire	Police	GenGovt	Schools	Other
NV	Washoe	Reno		\$4,366	\$2,141	\$1,141		\$2,225		\$1,000						
NV	Clark	Las Vegas		\$500	\$500	\$500										
OR	Clackamas	West Linn		\$11,377	\$8,377	\$2,495	\$1,026	\$1,975	\$220	\$5,662						
		Eugene		\$2,436	\$2,083	\$753		\$353	\$348	\$982						-
	Marion	Salem		\$5,998	\$2,968	\$1,027	\$1,815	\$1,216	\$240	\$1,701						
	Washington	Washington Co		\$3,408	\$1,108	\$824	+ ,	\$2,300	\$284	Ŧ , -						
	Washington	Hillsboro		\$6,053	\$3,753	\$1,458		\$2,300	\$250	\$2,045						-
UIT	vvaorii igion	1 11102010		ψ0,000	φο,του	ψ1,100		Ψ2,000	ΨΞΟΟ	ΨΣ,010					1	
SC	Beaufort	Beaufort Co		\$915	\$915	\$232				\$263	\$420					
	Beaufort	Hilton Head		\$1,110	\$1,008	\$686	\$43	\$59		\$215	\$107					-
	Berkeley	Mt. Pleasant		\$1,792	\$1,382	\$664	\$195	\$215		\$358	ψισι	\$231	\$69			\$60
30	Derkeley	IVII. Fleasani		ψ1,13Z	φ1,302	φ00 4	φ195	φ213		φυυσ		φΖΟΙ	φυσ			φου
TNI	Maury	Franklin		\$3,814	\$1,190	\$730	\$948	\$1,676							I I	\$460
	Rutherford	LaVergne		\$3,251	\$789	\$543	\$587	\$1,875		\$246						\$ 4 60
		<u> </u>					φ367	Φ1,075								
	Rutherford	Smyrna		\$1,220	\$1,220	\$672				\$345		\$203	0.17.1			
IN	Sumner	White House		\$792	\$792	\$258				\$245		\$115	\$174			
	1_														1	
	Brazos	College Station		\$452	\$452					\$452						
TX	Collin	McKinney		\$758	\$594	\$594	\$87	\$77								
	Denton	Denton		\$976			\$736	\$240								
	Tarrant	Arlington		\$1,555	\$1,396	\$670	\$107	\$52		\$726						
TX	Tarrant	Colleyville		\$1,676	\$1,230	\$1,230	\$420	\$26								
TX	Tarrant	Ft. Worth		\$826			\$372	\$454								
TX	Tarrant	Watauga		\$554	\$554				\$554							
TX	Williamson	Georgetown		\$922			\$714	\$208								
						•										
UT	Salt Lake	Sandy City		\$868	\$768		\$100		\$301	\$467						
UT	Salt Lake	West Valley City		\$797	\$797	\$292			\$101	\$367		\$20	\$17			
UT	Tooele	Tooele		\$0	\$0				·	·			•			
VA	Louden	Leesburg		\$7,703			\$3,008	\$4,695								
	Stafford	Stafford Co		\$1,395	\$1,395	\$1,395	+-,	¥ 1,000								-
	5 ta5. ta	0.00.0		V 1,000	ψ.,σσσ	ψ.,σσσ									ı	
VT	Chittenden	Burlington		\$2,060	\$2,060	\$153				\$582	\$362	\$174	\$34		\$755	1
	Chittendon	Williston		\$3,225	\$3,225	\$300				\$637	ΨΟΟΣ	Ψ171	ΨΟΊ		\$2,287	
V 1	Officeraon	vviiii3tori		ψ0,220	ψ0,220	ψοσο				ψοση					ΨΖ,ΖΟ1	
\Λ/Λ	King	King Co		\$2,215	\$2,215	\$950									\$1,265	
	King	Bothell		\$2,215	\$2,213	\$1,271	\$327	\$99		\$762					ψ1,203	
	King	Kirkland		\$2,459	\$2,033	\$586	\$234	\$99 \$114		\$430						
						\$360	⊅∠ 34	Ф 114		\$430					\$641	
	Kitsap	Kitsap Co		\$1,374	\$1,374	 \$360										
	Pierce	Pierce Co		\$1,029	\$1,029	000		Φο ος ο	000=	\$147		0051			\$882	
	Skagit	Burlington		\$5,793	\$3,707	\$99		\$2,086	\$225	\$500		\$254			\$2,629	
	Snohomish	Snohomish Co		\$4,244	\$4,244	\$1,504				\$713		* · · ·			\$2,027	
WA	Thurston	Tumwater		\$3,050	\$3,050	\$703				\$372		\$101			\$1,874	

Appendix A:	Mullen Survey, 2003														
		Mult	ti-Family	(2 BR; 1,0	00 sq. ft.;	; 12 UPA;	\$100,000	value; 7-	2" meter	s (2 for irr	igation) f	or 240-ur	it compl	ex)	
State County	Jurisdiction		Total	Non-Util	Roads	Water	Sewer	Drain	Parks	Library	Fire	Police	GenGovt	Schools	Other
WI Ozaukee	Cedarburg		\$2,031	\$1,777			\$255		\$1,297	\$317		\$163			
WI St Croix	Hudson		\$0	\$0											
	National Average		\$3,335	\$2,453	\$1,144	\$1,149		\$682	\$941	\$231	\$215	\$132	\$291	\$1,479	\$750
	Sample Size		159	147	115	69	74	21	91	32	57	43	28	56	17
State Average Fe AR	ees		\$1.342	\$796	\$771	\$270	\$948	n/a	\$447	n/a	\$373	n/a	n/a	n/a	n/a
AZ			\$3,196		\$1,052	\$1,073		\$220	\$1,018	\$224	\$247	\$177	\$284		\$143
CA			\$10,441	\$7,046	\$3,210	\$2,414	\$2,922	\$1,715	\$2,323	n/a	\$409	n/a	\$763		\$2,534
CO			\$5,395		\$1,310			\$721	\$2,222	\$500	\$483	\$202	\$340		\$417
DE			\$5,792	\$529	φ1,510 n/a	ψ3, 1 4 2 n/a		n/a	\$225	\$95	\$89	\$43	\$77	n/a	n/a
FL			\$3,312		\$1,402	\$998		n/a	\$606	\$141	\$134	\$99	\$180		\$176
GA			\$1,059		\$290	n/a		n/a	\$705	n/a	\$230	\$23	n/a	 	n/a
ID			\$1.329	\$1,038	\$351	\$253		n/a	\$643	n/a	n/a	\$88	n/a		n/a
KS			\$644	\$644	\$644	n/a		n/a	n/a	n/a	n/a	n/a	n/a		n/a
LA			\$464		n/a	n/a		n/a	n/a	n/a	n/a	n/a	n/a		n/a
MD			\$4,059	\$3,268	\$683	\$1,242	\$1,660	n/a	\$529	\$274	\$828	\$64	n/a	\$3,789	n/a
MO			\$435		\$435	n/a		n/a	n/a	n/a	n/a	n/a	n/a		n/a
MS			n/a	n/a	n/a	n/a	n/a	n/a	n/a	n/a	n/a	n/a	n/a	n/a	n/a
MT			\$1,572	\$1,154	\$1,079	\$256	\$162	n/a	n/a	n/a	\$75	n/a	n/a	n/a	n/a
NC			\$3,614	\$1,614	\$1,025	\$1,127	\$1,873	n/a	\$216	n/a	n/a	n/a	n/a	\$1,288	n/a
NE			\$1,010	\$835	\$746	\$117	\$58	n/a	\$89	n/a	n/a	n/a	n/a	n/a	n/a
NH			\$2,185	\$2,185	\$931	n/a	n/a	n/a	\$400	n/a	n/a	n/a	n/a	\$1,519	n/a
NM			\$1,634	\$1,190	\$1,028	\$430	\$429	\$886	\$486	n/a	\$181	n/a	n/a	n/a	\$99
NV			\$2,433	\$1,321	\$821	n/a	\$2,225	n/a	\$1,000	n/a	n/a	n/a	n/a	n/a	n/a
OR			\$5,854	\$3,658	\$1,311	\$1,420	\$1,629	\$268	\$2,598	n/a	n/a	n/a	n/a	n/a	n/a
SC			\$1,272	\$1,102	\$527	\$119	\$137	n/a	\$279	\$264	\$231	\$69	n/a	n/a	\$60
			**	4000	^		A	-	A = -		A	A			A

\$768

\$406

\$100

n/a

n/a

\$3,008

\$281

\$1,776

\$4,695

\$176

n/a

n/a

\$766

\$255

\$279

\$589

\$417

n/a

\$610

\$471

\$1,297

n/a

\$554

\$201

n/a

n/a

n/a

\$225

\$159

n/a

\$20

n/a

\$174

\$178

n/a

n/a

n/a

n/a

n/a

n/a

\$362

\$317

\$174

n/a

\$17

n/a

\$34

n/a

\$163

n/a

n/a

n/a

n/a

n/a

n/a

n/a

\$2,269

\$965

\$555

\$4,549

\$2,642

\$2,691

\$1,016

\$998

\$845

\$522

\$1,395

\$2,642

\$2,334

\$888

\$551

\$831

\$292

\$227

\$782

n/a

\$1,395

TN

TX

UT

VA

VT

WA

WI

\$460

n/a

\$1,521

\$1,553

Retail (per 1,000 sq. ft. based on 100,000 sq. ft. shopping center; 0.15 FAR; 3" meter)

State County	Jurisdiction		Non-Util			Sewer			Library		Police	GenGovt	Schools	Other
AR Benton	Bentonville	\$950			\$219					\$455				0 0.101
AR Faulkner	Conway		\$1,915			ΨΣισ				Ψίου				
AR Washington	Fayetteville	\$183		ψ.,σ.σ	\$49	\$134								
7 t 1 . t a a g . a	i. ayonoviiio	V.00			ψ.σ	ψ.σ.		<u> </u>						
AZ Gila	Payson	\$505			\$505									
AZ Gila	Sedona	\$3,533		\$2,349	ψοσο	\$720	\$112	\$112			\$208	\$32		
AZ Maricopa	Avondale	\$6,056			\$358		Ť	Ť		\$343	\$380			\$1,700
AZ Maricopa	Buckeye	\$923			\$213					\$190	*	*		+ ,
AZ Maricopa	Chandler	\$4,991			\$592	\$192				\$30	\$50	\$70		
AZ Maricopa	Fountain Hills	\$510				·					\$20			
AZ Maricopa	Gilbert	\$1,676				\$270				\$180	\$210	\$180		
AZ Maricopa	Glendale	\$3,447		\$1,907	\$261	\$184				\$178	\$390	\$469		\$58
AZ Maricopa	Goodyear	\$3,561			\$368					\$178	\$1,036	\$239		\$199
AZ Maricopa	Mesa	\$1,397			\$145					\$423	\$660			
AZ Maricopa	Peoria		\$15,767							\$197	\$861	\$370		
AZ Maricopa	Phoenix		\$9,120		\$4,261	\$2,038		\$206	\$49	\$86	\$62	\$80		
AZ Mariciopa	Scottsdale	\$1,461			\$489	\$417	\$555							
AZ Maricopa	Suprise	\$1,853	\$1,422	\$394	\$197	\$234				\$762		\$266		
AZ Maricopa	Tempe	\$494			\$222	\$273								
AZ Mohave	Bullhead City	\$43			\$43									
AZ Navajo	Show Low	\$418			\$97	\$322								
AZ Pima	Pima County	\$1,265	\$1,265	\$1,265										
AZ Pima	Marana													
AZ Pima	Oro Valley	\$698			\$698									
AZ Pima	Tucson	\$227			\$227									
AZ Pinal	Apache Junction	\$4,854	\$4,387	\$3,859	\$147	\$320					\$325	\$203		
AZ Pinal	Casa Grande	\$1,035	\$812	\$309		\$223				\$144	\$282	\$77		
AZ Pinal	Florence	\$455			\$252	\$203								
AZ Pinal	Queen Creek	\$730	\$444			\$286					\$51	\$393		
AZ Yavapai	Chino Valley	\$1,180	\$1,180	\$800						\$180	\$130	\$70		
AZ Yavapai	Prescott													
CA Yolo	Davis	\$7,309		\$6,536	varies	varies	\$72	\$237		\$132		\$291		\$41
CA El Dorado	El Dorado Co		\$8,165		varies	varies				<u> </u>				
CA Los Angeles	Lancaster		\$1,793				\$500					\$43		
CA Sacramento	Sacramento		\$7,845		\$169	\$720	\$4,591	\$620						\$2,043
CA San Diego	San Diego		\$9,763											\$9,763
CA San Francisco	San Francisco		\$11,580										\$240	\$11,340
CA Santa Cruz	Santa Cruz Co	\$28,780	\$28,780	\$27,280	varies	varies	\$1,500							
CO Adams	Adams Co	\$4,264		\$4,264										
CO Adams	Commerce City	\$3,229		\$3,229										
CO Boulder	Boulder	\$5,879		\$1,575	\$1,384	\$265	\$1,620			\$164	\$164	\$195		\$512
CO Eagle	Eagle Co	\$4,923		\$4,923										
CO Eagle	Basalt	\$4,157		\$250	\$690	\$1,208		\$1,509						\$500
CO Eagle	Eagle	\$1,497	\$1,497	\$922						\$575				

			. tota.						opping ce							
	County	Jurisdiction			Non-Util		Water	Sewer	Drain	Parks	Library	Fire	Police G	enGovt Scl	nools	Othe
	El Paso	Colorado Springs		\$1,417			\$176	\$259	\$982							
	Jefferson	Jefferson Co		\$3,120												
	Larimer	Larimer Co		\$5,870												
	Larimer	Loveland		\$13,440			\$3,886		\$589			\$350	\$230	\$460		
CO	Larimer	Ft. Collins		\$10,608	\$8,245	\$7,064	\$1,967	\$396	\$655			\$188	\$129	\$209		
CO	Pitken	Pitken Co		\$11,683	\$11,683	\$11,683										
CO	Weld	Weld Co		\$3,059	\$3,059	\$3,059										
CO	Weld	Windsor		\$8,074	\$6,882	\$4,984	\$832	\$360	\$1,898						1	
		•									•		•	•		
DE	New Castle	New Castle Co		\$1,779	\$473			\$1,306				\$345	\$33	\$95		
				+ - ,	¥ •	<u>. </u>		+ · , · · · ·				****	+	7.5		
FL	Broward	Broward Co		\$1,042	\$1,042	varies										\$1,04
	Citrus	Citrus Co		\$3,132	\$3,132	\$1,572			+			\$524	\$414	\$622		Ψ1,0π
	Clay	Clay Co		ψυ, 102	ψυ, ι υΖ	ψ1,012			+			ΨυΖΗ	דודע	ΨυΖΖ		
	Collier	Collier Co		\$9,881	\$8,997	\$7,403	\$430	\$454	+		-	\$300	\$1,092			\$20
	Dade	Miami/Dade Co					04 30	Φ434				\$291	\$1,092			\$20
				\$1,429	\$1,429									# 000		
	Hernando	Hernando Co		\$3,395			Φ00.4	0004	-			\$173	\$190	\$280		
	Hillsborough	Hillsborough Co		\$3,942	\$3,374	\$3,352	\$264	\$304				\$22				
	Hillsborough	Tampa		\$3,990	\$3,990											
	Indian River	Indian River Co		\$2,170	\$2,170											
	Lake	Lake Co		\$2,232	\$2,232							\$55				
	Lee	Lee Co		\$4,401	\$4,401	\$3,869						\$532				
FL	Lee	Cape Coral		\$2,145	\$1,756	\$1,627	\$138	\$251				\$129				
FL	Lee	Ft. Myers		\$5,079	\$4,404	\$3,869	\$347	\$328				\$535				
FL	Manatee	Manatee Co		\$7,219	\$7,219	\$6,929							\$290			
FL	Marion	Marion Co		\$1,890	\$1,890	\$1,627						\$263				
	Martin	Martin Co		\$3,467	\$3,467	\$3,227						\$240				
	Orange	Orange Co.		\$5,493								\$178	\$243			
	Orange	Ocoee		\$5,182			\$483	\$1,433				\$284	\$97		1	
	Orange	Orlando		\$3,231	\$3,231	\$3,231	*	V 1, 100					***		1	
	Orange	Winter Garden		\$7,729	\$7,060		\$262	\$407								
	Osceola	Osceola Co		\$10,140		\$10,140	ΨΕΘΕ	ψισι								
	Palm Beach	Palm Beach Co		\$5,306							-	\$190	\$226	\$214		
	Palm Beach	Palm Beach Gardens		\$6,750								\$420	\$211	\$214		
	Pasco	Pasco Co		\$2,130								ψ⁴∠∪	ΨΖΙΙ	Ψ214		
		Pinellas Co			\$2,130		\$106									
	Pinellas			\$3,071			φιυσ									
	Polk	Polk Co		\$841	\$841	\$841	400	0440				Φ0.4	0004			
	Polk	Lakeland		\$3,307			\$96	\$110				\$94	· ·	0.155		
	St Johns	St. Johns Co		\$1,951		\$1,206						\$194	\$149	\$402		
	St Lucie	St. Lucie Co		\$3,559	\$3,559	\$2,989						\$125		\$445		
	Sarasota	Sarasota Co														
	Sarasota	North Port		\$1,582	. ,							\$275	\$95			
FL	Seminole	Seminole Co		\$2,901	\$2,901	\$2,741						\$160				
	Volusia	Volusia Co		\$1,879	\$1,879	\$1,750						\$129				

Canton

GA Cherokee

\$173

\$173

\$173

Retail (per 1,000 sq. ft. based on 100,000 sq. ft. shopping center; 0.15 FAR; 3" meter)

State	County	Jurisdiction	Itoto		Non-Util	Poads		Sewer			Library	Fire	Police	GenGovt	Schoole	Other
	Cobb	Roswell		\$751	\$751	\$426	Water	Ocwei	Diam	I aiks	Library	\$326	1 Once	Deliouvi	OCHOOIS	Other
	Fulton	Atlanta		\$1,983	\$1,983	\$1,189			-	\$584		\$163	\$47			
GA	Fullon	Allania		Φ1,903	क्।,७०७	का,१०५				φ30 4		φ103	\$47			
ID	Ada	Boise		\$1,260	\$1,260	\$1,260										
	Kootenai	Post Falls		\$1,659		\$874	\$161	\$362					\$262			
	rtootoriai	1 0001 0110		ψ.,σσσ	ψ1,100	ΨΟΙΙ	Ψίσι	ΨΟΟΣ				- I	Ψ_0_		<u> </u>	
KS	Johnson	Lenexa		\$1,000	\$1,000	\$1,000										
	Johnson	Overland Park		\$1,167	\$1,167	\$1,167										
	COMICON	O TOTICATION TOTAL		Ψ.,.σ.	ψι,ιοι	Ψ1,101						- I			<u> </u>	
ΙA	E Baton Rouge	Baton Rouge		\$244				\$244								
	L Daton Roago	Daton Rougo		Ψ2-1-1				ΨΖΙΙ				ı			<u>I</u>	
MD	Ann Arundel	Ann Arundel Co		\$2,687	\$2,687	\$2,284							\$403			
	Calvert	Calvert Co		\$110	\$110	* , -										\$110
	Carroll	Carroll Co		****	*											****
	Charles	Charles Co														
	Dorchester	Cambridge														
	Frederick	Frederick Co		\$2,975	\$750	\$750	\$929	\$1,296								
	Howard	Howard Co		\$800	\$800	\$800	ΨΟΖΟ	Ψ1,200								
		Montgomery Co		\$4,740	\$3,928	\$3,928	\$352	\$460								
		Prince George's Co		\$812	ψ0,320	ψ0,020	\$352	\$460								
		Queen Anne's Co		\$480	\$480		ψΟΟΖ	ψ 4 00				\$480				
		St. Mary's Co		\$400	φ 4 00				-			φ 4 60				
IVID	St. Mary S	St. Mary S CO						<u> </u>				<u> </u>				
MO	Clay/Jackson	Kansas City		\$1,458	\$1,458	\$1,458										
IVIO	Olay/oackson	rtarioas Oity		Ψ1,400	Ψ1, 1 00	ψ1,400	<u> </u>	L		L		<u> </u>				
MS	Madison	Madison		\$2,949	\$2,949	\$2,949										
IVIO	Madison	Iviauisori		Ψ Z ,343	Ψ Z ,3 4 3	Ψ <u>Z</u> ,3 4 3										
МТ	Gallatin	Bozeman		\$5,587	\$4,891	\$4,412	\$307	\$389		1		\$479				
IVII	Gallatiii	Dozeman		ψ3,301	ψ 4 ,031	ψ4,412	ψΟΟΙ	ψουσ				ψ 4 13				
NC	Wake	Cary		\$3,893	\$2,905	\$2,905	\$385	\$603		1		I				
	Durham	Durham		\$2,873	\$2,873	\$2,873	ψυσυ	ψυυυ								
	Orange	Orange Co.		\$685	Ψ2,013	Ψ2,013	\$305	\$380								
INC	Orange	Orange Co.		φυσσ			ψουο	ψοσο								
NE	Lancaster	Lincoln		\$1,742	\$1,622	\$1,622	\$80	\$40								
INL	Lancaster	LITICOITI		Ψ1,172	Ψ1,022	Ψ1,022	ΨΟΟ	ΨΤΟ								
NH	Merrimack	Concord		\$2,890	\$2,890	\$2,890	I	1	1	1	1	I				
	Rockingham	Fremont		Ψ2,030	ΨΖ,030	Ψ2,030										
INII	Nockingham	Fremont														
NM	Bernalillo	Bernalillo Co		\$5,310	\$5,310	\$2,792	I		\$1,626			\$892				
	Dona Ana	Las Cruces		\$364	ψο,ο το	ΨΖ,1 ΟΖ	\$196	\$168	ψ1,020	1		ΨΟΟΖ				
	Lincoln	Ruidoso		\$658		+	\$376	\$283	+	1						
	Sandoval	Rio Rancho		\$3,387	\$2,848	\$2,177	\$197	\$342				\$634				\$37
	Santa Fe	Santa Fe		\$2,584	\$2,130		\$314	\$140	+	+		ΨΟΟ-Τ				ΨΟ1
	Santa Fe	Santa Fe County		\$460	\$460	Ψ2,100	ΨΟΙΞ	ΨΙΨΟ	+	+		\$460				
	Valencia	Los Lunas		\$256	Ψτυυ		\$123	\$133				Ψτυυ				
I VIVI	v alci lola	LOG LUTIUG		ΨΖΟΟ	<u> </u>		ΨΙΖΟ	ψ100				J				

Retail (per 1,000 sq. ft. based on 100,000 sq. ft. shopping center; 0.15 FAR; 3" meter)

State	County	Jurisdiction	1101			Roads				Parks	Library		Police	GenGovt	Schools	Other
	Washoe	Reno	100000000	\$3,089		\$3,067	Water	\$22	Diani	i aiks	Library	1110	1 Once	SellOovi	ochools	Other
	Clark	Las Vegas		\$500		\$5,007		ΨΖΖ							 	
INV	Clark	Las vegas		\$300	φουυ	φουσ										
OR	Clackamas	West Linn		\$12,408	\$10,646	\$10 207	\$690	\$1,071	\$439		Ī					
	Lane	Eugene		\$5.068	\$4,725	\$4,377	φοσσ	\$343	\$348						 	
	Marion	Salem		\$5,752	\$4,798		\$571	\$383	\$240							
	Washington	Washington Co		\$2,784		\$2,265	ΨΟΙΙ	\$81	\$438							
	Washington	Hillsboro		\$5,887	\$5,519	\$3,997		\$368	\$379	\$1,143					 	
OK	vvasiliigtori	ווווסטטוט		ψ 3 ,001	φ5,519	φ3,991		φουσ	φ319	φ1,1 4 3					<u> </u>	
SC	Beaufort	Beaufort Co		\$1,502	\$1,502	\$1,502										
	Beaufort	Hilton Head		\$5,209	\$4,519	\$4,519	\$236	\$454							 	
	Berkeley	Mt. Pleasant		\$3,669	\$3,280	\$2,840	\$153	\$236				\$190	\$120		 	\$130
_ 00	Berkeley	IVII. I ICASAIII		ψ5,005	ψ0,200	Ψ2,040	ψ100	ΨΖΟΟ				ψ100	Ψ120		11	ψ100
TN	Maury	Franklin		\$4,933	\$3,621	\$2,851	\$474	\$838							1	\$770
	Rutherford	LaVergne		\$2,749		\$2,355	\$94	\$300								Ψσ
	Rutherford	Smyrna		\$1,909		\$1,279	Ψ.	ψοσο				\$630				
	Sumner	White House		\$2,888	\$2,888	\$1,550						\$532	\$806			
	Carrinor	VVIIILO I IOUGO	-	Ψ2,000	Ψ2,000	Ψ1,000						ΨΟΟΣ	φοσσ		1	
TX	Brazos	College Station													1	
	Collin	McKinney		\$4,253	\$4,101	\$2,513	\$68	\$84				\$316		\$1,272		
	Denton	Denton		\$1,033	Ψ1,101	ΨΞ,010	\$710	\$323				φσισ		Ψ1,212		
	Tarrant	Arlington		\$1,590	\$1,393	\$1,393	\$108	\$89								
	Tarrant	Colleyville		\$1,055	\$697	\$697	\$329	\$29								
	Tarrant	Ft. Worth		\$82	ψυστ	ψυστ	\$37	\$45								-
	Tarrant	Watauga		\$1,605	\$1,605		ψΟ1	ΨΤΟ	\$1,605							
	Williamson	Georgetown		\$689	ψ1,000		\$490	\$199	ψ1,000							
	VVIIIIairi30ii	Georgetown		ΨΟΟΟ		<u> </u>	ψτου	ψ199	<u> </u>	<u> </u>					<u> </u>	
UT	Salt Lake	Sandy City		\$786	\$656		\$130		\$553	\$103						
	Salt Lake	West Valley City		\$1,606	\$1,606	\$1,284	ψ.σσ		\$185	ψ.σσ		\$75	\$62			
	Tooele	Tooele		V 1,000	ψ.,σσσ	ψ.,_σ.			ψ.σσ			ψ. σ	Ψ0=			
											<u> </u>				<u>. </u>	
VA	Louden	Leesburg					varies	varies								
	Stafford	Stafford Co		\$2,036	\$2,036	\$2,036										
		•	•			•	•	-	•		-	-				
VT	Chittenden	Burlington		\$1,334	\$1,334	\$576				\$328		\$155	\$275			
VT	Chittendon	Williston		\$1,041	\$1,041	\$1,041										
WA	King	King Co				varies										
WA	King	Bothell		\$3,619	\$3,300	\$3,300	\$224	\$95								
WA	King	Kirkland		\$2,075	\$1,520	\$1,520	\$281	\$274								
WA	Kitsap	Kitsap Co		\$2,120	\$2,120	\$2,120										
	Pierce	Pierce Co														
	Skagit	Burlington		\$1,970	\$1,450	\$598		\$520	\$225	\$400		\$227				
	Snohomish	Snohomish Co		\$8,269		\$8,269										
	Thurston	Tumwater		\$1,811								\$101				

Retail (per 1 000 sq. f	ft. based on 100.000 sq.	ft shonning center:	0 15 FΔR· 3" meter)
netali (bel 1.000 Su. I	i. Daseu oli Tuu.uuu su.	ii. Siiobbiiiu ceiilei.	U. IS FAR. S IIIELEIT

State	County	Jurisdiction			Non-Util	Roads	Water	Sewer	Drain	Parks	Library	Fire	Police	GenGovt	Schools	Other
WI	Ozaukee	Cedarburg		\$232	\$163			\$69					\$163			
WI	St Croix	Hudson														
		National Average		\$3,567	\$3,550	\$3,300	\$468	\$484	\$910	\$492	\$49	\$289	\$285	\$293	\$240	\$1,896
		Sample Size		144	127	110	64	68	21	11	1	55	38	27	1	15
		•									-					
State	Average Fee	s														
AR				\$1,016	\$1,185	\$1,915	\$134	\$205	n/a	n/a	n/a	\$455	n/a	n/a	n/a	n/a
ΑZ				\$3,182	\$3,124	\$3,037	\$514	\$753	\$334	\$159	\$49	\$241	\$333	\$226	n/a	\$652
CA					\$10,748	\$8,764	\$169	\$720	\$1,666	\$429	n/a	\$132	n/a	\$167	\$240	\$5,797
CO				\$5,801	\$4,985	\$4,528	\$1,489	\$497	\$1,149	\$1,509	n/a	\$319	\$174	\$288	n/a	\$506
DE				\$1,779		n/a	n/a	\$1,306	n/a	n/a	n/a	\$345	\$33	\$95	n/a	n/a
FL				\$3,886	\$3,711	\$3,434	\$266	\$470	n/a	n/a	n/a	\$243	\$290	\$363	n/a	\$622
GA				\$969	\$969	\$807	n/a	n/a	n/a	\$379	n/a	\$244	\$47	n/a	n/a	n/a
ID				\$1,460	\$1,198	\$1,067	\$161	\$362	n/a	n/a	n/a	n/a	\$262	n/a	n/a	n/a
KS				\$1,084	\$1,084	\$1,084	n/a	n/a	n/a	n/a	n/a	n/a	n/a	n/a	n/a	n/a
LA				\$244	n/a	n/a	n/a	\$244	n/a	n/a	n/a	n/a	n/a	n/a	n/a	n/a
MD				\$1,800	\$1,459	\$1,940	\$544	\$739	n/a	n/a	n/a	\$480	\$403	n/a	n/a	\$110
MO				\$1,458	\$1,458	\$1,458	n/a	n/a	n/a	n/a	n/a	n/a	n/a	n/a	n/a	n/a
MS				\$2,949	\$2,949	\$2,949	n/a	n/a	n/a	n/a	n/a	n/a	n/a	n/a	n/a	n/a
MT				\$5,587	\$4,891	\$4,412	\$307	\$389	n/a	n/a	n/a	\$479	n/a	n/a	n/a	n/a
NC				\$2,484	\$2,889	\$2,889	\$345	\$492	n/a	n/a	n/a	n/a	n/a	n/a	n/a	n/a
NE				\$1,742	\$1,622	\$1,622	\$80	\$40	n/a	n/a	n/a	n/a	n/a	n/a	n/a	n/a
NH				\$2,890	\$2,890	\$2,890	n/a	n/a	n/a	n/a	n/a	n/a	n/a	n/a	n/a	n/a
NM				\$1,860	\$2,687	\$2,366	\$241	\$213	\$1,626	n/a	n/a	\$662	n/a	n/a	n/a	\$37
NV				\$1,794	\$1,784	\$1,784	n/a	\$22	n/a	n/a	n/a	n/a	n/a	n/a	n/a	n/a
OR				\$6,380	\$5,678	\$5,081	\$631	\$449	\$369	\$1,143	n/a	n/a	n/a	n/a	n/a	n/a
SC				\$3,460	\$3,100	\$2,954	\$195	\$345	n/a	n/a	n/a	\$190	\$120	n/a	n/a	\$130
TN				\$3,120	\$2,693	\$2,009	\$284	\$569	n/a	n/a	n/a	\$581	\$806	n/a	n/a	\$770
TX				\$1,472	\$1,949	\$1,534	\$290	\$128	\$1,605	n/a	n/a	\$316	n/a	\$1,272	n/a	n/a
UT				\$1,196		\$1,284	\$130	n/a	\$369	\$103	n/a	\$75	\$62	n/a	n/a	n/a
VA				\$2,036	\$2,036	\$2,036	n/a	n/a	n/a	n/a	n/a	n/a	n/a	n/a	n/a	n/a
VT				\$1,188	\$1,188	\$809	n/a	n/a	n/a	\$328	n/a	\$155	\$275	n/a	n/a	n/a
WA				\$3,311	\$3,078	\$2,920	\$253	\$296	\$225	\$400	n/a	\$164	n/a	n/a		n/a
WI				\$232	\$163	n/a	n/a	\$69	n/a	n/a	n/a	n/a	\$163	n/a	n/a	n/a
			_				•					•			•	

State	County	Jurisdiction	<u> </u>	Total	Non-Util						Library			GenGovt	Schools	Other
	Benton	Bentonville		\$1,144			\$219	\$276	Diam	i aine	_noral y	\$649	1 01100			O LI IOI
	Faulkner	Conway			\$1,280		Ψ2.0	Ψ=				ΨΟΙΟ				
	Washington	Fayetteville		\$183		ψ.,=σσ	\$49	\$134								
	···aeg.e	1. ay 0.10 1 0		Ţ.00			Ψ.σ	Ψ.σ.	<u>I</u>		<u> </u>					
A7	Gila	Payson		\$757			\$757									
	Gila	Sedona		\$3,533	\$2,813	\$2,349	ψ. σ.	\$720	\$112	\$112			\$208	\$32		
	Maricopa	Avondale		\$4,383		\$831	\$358	\$358	*	*		\$460	\$126			\$1,700
	Maricopa	Buckeye		\$923		¥***	\$213	\$520				\$190	*	4000		V 1,1 00
	Maricopa	Chandler		\$3,265		\$2,331	\$592	\$192				\$30	\$50	\$70		
	Maricopa	Fountain Hills		\$510		\$190		,				,	\$20	\$300		
	Maricopa	Gilbert		\$1,346	\$780	\$210	\$296	\$270				\$180	\$210	\$180		
	Maricopa	Glendale		\$2,610		\$913	\$261	\$184				\$268	\$187	\$708		\$89
	Maricopa	Goodyear		\$2,905		\$803	\$368	\$170				\$277	\$607	\$371		\$309
	Maricopa	Mesa		\$874	\$560	·	\$145	\$169				\$219	\$341	·		
	Maricopa	Peoria		\$7,135	\$5,898	\$4,757	\$405	\$832				\$297	\$286	\$558		
	Maricopa	Phoenix		\$11,300		\$8,186	\$1,704	\$845		\$280	\$68	\$86	\$62	\$69		
	Mariciopa	Scottsdale		\$1,239	\$333		\$489	\$417	\$333	·	·	·		·		
	Maricopa	Suprise		\$2,267	\$1,836	\$634	\$197	\$234					\$774	\$428		
	Maricopa	Tempe		\$494		, i	\$222	\$273					<u> </u>			
	Mohave	Bullhead City		\$43			\$43	·								
ΑZ	Navajo	Show Low		\$418			\$97	\$322								
	Pima	Pima County		\$1,270	\$1,270	\$1,270										
	Pima	Marana														
ΑZ	Pima	Oro Valley		\$653			\$653									
ΑZ	Pima	Tucson		\$227			\$227									
ΑZ	Pinal	Apache Junction		\$2,543	\$2,076	\$1,709	\$147	\$320					\$226	\$141		
ΑZ	Pinal	Casa Grande		\$752	\$529	\$102		\$223				\$217	\$93	\$117		
ΑZ	Pinal	Florence		\$455			\$252	\$203								
ΑZ	Pinal	Queen Creek		\$896	\$610			\$286					\$17	\$593		
ΑZ	Yavapai	Chino Valley		\$1,180	\$1,180	\$800						\$180	\$130	\$70		
ΑZ	Yavapai	Prescott														
	Yolo	Davis		\$2,790	\$2,790	\$1,677	varies	varies	\$72	\$237		\$405		\$358		\$41
CA	El Dorado	El Dorado Co		\$8,165			varies	varies								
CA	Los Angeles	Lancaster		\$1,793					\$500					\$43		
CA	Sacramento	Sacramento		\$6,593		\$756	\$169	\$720	\$2,755	\$452						\$1,742
	San Diego	San Diego		\$6,534												\$6,534
		San Francisco			\$19,580					\$2,000					\$240	\$12,340
CA	Santa Cruz	Santa Cruz Co		\$5,904	\$5,904	\$4,404	varies	varies	\$1,500							
	Adams	Adams Co		\$2,357	\$2,357	\$2,357										
	Adams	Commerce City		\$1,741	\$1,741	\$1,741										
	Boulder	Boulder		\$5,879	\$4,230	\$1,575	\$1,384	\$265	\$1,620			\$164	\$164	\$195		\$512
	Eagle	Eagle Co		\$1,840	\$1,840	\$1,840										
	Eagle	Basalt		\$4,502	\$1,656	\$250	\$1,035	\$1,811		\$906						\$500
CO	Eagle	Eagle		\$1,497	\$1,497	\$922						\$575				

Δ	ppendix A: Mu	illen Survey, 2003	04: /	· 4 <i>(</i>	200 61	based so	400 000	61		- 1	0 05 54	D. 01	- 1}			
State	County	Jurisdiction	Office (Non-Util		Water		Drain		g; 0.25 FA	Fire		SenGovt Sch	oole	Other
	El Paso	Colorado Springs		\$1,024		Noaus	\$176	\$259	\$589	I aiks	Library	1116	1 Office	Jenoovi Jen	5013	Other
	Jefferson	Jefferson Co		\$2,010		\$2,010	ψινο	ΨΖΟΟ	φοσσ							
	Larimer	Larimer Co		\$2,408		\$2,408										-
	Larimer	Loveland		\$9,637	\$5,751	\$4,357	\$3,886		\$354			\$350	\$230	\$460	-	
	Larimer	Ft. Collins		\$5,819	\$3,456	\$2,537	\$1,967	\$396	\$393			\$188	\$129	\$209		-
	Pitken	Pitken Co		\$3,921	\$3,921	\$3,921	ψ.,σσ.	ψουσ	ψοσο			ψ.σσ	ψ·=σ	+ 200		-
	Weld	Weld Co		\$2,068		\$2,068										
	Weld	Windsor		\$4,840	\$3,648	\$2,509	\$832	\$360	\$1,139							-
		111111111111111111111111111111111111111		.,	4 0,010	-	¥	*	+ · · , · · · · ·		1			L.		
DE	New Castle	New Castle Co		\$1,583	\$277			\$1,306				\$121	\$14	\$142		
														-		
	Broward	Broward Co		\$608		varies										\$608
FL	Citrus	Citrus Co	Ç	\$3,494	\$3,494	\$2,574						\$309	\$244	\$367		
	Clay	Clay Co														
FL	Collier	Collier Co	Ç	\$8,967	\$8,083	\$6,401	\$430	\$454				\$300	\$1,326			\$56
FL	Dade	Miami/Dade Co	9,	\$2,540		\$2,154						\$239	\$147			
	Hernando	Hernando Co		\$1,637	\$1,637	\$1,305						\$90	\$98	\$144		
	Hillsborough	Hillsborough Co		\$2,502	\$1,934	\$1,893	\$264	\$304				\$41				
	Hillsborough	Tampa		\$2,739		\$2,739										
FL	Indian River	Indian River Co		\$1,550		\$1,550										
FL	Lake	Lake Co		\$2,907	\$2,907	\$2,883						\$24				
FL	Lee	Lee Co		\$2,490		\$1,918						\$572				
FL	Lee	Cape Coral		\$1,707	\$1,318	\$1,189	\$138	\$251				\$129				
FL	Lee	Ft. Myers		\$3,168	\$2,493	\$1,918	\$347	\$328				\$575				
	Manatee	Manatee Co		\$1,440		\$1,330							\$110			
	Marion	Marion Co		1,602	\$1,602	\$1,502						\$100				
	Martin	Martin Co		\$2,385		\$1,850						\$70	\$93	\$372		
	Orange	Orange Co.		\$3,030		\$2,783						\$230	\$17			
	Orange	Ocoee		\$4,221	\$2,689	\$2,308	\$386	\$1,146				\$284	\$97			
	Orange	Orlando		1,378	\$1,378	\$1,378										
	Orange	Winter Garden		5,088		\$3,971	\$438	\$680								
	Osceola	Osceola Co		5,510		\$5,510										
	Palm Beach	Palm Beach Co		1,993		\$1,514						\$135	\$226	\$118		
FL	Palm Beach	Palm Beach Gardens		\$2,563		\$1,898						\$371	\$176	\$118		
FL	Pasco	Pasco Co		1,450		\$1,450	* 4 0 0									
	Pinellas	Pinellas Co	,	\$2,368	\$2,262	\$2,262	\$106									
	Polk	Polk Co		\$663		\$663	Φ000	Фооо				0444	0.55			
	Polk	Lakeland			\$2,738		\$209	\$220				\$114	\$55 \$30	0470	$-\!\!\!\!+\!\!\!\!\!\!+$	
	St Johns	St. Johns Co		1,329								\$82	\$32	\$170	$-\!\!\!\!+\!\!\!\!\!\!+$	
	St Lucie	St. Lucie Co	,	\$1,571	\$1,571	\$1,114			-		-	\$112		\$345	$-\!\!+\!\!$	
	Sarasota	Sarasota Co		6040	CO40						+	Ф4 O-Z	ФC 4		$-\!\!\!+\!\!\!\!+$	
	Sarasota	North Port		\$910		\$659						\$187	\$64		-+	
	Seminole	Seminole Co		\$2,009								\$72			-+	
FL	Volusia	Volusia Co	,	\$1,439	\$1,439	\$1,310						\$129				

Canton

GA Cherokee

\$173

\$173

\$173

Ctoto	County	Luriodiation	Oilic	e (per 1,0										CanCayt	Schools	Othor
		Jurisdiction	1000000000		Non-Util		vvater	Sewer	Drain	Parks	Library	Fire	Police	GenGovi	Schools	Other
	Cobb	Roswell		\$927	\$927	\$280						\$647				
GA	Fulton	Atlanta		\$1,935	\$1,935	\$1,608				\$241		\$67	\$19			
ID	Ada	Boise		\$1,206	\$1,206	\$1,206	1	1	Ī		1	Ī			1	
				. ,			#404	ФООО								
ID	Kootenai	Post Falls		\$1,372	\$849	\$616	\$161	\$362					\$233			
140	1-1	lı		\$ 000	ФООО	# 000		1							1	
	Johnson	Lenexa		\$600	\$600	\$600										
KS	Johnson	Overland Park		\$700	\$700	\$700										
ΙΛ	E Baton Rouge	Baton Rouge		\$244	I	T	T	\$244							 	
LA	L Daton Rouge	Daton Rouge		Ψ244				Ψ 244							<u> </u>	
MD	Ann Arundel	Ann Arundel Co		\$1,553	\$1,553	\$1,448		I	J			J	\$105		<u> </u>	
	Calvert	Calvert Co		\$110	\$110	. , -							,			\$110
	Carroll	Carroll Co		Ţ J	Ţ J											φσ
	Charles	Charles Co														
	Dorchester	Cambridge													 	
				£4 720	\$750	\$750	\$413	\$576								
	Frederick	Frederick Co		\$1,739			\$413	\$5/6								
	Howard	Howard Co		\$800	\$800	\$800	*									
	Montgomery	Montgomery Co		\$2,687	\$1,875	\$1,875	\$352	\$460								
		Prince George's Co		\$812			\$352	\$460								
		Queen Anne's Co		\$680	\$680							\$680				
MD	St. Mary's	St. Mary's Co														
	Io	lu ou		A	<u> </u>											
MO	Clay/Jackson	Kansas City		\$1,049	\$1,049	\$1,049										
140	N 4 = -1:	In 41'		¢4.475	Φ4 4 7 5	Φ4 4 7 5	ı	1	1		1	1			1 1	
IVIS	Madison	Madison		\$1,175	\$1,175	\$1,175										
NAT	Callatia	ID		¢0.704	<u></u>	#0.700	#207	ტეიი	ı		1	<u></u>			1	
IVI I	Gallatin	Bozeman		\$3,784	\$3,088	\$2,768	\$307	\$389				\$320				
NC	Wake	Cary		\$4,729	\$3,741	\$3,741	\$385	\$603							1	
	Durham	Durham			\$1,692	\$1,692	φοσο	φ003							1	
				\$1,692	\$1,092	\$1,092	ФОО Б	\$380								
NC	Orange	Orange Co.		\$685			\$305	\$380								
NF	Lancaster	Lincoln		\$1,919	\$1,799	\$1,799	\$80	\$40	Ī							
116	Lancaster	Lincoln		Ψ1,515	Ψ1,733	ψ1,733	ΨΟΟ	ΨΤΟ							<u>. </u>	
NH	Merrimack	Concord		\$1,100	\$1,100	\$1,100	I	I	J		[J				
	Rockingham	Fremont		. ,	. ,	. ,										
				ı												
NM	Bernalillo	Bernalillo Co		\$4,471	\$4,471	\$3,001			\$976			\$494				
NM	Dona Ana	Las Cruces		\$492			\$252	\$240								
	Lincoln	Ruidoso		\$658			\$376	\$283								
	Sandoval	Rio Rancho		\$2,539	\$2,000	\$1,774	\$197	\$342				\$196				\$30
	Santa Fe	Santa Fe		\$964	\$510	\$510	\$314	\$140								+
	Santa Fe	Santa Fe County		\$335	\$335	,	,	,				\$335			† †	
	Valencia	Los Lunas		\$256	4000		\$123	\$133				Ψ000				
		=======================================		+ _00	L		ψ. <u>-</u> υ	Ψ100								

State	County	Jurisdiction	Oiii	Total		Roads		Sewer		Parks				GenGovt	Schools	Other
	Washoe	Reno		\$1,796			vator	\$22	Diam	rarks	Library	1110	1 Olice	ochoove	Ochools	Other
	Clark	Las Vegas		\$500		\$500		ΨΖΖ								
147	Olark	Las vegas		ΨΟΟΟ	ΨΟΟΟ	ψουσ				J					<u> </u>	
OR	Clackamas	West Linn		\$7,490	\$5,728	\$5,289	\$690	\$1,071	\$439							
	Lane	Eugene		\$2,455		\$1,961	+ • • •	\$146	\$348							
	Marion	Salem		\$2,401	\$1,447	\$1,207	\$571	\$383	\$240							
	Washington	Washington Co		\$2,378			Ψ0	\$460	\$380							
	Washington	Hillsboro		\$4,618	\$4,250	\$2,728		\$368	\$379	\$1,143						
<u> </u>	vvaoriirigiori	Timoboro		Ψ+,010	ψ1,200	ΨΖ,7 ΖΟ		φοσσ	φοισ	Ψί,τίο					l l	
SC	Beaufort	Beaufort Co		\$385	\$385	\$385	Ī		Ī							
	Beaufort	Hilton Head		\$2,986		\$2,296	\$236	\$454								
	Berkeley	Mt. Pleasant		\$1,929		\$1,100	\$153	\$236				\$190	\$120			\$130
				* /-	+ /	+ /	*	*				•		ı		
TN	Maury	Franklin		\$4,255	\$2,943	\$2,173	\$474	\$838								\$770
	Rutherford	LaVergne		\$1,699		\$1,305	\$94	\$300								·
	Rutherford	Smyrna		\$2,005		\$1,626		·				\$379				
	Sumner	White House		\$1,550		\$929						\$247				
	•	•	•	,	. ,								,	1	1	
TX	Brazos	College Station														
TX	Collin	McKinney		\$1,441	\$1,289	\$1,289	\$68	\$84								
	Denton	Denton		\$1,033			\$710	\$323								
	Tarrant	Arlington		\$1,450	\$1,253	\$1,253	\$108	\$89								
TX	Tarrant	Colleyville		\$1,073	\$715	\$715	\$329	\$29								
TX	Tarrant	Ft. Worth		\$82			\$37	\$45								
TX	Tarrant	Watauga		\$963	\$963				\$963							
TX	Williamson	Georgetown		\$689			\$490	\$199								
	•	<u> </u>	•		<u> </u>		<u> </u>	· .								
UT	Salt Lake	Sandy City		\$519	\$389		\$130		\$332	\$57						
UT	Salt Lake	West Valley City		\$1,223	\$1,223	\$1,025			\$111			\$48	\$39			
UT	Tooele	Tooele														
	Louden	Leesburg					varies	varies								
VA	Stafford	Stafford Co		\$2,606	\$2,606	\$2,606										
	Ta	T=				4 I				1				1		1
	Chittenden	Burlington		\$1,289		\$531				\$328		\$155	\$275			
VT	Chittendon	Williston		\$447	\$447	\$447										
10/0	IV:na	Vina Co			1	vorios T	1	Т	1	1				1	 	1
	King	King Co		¢4.700	¢4.400	varies	# 00.4	\$95								
	King	Bothell		\$4,799		\$4,480	\$224									
	King	Kirkland		\$2,625			\$281	\$274								
	Kitsap	Kitsap Co		\$720	\$720	\$720									 	
	Pierce	Pierce Co		64.040	Φ4 OOO	⊕000				# 400		<u></u>			 	
	Skagit	Burlington			\$1,090	\$238		\$520	\$225	\$400		\$227				
	Snohomish	Snohomish Co		\$2,121		\$2,121						M404			 	
VVΑ	Thurston	Tumwater		\$2,421	\$2,421	\$2,320						\$101				

State	County	Jurisdiction		Non-Util			Sewer			Library			GenGovt	Schools	Other
	Ozaukee	Cedarburg	\$232	\$163	Rodas	Water	\$69	Diani	T di No	Library	1 110	\$163		COHOCIO	Othor
	St Croix	Hudson	ΨĽΟĽ	ψ100			ψΟΟ					ψ100			
VVI	Ot OTOIX	Huuson													
		National Average	\$2,366	\$2,259	\$1,917	\$432	\$384	\$655	\$527	\$68	\$247	\$197	\$268	\$240	\$1,698
		Sample Size	144	127	111	φ - 52	68	21	12	ψ00	Ψ <u>2</u> 47	40			15
		Sample Size	144	121	111	04	00	<u> </u>	12		55	40	21	l I	13
Stata	Averege Fee	•													
AR	Average Fee	<u> </u>	\$869	\$965	\$1,280	\$134	\$205	n/a	n/a	n/a	\$649	n/a	n/a	n/a	n/a
AZ			\$2,079	\$2,112	\$1,792	\$391	\$363	\$223	\$196	\$68	\$219	\$222	\$299		\$699
CA									\$896		\$405	•	\$299	\$240	
CO			\$7,337	\$7,210	\$3,542	\$169	\$720 \$618	\$1,207		n/a	\$ 4 05 \$319	n/a \$174	\$288		\$5,164 \$506
DE			\$3,539	\$2,655	\$2,192	\$1,547		\$819		n/a					
			\$1,583	\$277	n/a	n/a	\$1,306	n/a	n/a	n/a	\$121	\$14	\$142 \$233		n/a
FL			\$2,530	\$2,346	\$2,119	\$290	\$483	n/a	n/a	n/a	\$198	\$207			\$332
GA			\$1,012	\$1,012	\$944	n/a	n/a	n/a		n/a	\$357	\$19	n/a		n/a
ID			\$1,289	\$1,028	\$911	\$161	\$362	n/a	n/a	n/a	n/a	\$233	n/a		n/a
KS			\$650	\$650	\$650	n/a	n/a	n/a	n/a	n/a	n/a	n/a	n/a		n/a
LA			\$244	n/a	n/a	n/a	\$244	n/a	n/a	n/a	n/a	n/a	n/a		n/a
MD			\$1,197	\$961	\$1,218	\$372	\$499	n/a	n/a	n/a	\$680	\$105	n/a		\$110
MO			\$1,049	\$1,049	\$1,049	n/a	n/a	n/a	n/a	n/a	n/a	n/a	n/a		n/a
MS			\$1,175	\$1,175	\$1,175	n/a	n/a	n/a	n/a	n/a	n/a	n/a	n/a		n/a
MT			\$3,784	\$3,088	\$2,768	\$307	\$389	n/a	n/a	n/a	\$320	n/a	n/a		n/a
NC			\$2,369		\$2,716	\$345	\$492	n/a	n/a	n/a	n/a	n/a	n/a		n/a
NE			\$1,919	\$1,799	\$1,799	\$80	\$40	n/a	n/a	n/a	n/a	n/a	n/a	n/a	n/a
NH			\$1,100	\$1,100	\$1,100	n/a	n/a	n/a	n/a	n/a	n/a	n/a	n/a	n/a	n/a
NM			\$1,388	\$1,829	\$1,762	\$252	\$228	\$976	n/a	n/a	\$342	n/a	n/a	n/a	\$30
NV			\$1,148		\$1,137	n/a	\$22	n/a	n/a	n/a	n/a	n/a	n/a	n/a	n/a
OR			\$3,868		\$2,545	\$631	\$486	\$357	\$1,143	n/a	n/a	n/a	n/a	n/a	n/a
SC			\$1,767	\$1,407	\$1,261	\$195	\$345	n/a	n/a	n/a	\$190	\$120	n/a	n/a	\$130
TN			\$2,377	\$1,951	\$1,508	\$284	\$569	n/a	n/a	n/a	\$313	\$374	n/a	n/a	\$770
TX			\$962	\$1,055	\$1,086	\$290	\$128	\$963	n/a	n/a	n/a	n/a	n/a	n/a	n/a
UT			\$871	\$806	\$1,025	\$130	n/a	\$221	\$57	n/a	\$48	\$39	n/a	n/a	n/a
VA			\$2,606	\$2,606	\$2,606	n/a	n/a	n/a	n/a	n/a	n/a	n/a	n/a	n/a	n/a
VT			\$868	\$868	\$489	n/a	n/a	n/a	\$328	n/a	\$155	\$275	n/a		n/a
WA			\$2,383	\$2,150	\$1,992	\$253	\$296	\$225	\$400	n/a	\$164	n/a	n/a	n/a	n/a
WI			\$232	\$163	n/a	n/a	\$69	n/a	·	n/a	n/a	\$163			n/a

Industrial (per 1,000 sq. ft. based on 100,000 sq. ft. building; 0.15 FAR; 3" meter)

State County	Jurisdiction			Non-Util						Library	Fire	Police	GenGovt	Schools	Other
AR Benton	Bentonville		\$915			\$219	\$276				\$420				
AR Faulkner	Conway		\$808		\$808	·	·				·				
AR Washington	Fayetteville		\$183		·	\$49	\$134								
	. ,	•	•		Į.				Į.	L.					
AZ Gila	Payson		\$505			\$505									
AZ Gila	Sedona		\$1,437	\$717	\$400		\$720	\$126	\$126			\$33	\$32		
AZ Maricopa	Avondale		\$3,702	\$2,986	\$512	\$358	\$358				\$317	\$77	\$380		\$1,700
AZ Maricopa	Buckeye		\$923	\$190		\$213	\$520				\$190				
AZ Maricopa	Chandler		\$2,616	\$1,832	\$1,682	\$592	\$192				\$30	\$50	\$70		
AZ Maricopa	Fountain Hills		\$510	\$510	\$190							\$20	\$300		
AZ Maricopa	Gilbert		\$1,276	\$710	\$140	\$296	\$270				\$180	\$210	\$180		
AZ Maricopa	Glendale		\$1,960	\$1,515	\$649	\$261	\$184				\$185	\$132	\$488		\$61
AZ Maricopa	Goodyear		\$1,465	\$927	\$215	\$368	\$170				\$159	\$163	\$213		\$177
AZ Maricopa	Mesa		\$688	\$374		\$145	\$169				\$146	\$228			
AZ Maricopa	Peoria		\$4,437	\$3,699	\$2,934	\$405	\$333				\$204	\$176	\$385		
AZ Maricopa	Phoenix		\$4,833	\$3,609	\$3,229	\$710	\$514		\$162	\$38	\$86	\$62	\$32		
AZ Mariciopa	Scottsdale		\$1,461	\$555		\$489	\$417	\$555							
AZ Maricopa	Suprise		\$1,601	\$1,170	\$410	\$197	\$234					\$483	\$277		
AZ Maricopa	Tempe		\$494			\$222	\$273								
AZ Mohave	Bullhead City		\$43			\$43									
AZ Navajo	Show Low		\$418			\$97	\$322								
AZ Pima	Pima County		\$1,609	\$1,609	\$1,609										
AZ Pima	Marana														
AZ Pima	Oro Valley		\$653			\$653									
AZ Pima	Tucson		\$227			\$227									
AZ Pinal	Apache Junction		\$1,804		\$1,082	\$147	\$320					\$157	\$98		
AZ Pinal	Casa Grande		\$574	\$351	\$63		\$223				\$150	\$57	\$81		
AZ Pinal	Florence		\$455			\$252	\$203								
AZ Pinal	Queen Creek		\$705				\$286					\$10			
AZ Yavapai	Chino Valley		\$2,670	\$2,670	\$2,290						\$180	\$130	\$70		
AZ Yavapai	Prescott														
CA Yolo	Davis		\$498		\$155	varies	varies	\$72	\$62		\$105		\$93		\$11
CA El Dorado	El Dorado Co		\$3,125		\$3,125	varies	varies								
CA Los Angeles	Lancaster		\$1,033		\$490			\$500					\$43		
CA Sacramento	Sacramento		\$7,565		\$417	\$169	\$720	\$3,826	\$560						\$1,873
CA San Diego	San Diego		\$7,858												\$7,858
CA San Francisco	San Francisco			\$11,580										\$240	\$11,340
CA Santa Cruz	Santa Cruz Co		\$4,288	\$4,288	\$2,788	varies	varies	\$1,500							
	Ta		A4 = E =	A4 ==	04.55				-						
CO Adams	Adams Co		\$1,552	\$1,552	\$1,552										
CO Adams	Commerce City		\$1,146		\$1,146	04.00:	0005	04.000			0.10.1	A 40:	# 4 0 =		A=16
CO Boulder	Boulder		\$5,879		\$1,575	\$1,384	\$265	\$1,620			\$164	\$164	\$195		\$512
CO Eagle	Eagle Co		\$1,166		\$1,166	Φ=16	0000		04.500						#
CO Eagle	Basalt		\$3,682	\$2,259	\$250	\$518	\$906		\$1,509		0.575				\$500
CO Eagle	Eagle		\$750	\$750	\$175						\$575				

,		•	Indu	strial (pe	r 1,000 sc	ı. ft. base	d on 100,0	000 sq. ft.	. building	; 0.15 FA	R; 3" mete	er)				
State	County	Jurisdiction			Non-Util	Roads	Water	Sewer	Drain		Library	Fire	Police	enGovt	Schools	Other
CO	El Paso	Colorado Springs		\$1,417	\$982		\$176	\$259	\$982							
CO	Jefferson	Jefferson Co		\$900	\$900	\$900										
CO	Larimer	Larimer Co		\$1,392	\$1,392	\$1,392										
	Larimer	Loveland		\$7,069	\$3,183	\$2,259	\$3,886		\$554			\$120	\$90	\$160		
	Larimer	Ft. Collins		\$4,692	\$2,329	\$1,529	\$1,967	\$396	\$655			\$52	\$35	\$58		
	Pitken	Pitken Co		\$2,059	\$2,059	\$2,059										
	Weld	Weld Co		\$1,618	\$1,618	\$1,618										
CO	Weld	Windsor		\$4,538	\$3,346	\$1,448	\$832	\$360	\$1,898							
DE	New Castle	New Castle Co		\$1,469	\$163			\$1,306				\$68	\$7	\$88	I	
FL	Broward	Broward Co		\$329	\$329	varies										\$329
	Citrus	Citrus Co		\$2,143	\$2,143	\$1,553						\$199	\$156	\$235		- 4020
	Clay	Clay Co		, ,	+ / -	+ /							,	•		
	Collier	Collier Co		\$5,875	\$4,991	\$4,333	\$430	\$454				\$300	\$312			\$46
_	Dade	Miami/Dade Co		\$1,383	\$1,383	\$1,070	·	·				\$166	\$147			
FL	Hernando	Hernando Co		\$1,101	\$1,101	\$935						\$45	\$49	\$72		
	Hillsborough	Hillsborough Co		\$1,571	\$1,003	\$994	\$264	\$304				\$9		·		
	Hillsborough	Tampa		\$1,399	\$1,399	\$1,399										
	Indian River	Indian River Co		\$446	\$446	\$446										
FL	Lake	Lake Co		\$2,167	\$2,167	\$2,157						\$10				
FL	Lee	Lee Co		\$1,867	\$1,867	\$1,681						\$186				
FL	Lee	Cape Coral		\$1,529	\$1,140	\$1,011	\$138	\$251				\$129				
FL	Lee	Ft. Myers		\$2,543	\$1,868	\$1,681	\$347	\$328				\$187				
FL	Manatee	Manatee Co		\$550	\$550	\$520							\$30			
FL	Marion	Marion Co		\$866	\$866	\$809						\$57				
FL	Martin	Martin Co		\$1,281	\$1,281	\$972						\$41	\$54	\$214		
FL	Orange	Orange Co.		\$1,877	\$1,877	\$1,742						\$43	\$92			
FL	Orange	Ocoee		\$3,478	\$1,946	\$1,565	\$386	\$1,146				\$284	\$97			
FL	Orange	Orlando		\$892	\$892	\$892										
FL	Orange	Winter Garden		\$2,025	\$1,690	\$1,690	\$131	\$204								
FL	Osceola	Osceola Co		\$3,622	\$3,622	\$3,622										
	Palm Beach	Palm Beach Co		\$1,016	\$1,016	\$795						\$135	\$37	\$49		
	Palm Beach	Palm Beach Gardens		\$1,265	\$1,265	\$1,031						\$95	\$90	\$49		
	Pasco	Pasco Co		\$640	\$640	\$640										
	Pinellas	Pinellas Co		\$1,262	\$1,156	\$1,156	\$106									
	Polk	Polk Co		\$182	\$182	\$182										
	Polk	Lakeland		\$499			\$48	\$33				\$74	\$18			
	St Johns	St. Johns Co		\$701	\$701	\$573						\$36	\$17	\$75		
	St Lucie	St. Lucie Co		\$980	\$980	\$807						\$94		\$79		
	Sarasota	Sarasota Co														
	Sarasota	North Port		\$553	\$553	\$403						\$112	\$38			
	Seminole	Seminole Co		\$795		\$789						\$6				
FL	Volusia	Volusia Co		\$829	\$829	\$700						\$129				

Canton

GA Cherokee

\$173

\$173

\$173

Industrial (per 1,000 sq. ft. based on 100,000 sq. ft. building; 0.15 FAR; 3" meter)

State	County	Jurisdiction	mac			Roads					Library	Fire	Police	GenGovt	Schools	Other
	Cobb	Roswell		\$627	\$627	\$177	Water	OCWCI	Diani	I arks	Library	\$450	1 Olice	ochoove	CCHOOLS	Other
	Fulton	Atlanta		\$1,255	\$1,255	\$1,025				\$169		\$47	\$14			
OA	i ditori	Alianta		Ψ1,233	Ψ1,200	ψ1,020				Ψ103		ΨΤΙ	ΨΙΤ		<u> </u>	
ID	Ada	Boise		\$803	\$803	\$803						I				$\overline{}$
	Kootenai	Post Falls		\$705	\$182	\$174	\$161	\$362					\$8			
	1	<u> </u>		*****	*	*	*	***	ı				**			
KS	Johnson	Lenexa		\$1,000	\$1,000	\$1,000										
	Johnson	Overland Park		\$1,167	\$1,167	\$1,167										
				4 -,	+ · · , · · · ·	4 1,101			ı							
LA	E Baton Rouge	Baton Rouge		\$244				\$244								
		<u> </u>				<u> </u>						I.				
MD	Ann Arundel	Ann Arundel Co		\$419	\$419	\$401							\$18			
	Calvert	Calvert Co		\$110	\$110								·			\$110
	Carroll	Carroll Co			·											
	Charles	Charles Co														
MD	Dorchester	Cambridge														
	Frederick	Frederick Co		\$1,739	\$750	\$750	\$413	\$576								
	Howard	Howard Co		\$400	\$400	\$400	, ,	, ,								
		Montgomery Co		\$1,812	\$1,000	\$1,000	\$352	\$460								
		Prince George's Co		\$812	ψ.,σσσ	ψ.,σσσ	\$352	\$460								
		Queen Anne's Co		\$440	\$440		400 2	ψ.σσ				\$440			1	
		St. Mary's Co		ΨΤΤΟ	ψιιο							ψιιο				
IVID	Ot. Mary 0	ot. Mary 0 00					I.									
MO	Clay/Jackson	Kansas City		\$647	\$647	\$647										
	o.a.y, cao.i.co.i.	r tarroad City		**	ΨΦ	ψυ	I				L	<u> </u>			l I	
MS	Madison	Madison		\$584	\$584	\$584										
				400 .	Ψ00.	Ψ00.	<u> </u>		<u>I</u>			<u>_</u>		<u>I</u>	I. I	
MT	Gallatin	Bozeman		\$2,337	\$1,641	\$1,162	\$307	\$389				\$479				
				Ψ=,σσ.	Ψ.,σ	Ψ.,.σ=	ψου.	ψοσο	<u>I</u>			Ψσ		<u>I</u>	I. I	
NC	Wake	Cary		\$3,297	\$2,309	\$2,309	\$385	\$603								
	Durham	Durham		\$591	\$591	\$591	,	,								
	Orange	Orange Co.		\$685	*		\$305	\$380								
	10.090	10.090 00.		****		1	****	****	ı							
NE	Lancaster	Lincoln		\$1,226	\$1,106	\$1,106	\$80	\$40								
	•		•				· · ·		<u> </u>		<u> </u>					
NH	Merrimack	Concord		\$700	\$700	\$700										$\overline{}$
	Rockingham	Fremont			·											
	<u>,</u>															
NM	Bernalillo	Bernalillo Co		\$3,618	\$3,618	\$1,742			\$1,626			\$250				
	Dona Ana	Las Cruces		\$492	. ,		\$252	\$240	. ,							$\neg \neg$
	Lincoln	Ruidoso		\$658			\$376	\$283								
	Sandoval	Rio Rancho		\$1,631	\$1,092	\$961	\$197	\$342				\$115				\$16
	Santa Fe	Santa Fe		\$604	\$150	\$150	\$314	\$140				,				- +
	Santa Fe	Santa Fe County		\$460	\$460	,	,	,				\$460				$\overline{}$
	Valencia	Los Lunas		\$256	ψ.50		\$123	\$133				ψ.50				
				4_50			Ψ.20	ψ.50			1				<u> </u>	

Industrial (per 1,000 sq. ft. based on 100,000 sq. ft. building; 0.15 FAR; 3" meter)

State	County	Jurisdiction	maa	Total		Roads				Parks			Polico	ConCove	Schools	Other
	Washoe		100000000				vvalei		Dialli	Faiks	Library	FILE	Folice	Belloovi	SCHOOLS	Other
		Reno		\$1,067				\$22								
NV	Clark	Las Vegas		\$500	\$500	\$500										
OR	Clackamas	West Linn		\$7,490	\$5,728	\$5,289	\$690	\$1,071	\$439							
	Lane	Eugene		\$2.069		\$1,234	φοσσ	\$487	\$348							
	Marion	Salem		\$1,645		\$764	\$258	\$383	\$240							
	Washington	Washington Co		\$1,653		\$906	Ψ230	\$368	\$379							
OR	Washington	Hillsboro		\$3,036	\$2,668	\$1,603		\$368	\$379	\$686						
UK	vvasnington	HIIISDOIO		\$3,036	\$2,000	\$1,003		φ300	ф 379	\$000						
SC	Beaufort	Beaufort Co		\$244	\$244	\$244										
	Beaufort	Hilton Head		\$1,480		\$790	\$236	\$454								
	Berkeley	Mt. Pleasant		\$1,439	\$1,050	\$700	\$153	\$236				\$190	\$30			\$130
00	Derkeley	IVIL. I ICASAIIL		Ψ1,+33	ψ1,000	Ψίου	ψ100	Ψ230		J		Ψ130	ΨΟΟ			Ψ130
TN	Maury	Franklin		\$3,406	\$2,094	\$1,324	\$474	\$838								\$770
	Rutherford	LaVergne		\$1,252	\$858	\$858	\$94	\$300								
	Rutherford	Smyrna		\$1,222	\$1,222	\$997						\$225				
	Sumner	White House		\$577	\$577	\$278						\$119	\$180			
	<u> Carrinor</u>	TTTILO TIOGGO		ΨΟ	φοιι	Ψ2.0	<u>I</u>	<u>l</u>		<u>l</u>		ψιισ	ψισσ		<u> </u>	
TX	Brazos	College Station														,
TX	Collin	McKinney		\$463	\$311	\$311	\$68	\$84								
	Denton	Denton		\$1,033	·		\$710	\$323								-
TX	Tarrant	Arlington		\$670	\$473	\$473	\$108	\$89								
TX	Tarrant	Colleyville		\$1,651	\$1,293		\$329	\$29								
	Tarrant	Ft. Worth		\$82	. ,		\$37	\$45								
TX	Tarrant	Watauga		\$1,337	\$1,337		·		\$1,337							
	Williamson	Georgetown		\$689	. ,		\$490	\$199	. ,							
	•				J. Company	II.			·							
	Salt Lake	Sandy City		\$707	\$577		\$130		\$553	\$24						
UT	Salt Lake	West Valley City		\$683	\$683	\$449			\$185			\$27	\$22			
UT	Tooele	Tooele														
								•				1				
	Louden	Leesburg					varies	varies								
VA	Stafford	Stafford Co		\$1,510	\$1,510	\$1,510										
VT	01:14:	D. office at a se		\$007	#007	# 007	1	1	1	# 000		0455	ФО 7.		1	
	Chittenden	Burlington		\$967	\$967	\$207	-			\$330		\$155	\$275			
VT	Chittendon	Williston		\$294	\$294	\$294										
\Λ/Δ	King	King Co				varies	J	Ι	Ī	ı						
	King	Bothell		\$3,279	\$2,960	\$2,960	\$224	\$95								
	King	Kirkland		\$1,925			\$281	\$274								
	Kitsap	Kitsap Co		\$380	\$380	\$380	ΨΖΟΙ	Ψ214								
	Pierce	Pierce Co		\$30U	φοου	φ300										
				\$1,529	¢1 000	\$157		\$520	\$225	\$400		\$227				
	Skagit	Burlington						φο∠υ	φ ∠ ∠5	Φ400		Φ ΖΖ/				
	Snohomish	Snohomish Co		\$1,343			-			-		0404				
WA	Thurston	Tumwater		\$1,631	\$1,631	\$1,530						\$101				

Industrial (per 1,000 sq. ft. based on 100,000 sq. ft. building; 0.15 FAR; 3" meter)
--

State	County	Jurisdiction		Non-Util			Sewer	Drain	Parks		Fire	Police	GenGovt	Schools	Other
WI	Ozaukee	Cedarburg	\$232	\$163			\$69					\$163			
	St Croix	Hudson		·			·					·			
			 <u> </u>									<u>_</u>			
		National Average	\$1,645	\$1,479	\$1,113	\$393	\$352	\$857	\$382	\$38	\$169	\$103	\$164	\$240	\$1,696
		Sample Size	144	127	110	64	68	21	11	1	53	40	27	1	15
										-	-				
State	Average Fees	3													
AR			\$635	\$614	\$808	\$134	\$205	n/a	n/a	n/a	\$420	n/a	n/a		n/a
ΑZ			\$1,483	\$1,399	\$1,100	\$325	\$317	\$341	\$144	\$38	\$166	\$133	\$215		\$646
CA			\$5,135	\$5,008	\$1,395	\$169	\$720	\$1,475	\$311	n/a	\$105	n/a	\$68		
CO			\$2,704	\$1,922	\$1,313	\$1,460	\$437	\$1,142	\$1,509	n/a	\$228	\$96	\$138		\$506
DE			\$1,469	\$163	n/a	n/a	\$1,306	n/a	n/a	n/a	\$68	\$7	\$88		n/a
FL			\$1,473	\$1,326	\$1,216	\$231	\$389	n/a	n/a	n/a	\$111	\$87	\$110		\$188
GA			\$685	\$685	\$601	n/a	n/a	n/a	\$171	n/a	\$249	\$14	n/a		n/a
ID			\$754	\$493	\$489	\$161	\$362	n/a	n/a	n/a	n/a	\$8	n/a		n/a
KS			\$1,084	\$1,084	\$1,084	n/a	n/a	n/a	n/a	n/a	n/a	n/a	n/a		n/a
LA			\$244	n/a	n/a	n/a	\$244	n/a	n/a	n/a	n/a	n/a	n/a		n/a
MD			\$819	\$520	\$638	\$372	\$499	n/a	n/a	n/a	\$440	\$18	n/a	n/a	\$110
MO			\$647	\$647	\$647	n/a	n/a	n/a	n/a	n/a	n/a	n/a	n/a	n/a	n/a
MS			\$584	\$584	\$584	n/a	n/a	n/a	n/a	n/a	n/a	n/a	n/a	n/a	n/a
MT			\$2,337	\$1,641	\$1,162	\$307	\$389	n/a	n/a	n/a	\$479	n/a	n/a	n/a	n/a
NC			\$1,524	\$1,450	\$1,450	\$345	\$492	n/a	n/a	n/a	n/a	n/a	n/a	n/a	n/a
NE			\$1,226	\$1,106	\$1,106	\$80	\$40	n/a	n/a	n/a	n/a	n/a	n/a	n/a	n/a
NH			\$700	\$700	\$700	n/a	n/a	n/a	n/a	n/a	n/a	n/a	n/a	n/a	n/a
NM			\$1,103	\$1,330	\$951	\$252	\$228	\$1,626	n/a	n/a	\$275	n/a	n/a	n/a	\$16
NV			\$783	\$773	\$773	n/a	\$22	n/a	n/a	n/a	n/a	n/a	n/a	n/a	n/a
OR			\$3,178	\$2,453	\$1,959	\$474	\$535	\$357	\$686	n/a	n/a	n/a	n/a	n/a	n/a
SC			\$1,054	\$695	\$578	\$195	\$345	n/a	n/a	n/a	\$190	\$30	n/a	n/a	\$130
TN			\$1,614	\$1,188	\$864	\$284	\$569	n/a	n/a	n/a	\$172	\$180	n/a	n/a	\$770
TX			\$846	\$853	\$692	\$290	\$128	\$1,337	n/a	n/a	n/a	n/a	n/a	n/a	n/a
UT		·	\$695	\$630	\$449	\$130	n/a	\$369	\$24	n/a	\$27	\$22	n/a	n/a	n/a
VA			\$1,510	\$1,510	\$1,510	n/a	n/a	n/a	n/a	n/a	n/a	n/a	n/a	n/a	n/a
VT			\$631	\$631	\$251	n/a	n/a	n/a	\$330	n/a	\$155	\$275	n/a	n/a	n/a
WA			\$1,681	\$1,449	\$1,290	\$253	\$296	\$225	\$400	n/a	\$164	n/a	n/a	n/a	n/a
WI			\$232	\$163	n/a	n/a	\$69	n/a	n/a	n/a	n/a	\$163	n/a	n/a	n/a

Appendix B: Nicholas Survey, 2003

Single-Family (3-bedroom, 2,000 sq. ft. detached unit)

01-1-	1 1					. II. uela				0.11		EM0	D. P.	0 0	0.14/	041
State	Jurisdiction	lotai	Non-Util	Road	Drain	water	Sewer	Park	Library	School	Fire	EMS	Police	GenGovt	S waste	Otner
-	Alta	M4 400	MA 400	C740				Ф000	\$91		ı		\$55		1	1
	Altamonte Springs	\$1,108				¢4 500	<u></u>	\$220 \$241	\$91	ድር በርብ			φοο			
	Apopka	\$8,132				\$1,502	\$2,458			\$2,828	Φ.Γ.Ο.	C 40	# 00			
	Auberndale	\$2,912	\$488			\$724	\$1,700	\$300		#4.000	\$56	\$49	\$83			
	Boca Raton	\$5,574				#4.000	Φ000	\$545		\$1,260				\$166		
	Boynton Beach	\$7,762	\$5,574	\$3,603		\$1,889	\$299	\$545		\$1,260				\$166		
	Bradenton	\$1,481	#0.005	#4.007		\$872	\$609	# 400		Φ4.4 7 0	0.40		Φ00	0457		
	Brooksville	\$2,805						\$102		\$1,173	\$46		\$90	\$157		
	Castleberry	\$141	\$141	\$141		* 100										
	Clearwater	\$3,212	\$1,832	\$1,632		\$480	\$900	\$200					4			
FL	Cocoa	\$2,389	\$889			\$750	\$750			*			\$34			
FL	Delray Beach	\$2,596		\$1,650				\$177		\$698				\$70		
FL	Davie	\$2,582						\$370		\$2,022	\$68		\$122			
FL	Fernandina Bch	\$933	\$933								\$43		\$31	\$56		
	Fort Myers	\$9,456				\$2,070				\$2,299	\$508	\$28				
FL	Lake Mary	\$6,232	\$2,796	\$847		\$937	\$2,499	\$335	\$54	\$1,384	\$60		\$90	\$26		
FL	Kissimmee	\$3,614				\$1,191	\$2,423									
FL	Leesburg	\$2,496	\$978			\$237	\$1,281									
	Orlando	\$3,830								\$2,828						
	Palm Beach Gdns	\$9,191		\$4,631				\$2,480	\$203	\$1,260	\$345		\$136	\$136		
FL	Tampa	\$1,397	\$1,397	\$1,397												
FL	Winter Springs	\$2,515								\$1,058	\$129		\$72			
FL	Brevard Co.	\$1,485	\$1,485	\$855	\$160						\$58	\$58	\$34		\$160	\$160
FL	Broward Co.	\$2,737	\$2,737					\$370		\$2,022						\$345
FL	Charlotte Co.	\$2,633	\$2,633	\$1,799				\$402	\$123		\$91	\$11	\$65	\$142		
FL	Citrus Co.	\$2,849	\$2,849	\$1,430				\$153	\$121	\$636	\$156	\$15	\$135	\$203		
FL	Collier Co.	\$8,934	\$8,934	\$4,629				\$1,553	\$238	\$1,778	\$300	\$104	\$118	\$114		\$100
FL	Dade Co.	\$5,168	\$5,168	\$1,295				\$1,148		\$2,448	\$177		\$101			
FL	Escambia Co.	\$2,908				\$1,187	\$1,721									
FL	Flagler Co.	\$471	\$471	\$471												
FL	Hernando Co.	\$3,006	\$3,006	\$1,237				\$102	\$139	\$1,173	\$79		\$119	\$157		
FL	Hillsborough Co.	\$5,342	\$2,077	\$1,358		\$1,350	\$1,915	\$323		\$348	\$49					
	Indian River Co.	\$3,667	\$1,055	\$1,055		\$1,246	\$1,366	·			·					
FL	Lake Co.	\$6,461	\$6,461							\$4,142	\$130					
FL	Lee Co.	\$8,927	\$6,447	\$2,492		\$1,020	\$1,460	\$1,142		\$2,283	\$499	\$31				
	Manatee Co.	\$5,103				- ,	, ,	\$400		\$2,588	,	\$27	\$104		\$70	\$69
FL	Marion Co.	\$2,136			\$640			, .		+ ,3	\$137	· ·	, , , , ,		7.5	7-3
	Martin Co.	\$4,786			72.0			\$973	\$280	\$973	¥ · - ·		\$136	\$274		
	Nassau Co.	\$1,014						70.0	7_00	70.0	\$44		\$31	\$56		
	Monroe Co.	\$1,703						\$340	\$242		\$105	\$105	\$150		\$64	\$64
FL	Orange Co.	\$8,720				\$1,095	\$2,487	ΨΟ 10	Ψ <u>-</u> . <u>L</u>	\$2,828	\$165	Ψ.00	\$70		ΨΟΙ	ΨΟΙ
	Osceola Co.	\$4,087				Ψ1,000	Ψ=, 101			\$2,828	ψ.00		ψ, σ			
	C C C C C C C C C C C C C C C C C C C	ψ=,001	ψ-1,007	Ψ1,200	<u> </u>					Ψ2,020					1	

Single-Family (3-bedroom, 2.000 sq. ft, detached unit)

							ched unit									
State	Jurisdiction	Total	Non-Util	Road	Drain	Water	Sewer	Park	Library	School	Fire	EMS	Police	GenGovt	S Waste	Other
	<u> </u>			40.000					A . = .	*	A			*		
	Palm Beach Co.	\$6,906						\$1,161	\$174	\$1,260	\$427		\$115	\$166		
	Pasco Co.	\$4,231		\$2,167		\$539	\$1,525									
	Pinellas Co.	\$1,632		\$1,632												
	Polk Co.	\$2,542		\$582						\$1,607		\$49	\$152			\$152
	Sarasota Co.	\$6,454		\$1,630		\$2,720	\$1,642	\$462								<u> </u>
	Seminole Co.	\$2,669		\$1,059					\$54		\$172					ļ
	St. Johns Co.	\$4,647		\$1,231				\$467		\$2,630	\$74	\$17	\$42	\$186		ļ
	St. Lucie Co.	\$3,556		\$1,626				\$403	\$161	\$800	\$258			\$308		<u> </u>
	Volusia Co.	\$2,931		\$1,184				\$442		\$1,139	\$166					<u></u>
FL	Walton Co.	\$1,900				\$1,900										·
AR	Bentonville	\$3,598	\$504			\$1,371	\$1,723				\$504					
^ 7		00.507	Φ0.507	04.46 =				Φ=0.4	Фосо		1		# 460	000		
	Apache Junction	\$2,527		\$1,485		AO 0 40	04.057	\$564	\$262		0 405		\$133	\$83		
	Chandler	\$7,009		\$1,537		\$2,348	\$1,857	\$696	\$70		\$105		\$159	\$237		-
	Peoria	\$11,910		\$4,052		\$3,625	\$1,831	\$1,506			\$168		\$182	\$546	.	
	Phoenix	\$11,502		\$3,755	\$252	\$3,551	\$1,836	\$1,472	\$191		\$146		\$96	\$79	\$124	
ΑZ	Scottsdale	\$6,670				\$4,314	\$2,356									L
						1			1					1	1	
	Bakersfield	\$8,483		\$2,197			\$2,197	\$615		\$3,474						
	Berkeley	\$6,210					\$2,770			\$3,440						ļ
	Chico	\$5,310			\$1,326			\$2,133			\$92		\$16	\$97		ļ
	Chula Vista		\$10,120	\$5,920	\$388		\$2,220			\$3,440					\$372	<u> </u>
	Clovis	\$11,363				\$2,655	\$2,655	\$575		\$5,004	\$265				\$210	
	Concord	\$9,960						\$3,208		\$2,970						\$1,891
	Costa Mesa	\$13,157	\$10,797	\$1,490		\$1,180	\$1,180	\$5,482		\$3,312	\$513					<u> </u>
CA	Davis	\$5,943	\$3,417			\$2,526		\$3,417								
CA	Del Mar	\$12,232				\$4,055	\$2,797	\$700								\$4,680
CA	Escondido	\$17,901	\$11,091	\$2,193	\$908	\$3,510	\$3,300	\$1,098		\$3,440				\$1,582		\$1,870
CA	Eureka	\$3,440	\$3,440							\$3,440						1
CA	Fairfield	\$18,057	\$7,369	\$2,064		\$4,345	\$6,343	\$2,105						\$3,200		1
CA	Fremont	\$10,037	\$10,037	\$1,614				\$3,407		\$3,690	\$232					\$1,094
CA	Glendale	\$3,440	\$3,440							\$3,440						
CA	Hayward	\$3,440	\$3,440							\$3,440						
	Hemet City	\$6,650	\$6,650	\$6,650												I
	Huntington	\$7,560		·				\$3,120	\$1,000	\$3,440						
	Lancaster	\$6,686			\$2,246			\$1,000		\$3,440						
CA	Lodi	\$10,038		\$1,360	\$1,908	\$1,423	\$265	\$2,958			\$135		\$283	\$1,708		·
	Long Beach	\$7,279		\$1,125				\$2,680		\$3,474				. , -		
	Merced	\$5,999		\$1,239				\$680		\$3,474	\$216		\$390			
	Napa		\$14,626					\$1,003		\$3,440	\$216			\$849	\$5,460	

Single-Family (3-bedroom, 2,000 sq. ft. detached unit)

04.4			amily (3-									=140	I - "		0.147	0.1
State	Jurisdiction	I otal	Non-Util	Road	Drain	Water	Sewer	Park	Library	School	Fire	EMS	Police	GenGovt	S Waste	Other
	0-1-11	₾ 0 474	ФО 4 7 4							ФО 4 7 4			1		1	
	Oakland	\$3,474	T -)					#0.000		\$3,474						
	Oceanside		\$8,809	\$1,848			#4.000	\$2,200		\$4,761				#750		
	Pasadena		\$4,248	# 0.007			\$1,300	00.074		\$3,492				\$756		
	Petaluma		\$12,200		A 000		A4 000	\$3,974		\$3,492	004			\$1,727		0.100
	Salinas		\$10,695		\$960		\$1,990	\$1,644		\$6,507	\$21				<u>Фо</u> 000	\$193
	San Bernadino		\$6,240			ΦE 40E	Φο οοο	00.047	#4.000	\$3,440	00.044				\$2,800	0000
	San Diego		\$13,696	\$4,023		\$5,425	\$6,998	\$3,017	\$1,006		\$2,011					\$200
	San Francisco		\$3,096		4		.			\$3,096						4
	Santa Ana		\$16,681		\$964		\$1,830	\$2,610		\$3,474	\$792				\$2,530	\$2,890
	Contra Costa Co.		\$3,133							_						
	El Dorado Co.		\$10,195	\$3,263				\$2,643		\$3,474	\$590				\$225	
	Placer Co	\$6,122								\$3,474				\$2,648		
	Poway Co		\$5,115		\$1,570	\$2,994	\$2,856	\$2,720								
	Racklin Co		\$8,358					\$711		\$3,474				\$2,648		
CA	Sacramento	\$13,866		\$1,600	\$6,000	\$1,059		\$1,707								
CA	San Diego Co.	\$11,244				\$4,504	\$2,500	\$800		\$3,440						
CA	San Joaquin Co	\$3,699	\$1,659	\$1,659		\$2,040										
CA	San Jose	\$6,900	\$6,900					\$6,900								
CA	San Marcos Co	\$6,876	\$6,876							\$6,876						
			•		•	•	•								•	
CO	Adams Co	\$1,599	\$1,599	\$1,599												
CO	Boulder	\$12,849	\$6,854	\$1,683		\$4,855	\$1,140	\$1,908	\$322	\$1,900	\$177		\$213	\$222		\$429
CO	Colorado Springs	\$7,667	\$3,155		\$1,604	\$3,774	\$738	\$834		\$717						
	Denver	\$6,430				\$1,285	\$5,145	·		·						
	Eagle Co	\$3,433		\$1,600		. ,	. ,			\$1,833						
	Ft Collins	\$13,760			\$1,030	\$6,220	\$1,030	\$2,701	\$453	. ,	\$163		\$112	\$207		\$200
	Loveland	\$9,462		\$2,962	\$395	\$3,030	+ /	\$2,308	\$228		\$403		\$136	T -		,
	Larimer Co	\$3,172			****	+ -,		\$1,259	¥		¥		7.00			
	Jefferson Co	\$1,426						Ψ.,_σσ								
	Weld Co	\$1,955														
	Windson Co	\$1,993		\$1,993												
	Williadolf Go	Ψ1,000	ψ1,000	Ψ1,000							L				ı	
GΔ	Alpharetta	\$1,676	\$1,676	\$1,131	J	1	J	\$545		J			<u> </u>		1	
	Atlanta	\$1,997		\$987				\$410	\$453		\$114		\$33			
	Canton		\$1,031	φ307				\$1,031	ψ 4 33		φ11 4		φοο			
	Forsyth Co.	\$1,031						\$1,031								
GA	roisytti Cu.	φ1,031	φ1,031					φ1,031								
	Chardon	¢2.245	l		J	1	¢2 24 <i>E</i>	1	1	J	ı		<u> </u>		1	1
UH	Chardon	\$3,215					\$3,215									
Н	Honolulu	\$1,836	\$1,836	\$1,836	I	1	I			ı	1		1 1		1	
П	HOHOIUIU	Ф1,030	Ф1,030	Ф1,030												

Single-Family (3-bedroom, 2.000 sq. ft, detached unit)

							ched unit									
State	Jurisdiction	Total	Non-Util	Road	Drain	Water	Sewer	Park	Library	School	Fire	EMS	Police	GenGovt	S Waste	Other
ID	Boisie	\$2,015	\$2,015	\$1,294				\$721								
ID	Post Falls	\$4,901	\$1,025	\$287		\$1,616	\$2,260	\$650					\$88			
							•	•								
IA	West Des Moines	\$450	\$450					\$450								
	•									<u> </u>	II.					
IL	DuPage	\$683	\$683	\$683												
								· ·		<u> </u>	II.					
KY	Lexington-Fayette	\$2,701	\$1,563	\$1,448			\$1,138	\$115								
	, ,		. ,	. ,			· · · ·	· · ·					!	·		
KS	Overland Park	\$1,750	\$1,750	\$1,750												
	Anne Arundel Co	\$3,879		\$841						\$3,038						
MD	Calvert Co		\$3,950	***				\$600		\$3,000					\$350	
MD	Caroline Co	\$750						****		\$750					4	
MD	Carroll Co	\$4,487	\$4,487					\$464		\$4,023						
	Charles Co	\$5,000						ψ.σ.		\$5,000						
	Frederick Co		\$3,000							\$3,000						
	Howard Co	\$1,440		\$1,440						φο,σσσ						
	Montgomery Co	\$1,749		\$1,749												
MD	Prince Georges Co		\$2,500	Ψ1,7 10						\$2,500						
	Queen Anne's Co	\$2,788							\$453		\$55					
	St Mary's Co	\$2,000		\$200				\$300	ψ100	\$1,500	ΨΟΟ					
1415	ot Mary 6 66	Ψ2,000	Ψ2,000	ΨΖΟΟ				ΨΟΟΟ		Ψ1,000						
МТ	Bozman	\$6,560	\$2,208	\$1,592		\$1 919	\$2,433		\$453		\$163					
1011	DOZINAN	ψ0,000	ΨΖ,ΖΟΟ	Ψ1,002		Ψ1,515	Ψ2,400	ļ	Ψ-ισσ	-	Ψ100					
NC	Cary	\$7,554	\$2,535	\$2,535		\$1 Q16	\$3,103									
110	Oary	Ψ1,00+	ΨΖ,000	ΨΖ,000		ψ1,310	ψ5,105				i					
NH	Concord	\$3,290	\$3.200	\$1,330				\$620						\$1,340		
1411	Concord	ψ0,200	ψ0,200	ψ1,000				ΨΟΖΟ						ψ1,040		
NM	Albuquerque	\$2,619				\$1,419	\$1,200									
	Bernalillo Co		\$6,673	\$2,562	\$2,190	ψ1,+10	Ψ1,200	\$671	\$453		\$363					\$434
	Rio Rancho	\$5,941	\$3,351	\$1,547	ΨΖ,130	\$1,300	\$1,290	\$976	\$453		\$174		\$174			\$27
	Santa Fe	\$2,945	\$631	\$181		\$2,013	\$301	\$450	ψτου		Ψ17-		Ψ17-			ΨΖΙ
INIVI	Odrita i e	Ψ2,343	ψυστ	ψισι		ΨΖ,010	ΨΟΟΙ	Ψτου			i					
NIV	Las Vegas	\$1,776	\$576				\$1,200	\$576								
	Reno	\$4,908					\$2,225	\$1,000								
1117	IVELIO	ψ+,500	ΨΖ,003	ψ1,003			ψΖ,ΖΖΌ	ψ1,000		<u> </u>			<u> </u>			
OP	Eugene	\$2,762	\$2,127	\$721	\$512		\$634	\$894		<u> </u>	I			J		
	Gresham	\$1,607	\$1,607	\$1,607	ψυιΖ		ψ034	ψ054								
OK	Gicoliaili	φ1,007	φ1,007	φ1,007												
90	Beaufort Co.	\$214	\$214				Ī	I		I	\$214			J	Ī	
	Hilton Head	\$816	\$816	\$816							φ214					
50	I III.OII I IEau	ψυτυ	ψΟ1Ο	ψΟΙΟ												

Single-Family (3-bedroom, 2.000 sq. ft, detached unit)

					2,000 sq											
State	Jurisdiction	Total	Non-Util	Road	Drain	Water	Sewer	Park	Library	School	Fire	EMS	Police	GenGovt	S Waste	Other
TN	Franklin	\$425	\$425	\$425												
TN	LaVergne	\$3,657	\$1,195	\$884		\$587	\$1,875	\$311								
TN	Smyna	\$2,302	\$2,302	\$1,105				\$469	\$453		\$275					
TX	Colleville	\$3,831	\$1,775	\$1,775		\$2,056										
TX	College Station	\$556	\$556					\$556								
WA	Bothell	\$4,908	\$2,915	\$1,570		\$1,400	\$593	\$1,345								
WA	Kirkman	\$4,353	\$884	\$884		\$1,758	\$1,711									
											•					
Natio	nal Average	\$5,313	\$4,078	\$1,770	\$1,356	\$2,156	\$2,011	\$1,246	\$313	\$2,715	\$244	\$45	\$114	\$635	\$1,124	\$870
Samp	ole Size	152	144	109	17	50	56	85	26		51	11	36	32	11	17
AZ	State Average	\$7,924	\$4,475	\$2,707	\$252	\$3,460	\$1,970	\$1,060	\$174	n/a	\$140	n/a	\$143	\$236	\$124	n/a
CA	State Average	\$9,224	\$7,263	\$2,447	\$1,808	\$2,976	\$2,794	\$2,337	\$1,003	\$3,742	\$462	n/a	\$230	\$1,691	\$1,933	\$1,831
CO	State Average	\$5,795	\$3,653	\$1,864	\$1,010	\$3,833	\$2,013	\$1,802	\$334	\$1,483	\$248	n/a	\$154	\$215	n/a	\$315
FL	State Average	\$3,921	\$3,217	\$1,630	\$400	\$1,206	\$1,593	\$569	\$157	\$1,756	\$167	\$45	\$91	\$149	\$98	\$148
GA	State Average	\$1,434	\$1,434	\$1,059	n/a	n/a	n/a	\$754	\$453	n/a	\$114	n/a	\$33	n/a	n/a	n/a
ID	State Average	\$3,458	\$1,520	\$791	n/a	\$1,616	\$2,260	\$686	n/a	n/a	n/a	n/a	\$88	n/a	n/a	n/a
MD	State Average	\$2,868	\$2,868	\$1,058	n/a	n/a	n/a	\$455	\$453	\$2,788	\$55	n/a	n/a	n/a	\$350	n/a
NM	State Average	\$4,545	\$3,552	\$1,430	\$2,190	\$1,577	\$930	\$699	\$453	n/a	\$269	n/a	\$174	n/a	n/a	\$231
NV	State Average	\$3,342	\$1,630	\$1,683	n/a	n/a	\$1,713	\$788	n/a	n/a	n/a	n/a	n/a	n/a	n/a	n/a
OR	State Average	\$2,184	\$1,867	\$1,164	\$512	n/a	\$634	\$894	n/a	n/a	n/a	n/a	n/a	n/a	n/a	n/a
SC	State Average	\$515	\$515	\$816	n/a	n/a	n/a	n/a	n/a	n/a	\$214	n/a	n/a	n/a	n/a	n/a
TN	State Average	\$2,128	\$1,307	\$805	n/a	\$587	\$1,875	\$390	\$453	n/a	\$275	n/a	n/a	n/a	n/a	n/a
TX	State Average	\$2,194	\$1,166	\$1,775	n/a	\$2,056	n/a	\$556	n/a	n/a	n/a	n/a	n/a	n/a	n/a	n/a
WA	State Average	\$4,631	\$1,900	\$1,227	n/a	\$1,579	\$1,152	\$1,345	n/a	n/a	n/a	n/a	n/a	n/a	n/a	n/a

State	Jurisdiction		Non-Util	Road				Park	Lihrary	School	Fire	EMS	Police	GenGovt	S Waste	Other
Otate	Julisuiction	Total	NOII-Otti	Noau	Diani	Water	OCWCI	I air	Library	Octiool	1116	LIVIO	1 Olice	Deliouvi	O Waste	Other
FI	Altamonte Springs	\$945	\$945	\$488				\$244	\$91		\$92		\$30			
	Apopka	\$6,777		\$669		\$1,502	\$2,458	\$241	ΨΟΊ	\$1,907	ΨΟΣ		ΨΟΟ			
	Auberndale	\$2,888	\$464	ΨΟΟΟ		\$724	\$1,700	\$300		ψ1,001	\$56	\$25	\$83			
	Boca Raton	\$3,645		\$2,526		Ψ. Ξ .	ψ1,100	\$399		\$577	ΨΟΟ	ΨΞΟ	ΨΟΟ	\$143		
	Boynton Beach	\$4,964		\$2,526		\$1,120	\$199	\$399		\$577				\$143		
	Bradenton	\$1,258	+ • , • · · ·	+-,		\$741	\$517	****		4				4		
	Brooksville		\$1,975	\$759			* -	\$79		\$907	\$39		\$70	\$121		
	Castleberry	\$123	\$123	\$123									·	·		
	Clearwater	\$2,566		\$986		\$480	\$900	\$200								
	Cocoa	\$1,933	\$433	\$406		\$750	\$750	·					\$27			
	Delray Beach		\$1,613	\$1,155			·	\$130		\$276				\$52		
	Davie	\$1,720		. ,				\$288		\$1,338	\$27		\$67			
FL	Fernandina Bch	\$605	\$605	\$490						·	\$39		\$25	\$51		
FL	Fort Myers	\$6,214	\$2,716	\$1,738		\$1,774	\$1,724			\$712	\$244	\$22				
	Lake Mary	\$6,232	\$2,796	\$847		\$937	\$2,499	\$335	\$54	\$1,384	\$60		\$90	\$26		
FL	Kissimmee	\$0														
FL	Leesburg	\$2,051	\$789	\$789		\$196	\$1,066									
	Orlando	\$2,678	\$2,678	\$771						\$1,907						
FL	Palm Beach Gdns	\$5,961	\$5,961	\$3,235				\$1,714	\$148	\$558	\$137		\$47	\$122		
FL	Tampa	\$744	\$744	\$744												
FL	Winter Springs		\$1,755	\$1,064						\$490	\$129		\$72			
FL	Brevard Co.	\$936		\$535							\$47	\$47	\$27		\$160	\$120
FL	Broward Co.	\$1,864	\$1,864					\$288		\$1,338						\$238
	Charlotte Co.	\$1,981		\$1,136				\$402	\$123		\$91	\$11	\$65	\$153		
	Citrus Co.	\$1,520		\$742				\$91	\$100		\$129	\$13	\$112	\$168		
FL	Collier Co.	\$6,092		\$3,429				\$1,061	\$214		\$150	\$104	\$118	\$109		\$80
FL	Dade Co.	\$3,970		\$960				\$642		\$2,081	\$187		\$101			
	Escambia Co.	\$0														
	Flagler Co.	\$311	\$311	\$311												
	Hernando Co.	\$2,139		\$759				\$79		\$907	\$74		\$92	\$121		
	Hillsborough Co.	\$3,232	\$1,217	\$893			\$1,340	\$210		\$66	\$49					
	Indian River Co.	\$3,442	\$830	\$830		\$1,246	\$1,366									
FL	Lake Co.	\$67	\$67								\$67					
FL	Lee Co.	\$5,599		\$1,726		\$816	\$1,168	\$845		\$707	\$315	\$23				
	Manatee Co.	\$2,716		\$1,525				\$272		\$693		\$18	\$104		\$61	\$43
FL	Marion Co.	\$1,213		\$781	\$317						\$115					
FL	Martin Co.	\$2,413						\$932	\$225	\$904			\$100			
	Nassau Co.	\$662	\$662	\$539							\$51		\$28			
	Monroe Co.	\$1,500		\$430				\$340	\$242		\$105	\$105	\$150		\$64	\$64
	Orange Co.	\$6,654	\$3,670	\$1,439		\$912	\$2,072			\$1,907	\$141		\$182			
FL	Osceola Co.			\$603						\$1,907						

State	Jurisdiction		Non-Util					Park	Library	School	Fire	EMS	Police	GanGay	S Waste	Other
State	Julisuiction	i Otai	NOII-Oth	Noau	Diaiii	Water	Sewei	rain	Library	SCHOOL	1116	LIVIO	FOIICE	Gendovi	o wasie	Other
FI	Palm Beach Co.			\$2,526				\$988	\$148	\$557	\$199	\$15		\$143		
	Pasco Co.			\$1,761				ψθΟΟ	ψ1 4 0	ψυυτ	ψισσ	ΨΙΟ		ψ1 4 3		
	Pinellas Co.	\$986	\$986	\$986												
	Polk Co.	\$677		\$394								\$25	\$129			\$129
	Sarasota Co.		\$1,751	\$1,409		¢1 004	\$1,149	\$342				φΖΟ	ψ129			φ129
	Seminole Co.	\$1,573		\$708		ψ1,304	ψ1,143	ψ042	\$54	\$639	\$172					
	St. Johns Co.	\$1,887		\$834				\$375	Ψ04	\$422	\$59	\$14	\$34	\$149		
	St. Lucie Co.	\$2,420		\$902				\$359	\$144	\$608	\$133	Ψ14	ψ04	\$274		
	Volusia Co.		\$2,420					\$442	ΨΙΉΉ	\$1,139	\$166			Ψ214		
	Walton Co.	\$4,450		φ1,10 4		\$4,450		ψ 44 Ζ		φ1,139	φ100					
	Wallon Co.	φ 4,4 50				ψ 4,4 50										
ΔR	Bentonville	\$1,995	\$373			\$320	\$1,302				\$373					
	Dentonville	ψ1,555	ψυνο			ΨΟΖΟ	ψ1,502				ΨΟΙΟ					
Δ7	Apache Junction	\$2.031	\$2,031	\$1.029				\$542	\$252				\$128	\$80		
	Chandler	\$5,022		\$1,034		\$1,653	\$1,376	\$400	\$58		\$105		\$159	\$237		
	Peoria		\$4,328				\$1,831	\$954	ΨΟΟ		\$106		\$115	\$346		
	Phoenix		\$2,000		\$50			\$559	\$89		\$99		\$40	\$36		
	Scottsdale	\$5,515		Ψ1,127	\$302		\$2,150	ψοσσ	ΨΟΟ		ψυυ		Ψτο	ΨΟΟ		
/ \Z	Ocottodale	ψ0,010	Ψ002	ļ	ΨΟΟΖ	ψ0,000	Ψ2,100									
CA	Bakersfield	\$4 016	\$4,016	\$1 471				\$615		\$1,930						
	Berkeley	\$1,259		Ψ.,			\$1,259	ΨΟΙΟ		Ψ1,000						
	Chico		\$3,023	\$1 164			ψ1,200	\$1,859								
	Chula Vista		\$6,127		\$388		\$1,665	ψ1,000		\$1,911					\$276	
	Clovis		\$3,720	ψ0,002	ψοσο	\$2,655		\$575		\$2,780	\$265				\$100	
	Concord		\$5,146	\$1 324		Ψ2,000	Ψ2,000	\$2,172		\$1,650	ΨΞΟΟ				Ψ.00	
	Costa Mesa		\$8,220			\$1 180	\$1,180			\$1,840	\$285					
	Davis	\$4,183		Ψ.,=σσ		\$1,575	ψ 1,100	\$2,608		ψ.,σ.σ	Ψ_00					
	Del Mar	\$0				ψ.,σ.σ		Ψ=,σσσ								
	Escondido		\$6,057	\$1,314	\$363	\$2.340	\$2,205	\$1.098		\$1,700				\$1,582		
	Eureka		\$4,296	* ·,• · ·	7000	+=,	* -,	+ 1,000		\$1,700				\$2,596		
	Fairfield		\$3,195	\$1.507		\$2.826	\$3,966	\$1.688		4 1,100				+ =,===		
	Fremont		\$3,718			+ /	+ - ,	+ /		\$1,620	\$202					\$649
	Glendale		\$1,700	Ŧ ,						\$1,700	* -					*
	Hayward		\$1,700							\$1,700						
	Hemet City	\$0								4 1,1 00						
	Huntington		\$3,497					\$1,797	varies	\$1,700						
	Lancaster		\$1,700					+ · , · · ·		\$1,700						
	Lodi		\$5,051	\$1,333		\$1,394	\$260	\$2,115		Ţ · ,. 00	\$133		\$250	\$1,221		
	Long Beach		\$5,125	\$1,125		¥ .,co i	Ψ=30	\$2,070		\$1,930	ψ.50		+=30	¥ · ,== ·		
	Merced		\$3,759	\$816				\$536		\$1,930	\$170		\$307			
			\$11,461					\$639		\$1,700	\$337		4551	\$849	\$5,460	

			mily (2-b													
State	Jurisdiction	Total	Non-Util	Road	Drain	Water	Sewer	Park	Library	School	Fire	EMS	Police	GenGovt	S Waste	Other
CA	Oakland	\$1,930								\$1,930						
CA	Oceanside		\$4,984	\$139				\$2,200		\$2,645						
CA	Pasadena	\$3,671	\$2,696				\$975			\$1,940				\$756		
CA	Petaluma	\$7,801	\$7,801	\$1,885				\$2,249		\$1,940				\$1,727		
CA	Salinas	\$7,904		\$822	\$640		\$1,327	\$1,096		\$3,615	\$18					\$386
CA	San Bernadino	\$4,500								\$1,700					\$2,800	
CA	San Diego	\$21,364		\$2,816		\$5,425	\$6,998	\$2,113	\$704	\$1,700	\$1,408					\$200
CA	San Francisco	\$1,720	\$1,720							\$1,720						
CA	Santa Ana	\$10,905	\$9,633	\$2,261	\$482		\$1,273	\$1,945		\$1,930	\$440				\$1,130	\$1,445
CA	Contra Costa Co.	\$2,603	\$2,603	\$2,603												
CA	El Dorado Co.	\$8,010	\$8,010	\$2,724				\$2,541		\$1,930	\$590				\$225	
CA	Placer Co	\$4,578	\$4,578					·		\$1,930				\$2,648		
CA	Poway Co	\$6,244	\$3,888	\$528	\$1,260		\$2,356	\$2,100								
	Racklin Co	\$6,107		\$960				\$569		\$1,930				\$2,648		
CA	Sacramento	\$7,012		\$634	\$2,500	\$216	\$2,625	\$1,037		,						
CA	San Diego Co.	\$2,500			. ,		. ,	\$800		\$1,700						
	San Joaquin Co		\$1,088	\$1,088		\$817		7		7 /						
CA	San Jose	\$5,800		+ 1,000		****		\$5,800								
CA	San Marcos Co	\$3,820						40,000		\$3,820						
0, (Can marcoc Co	ψ0,020	ψ0,020							ψ0,020						
СО	Adams Co	\$983	\$983	\$983												
	Boulder	\$8,883		\$1,016		\$3,884	\$912	\$1,272	\$221	\$950	\$118		\$142	\$143		\$225
CO		\$4,264		+ /	\$535	\$2,151	\$479	\$591	· ·	\$508	•		,	•		-
CO	Denver	\$0			4000	+-,	4 5	4001		4000						
	Eagle Co		\$1,413	\$1,109						\$304						
CO	•	\$8,031	\$4,180		\$223	\$3,021	\$830	\$2,047	\$338	Ψσσ.	\$121		\$83	\$153		
	Loveland	\$7,087		\$1,926	\$160	\$1,926	4000	\$2,308	\$228		\$403		\$136	Ψ.σσ		
	Larimer Co	\$2,145		\$1,326	ψ.σσ	Ψ.,σ=σ		\$819	+		ψ.00		V.00			
	Jefferson Co	\$1,185		\$1,185				ΨΟΙΟ								
	Weld Co	\$1,355		\$1,355												
	Windson Co	\$1,381	\$1,381	\$1,381												
_ 00	TVIII GOOTI GO	ψ1,001	Ψ1,501	ψ1,001	ļ		ļ			L	ļ					
GΔ	Alpharetta	\$1,519	\$1,519	\$1,123				\$396								
	Atlanta	\$1,258		\$470				\$285	\$338		\$114		\$51			
GA	Canton	\$688	\$688	ψ410				\$688	ψυυυ		Ψ114		ψυι			
	Forsyth Co.	\$688						\$688								
GA	ji diayiii 00.	φυοδ	φυσο					φυσο					I			
ΟH	Chardon	\$0			I		I]			ı				J	
ОП	Charuon	φ0														
Ш	Honolulu	\$1 2/LE	\$1,245	\$1 245			I				I					
	ji ioriolulu	φ1,245	φ1,243	φ1,243												

		Multi-Fai														
State	Jurisdiction	Total	Non-Util	Road	Drain	Water	Sewer	Park	Library	School	Fire	EMS	Police	GenGov	S Waste	Other
ID	Boisie	\$1,354	\$1,354	\$781				\$573								
ID	Post Falls	\$1,608	\$1,025	\$287		\$253	\$330	\$650					\$88			
	1									· ·				L. L.	l.	
IA	West Des Moines	\$163	\$163					\$163								
			*	I				*		ı				ı	ı.	
IL	DuPage	\$308	\$308	\$308												
	19-	+	+	+						Į.			L.	Į.	L	
KY	Lexington-Fayette	\$0														
		Ψ-,		ļ									<u> </u>	ļļ		
KS	Overland Park	\$807	\$807	\$807												
	Anne Arundel Co		\$2,100	\$601						\$1,499						
	Calvert Co	\$1,950		ΨΟΟΙ				\$600		\$1,000					\$350	
	Caroline Co	\$0	ψ1,000					ΨΟΟΟ		ψ1,000					φοσσ	
	Carroll Co	\$1,432	\$1,432					\$311		\$1,121						-
	Charles Co	\$0	Ψ1,702					ψΟΤΤ		Ψ1,121						-
	Frederick Co	\$775	\$775							\$775						
	Howard Co	\$960	\$960	\$960						ΨΠΟ						
	Montgomery Co	\$420	\$420	\$420												
	Prince Georges Co	\$700	\$700	φ 4 20						\$700						
	Queen Anne's Co	\$1,640							\$338		\$55					
								<u></u>	φοσο		φυυ					
IVID	St Mary's Co	\$2,000	\$2,000	\$200				\$300		\$1,500						
NAT	D	#4 044	Φ4 400	#4.070			# 400		# 000		Ф 7.г					
IVI I	Bozman	\$1,911	\$1,492	\$1,079		\$256	\$163		\$338	ļ	\$75				ļ	
		\$5.040	0.4 ==0	04.550		A4 554	#0.500								1	
NC	Cary	\$5,640	\$1,556	\$1,556		\$1,551	\$2,533									
			* 4 * 004	0004				0.400	1	1				0000	-	
NH	Concord	\$1,931	\$1,931	\$931				\$400						\$600		
	Lau		ı	ı					1						1	
	Albuquerque	\$0														
	Bernalillo Co		\$3,591		\$730			\$423	\$338		\$228					\$273
	Rio Rancho		\$2,069	\$1,034				\$581	\$338		\$103					\$13
NM	Santa Fe	\$0														
										1				1		
	Las Vegas	\$1,520	\$320				\$1,200	\$320								
NV	Reno	\$4,366	\$2,141	\$1,141			\$2,225	\$1,000								
													_			
OR	Eugene		\$1,717	\$505	\$318		\$597	\$894								
OR	Gresham	\$0														
	Beaufort Co.	\$214	\$214								\$214					
SC	Hilton Head	\$635	\$635	\$635												
		4				U		- L	U					<u> </u>		

		Multi-Fa	mily (2-be	earoom,	1,000 sq.	nt. apart	ment)									
State	Jurisdiction	Total	Non-Util	Road	Drain	Water	Sewer	Park	Library	School	Fire	EMS	Police	GenGovt	S Waste	Other
	•	•									•				•	
TN	Franklin	\$352	\$352	\$352												
TN	LaVergne	\$3,251	\$789	\$543		\$587	\$1,875	\$246								
TN	Smyna	\$1,558	\$1,558	\$672				\$345	\$338		\$203					
TX	Colleville	\$1,650	\$1,230	\$1,230		\$420										
TX	College Station	\$452	\$452					\$452								
WA	Bothell	\$2,899	\$1,781	\$1,019		\$1,019		\$762								
WA	Kirkman	\$1,011	\$543	\$543		\$234	\$234									
	•	•			•	•	•			•		•			•	
Natio	nal Average	\$3,125	\$2,530	\$1,158	\$591	\$1,491	\$1,524	\$958	\$223	\$1,409	\$181	\$35	\$99		\$1,063	\$297
Samp	ole Size	149	134	103	14	40	44	80	25	66	51	12	33	31	10	13
ΑZ	State Average	\$4,934	\$2,131	\$1,499	\$176	\$1,844	\$1,661	\$614	\$133		\$103	n/a	\$111	\$175	n/a	n/a
CA	State Average	\$5,430		\$1,524	\$939	\$2,047	\$2,211	\$1,877	\$704	\$1,997	\$385	n/a	\$279		\$1,665	\$670
CO	State Average	\$3,339	\$2,352	\$1,277	\$306	\$2,746	\$740	\$1,407	\$262	\$587	\$214	n/a	\$120	\$148	n/a	\$225
FL	State Average	\$2,556		\$1,111	\$317	\$1,215	\$1,351	\$444	\$137	\$944	\$114	\$35	\$80	\$129	\$95	\$112
GA	State Average	\$1,038	\$1,038	\$797	n/a	n/a	n/a	\$514	\$338	n/a	\$114	n/a	\$51	n/a	n/a	n/a
ID	State Average	\$1,481	\$1,190	\$534	n/a	\$253	\$330	\$612	n/a	n/a	n/a	n/a	\$88	n/a	n/a	n/a
MD	State Average	\$1,089	\$1,331	\$545	n/a	n/a	n/a	\$404	\$338	\$1,120	\$55	n/a	n/a	n/a	\$350	n/a
NM	State Average	\$1,415		\$1,317	\$730	n/a	n/a	\$502	\$338	n/a	\$166	n/a	n/a	n/a	n/a	\$143
NV	State Average	\$2,943	\$1,231	\$1,141	n/a	n/a	\$1,713	\$660	n/a	n/a	n/a	n/a	n/a	n/a	n/a	n/a
OR	State Average	\$1,157	\$1,717	\$505	\$318	n/a	\$597	\$894	n/a	n/a	n/a	n/a	n/a	n/a	n/a	n/a
SC	State Average	\$424		\$635	n/a	n/a	n/a	n/a	n/a	n/a	\$214	n/a	n/a	n/a	n/a	n/a
TN	State Average	\$1,720		\$522	n/a	\$587	\$1,875	\$296	\$338	n/a	\$203	n/a	n/a	n/a	n/a	n/a
TX	State Average	\$1,051	\$841	\$1,230	n/a	\$420	n/a	\$452	n/a	n/a	n/a	n/a	n/a	n/a	n/a	n/a
WA	State Average	\$1,955	\$1,162	\$781	n/a	\$627	\$167	\$762	n/a	n/a	n/a	n/a	n/a	n/a	n/a	n/a

State	Jurisdiction					Water				School	Fire	EMS	Police	GenGov	S Waste	Other
Otate	Julisaiction	lotai	14011-0til	Noau	Diani	Water	OCWEI	I ai K	Library	OCHOOL	THE	LIVIO	1 Olice	Gendovi	O Waste	Other
FI	Altamonte Springs	\$3 374	\$3 374	\$2,879							\$191		\$304	1		
	Apopka			\$3,014							ΨΙΟΙ		ΨΟΟΙ	1		
	Auberndale		\$262			\$716	\$1,808				\$96	\$24	\$142	,		
	Boca Raton			\$3,803		Ψίιο	ψ1,000				ΨΟΟ	Ψ= 1	Ψ. 12	\$214		
	Boynton Beach			\$3,803										\$214		
	Bradenton	\$0		+ + + + + + + + + + + + + + + + + + +												
	Brooksville			\$2,401									\$170	\$224		
	Castleberry		\$529										·			
	Clearwater	\$0		·												
	Cocoa			\$1,774									\$90)		
	Delray Beach			\$2,221										\$131		
	Davie		\$346								\$52		\$294			
FL	Fernandina Bch			\$1,942							\$65		\$47			
FL	Fort Myers	\$8,675	\$4,536	\$3,985		\$2,173	\$1,966				\$497	\$54				
	Lake Mary			\$2,189							\$36		\$56	\$17		
	Kissimmee	\$0		·												
FL	Leesburg	\$0														
	Orlando			\$3,484												
FL	Palm Beach Gdns			\$5,905							\$420		\$211	\$122		
	Tampa			\$4,852												
FL	Winter Springs	\$3,108	\$3,108	\$2,658							\$320		\$130)		
FL	Brevard Co.			\$1,146								\$167			varies	
	Broward Co.		\$970													\$970
	Charlotte Co.			\$2,763							\$103	\$12				
	Citrus Co.			\$1,572							\$465	\$25	\$414			
	Collier Co.		\$9,351								\$300	\$197	\$1,092	\$184		\$50
	Dade Co.		\$2,659	\$2,221							\$291		\$147	'		
	Escambia Co.	\$0														
	Flagler Co.			\$1,443												
	Hernando Co.			\$2,401							\$135		\$170	\$224		
	Hillsborough Co.	\$3,393	\$3,393	\$3,371							\$22					
	Indian River Co.			\$1,913												
	Lake Co.	\$55									\$55					
	Lee Co.			\$4,064							\$732	\$48				
	Manatee Co.		\$9,650										\$220)	\$450	\$340
	Marion Co.		\$2,731						ļ		\$263			1		
	Martin Co.		\$5,771											\$1,533		
	Nassau Co.			\$2,135							\$65		\$47			
	Monroe Co.		\$2,222						ļ		\$64	\$64	\$112		\$54	\$54
	Orange Co.	\$7,283	\$7,283								\$255		\$243	3		
FL	Osceola Co.			\$4,981												

C4-4-	lumin dintinu			Dood						Cabaal	Fine.	EMC	Dalias	CanCaud	CMasta	Othor
State	Jurisdiction	lotai	Non-Util	Road	Drain	water	Sewer	Park	Library	School	Fire	EMS	Police	GenGovi	S Waste	Otner
Е	Palm Beach Co.		1	\$3,803		l			l	1	\$190		\$226	\$214	1	
	Pasco Co.			\$2,960							\$190		\$220	Φ 214		
		<u></u>	ФО 700													
	Pinellas Co.		\$2,723									ФО 4				
	Polk Co. Sarasota Co.			\$506 \$6,212		CO40	# 400					\$24				
						\$819	\$493				#400					
	Seminole Co.			\$5,140							\$160	Ф 40	#400	\ \		
	St. Johns Co.			\$1,775							\$210	\$48	\$199			
	St. Lucie Co.			\$1,806							\$125			\$446		
	Volusia Co.			\$4,660							\$48					
FL	Walton Co.	\$0														
AR	Bentonville	\$950	\$455			\$219	\$276				\$455					
7111	Bornorivino	ΨΟΟΟ	Ψ100			ΨΖΙΟ	ΨΖΙΟ			<u> </u>	ψ100					
AZ	Apache Junction	\$4,387	\$4,387	\$3,859									\$325	\$203		1
	Chandler			\$3,970		\$340	\$327				\$30		\$50			
	Peoria			\$10,266			\$6,103				\$110		\$978			
	Phoenix			\$8,637			\$2,038		\$7		\$99		\$62			
	Scottsdale	\$555		. ,	\$555		. ,									
	Bakersfield		\$817							\$310						
	Berkeley		\$5,280				\$130			\$280						\$5,000
CA	Chico	\$7,870	\$7,870	\$7,770							\$80		\$20)		
CA	Chula Vista			\$2,368						\$280					varies	
	Clovis		\$610					\$300		\$310						
CA	Concord	\$4,035	\$4,035	\$3,400						\$250						\$385
CA	Costa Mesa	\$11,657	\$11,657	\$11,072						\$300	\$285					
CA	Davis	\$498	\$498					\$498								
CA	Del Mar	\$0														
CA	Escondido	\$5,430	\$5,430	\$3,820	\$590					\$280				\$740		
CA	Eureka	\$991	\$991							\$280				\$711		
	Fairfield	\$0														
CA	Fremont	\$7,993	\$7,993	\$7,241						\$330	\$82					\$340
CA	Glendale	\$280	\$280							\$280						
CA	Hayward	\$280	\$280							\$280						
	Hemet City	\$0														
	Huntington	\$280	\$280							\$280						
	Lancaster	\$500	\$500		\$220					\$280						
CA	Lodi	\$7,490	\$7,490	\$2,264	\$2,030			\$758			\$290		\$932	\$1,216		
CA	Long Beach	\$4,060	\$4,060	\$3,750						\$310						
	Merced		\$5,527							\$310	\$131		\$393	3		\$910
CA	Napa	\$280	\$280							\$280						

		Retail (p	ei 1,000	5q. 11., Da	seu on i											
State	Jurisdiction	Total	Non-Util	Road	Drain	Water	Sewer	Park	Library	School	Fire	EMS	Police	GenGov	S Waste	Other
	0-144	<u> </u>	#040	1			1	1		\$310			1		1	
	Oakland Oceanside	\$310		\$2,082						\$310						
	Pasadena		\$2,392				\$2,197			\$310				\$2,680		
	Petaluma			\$2,485			Φ 2,197			\$310				\$2,000		
	II.				\$405					\$330						
CA	Salinas San Bernadino	\$8,955		\$8,220	\$405					\$330					varies	VOr
	San Diego		\$6,482					\$1,861	\$620		\$1,240				varies	var
	San Francisco	\$130						φ1,001	Φ020	\$130	φ1,2 4 0					
				\$5,530						\$130	C440					
	Santa Ana									\$280	\$440					
	Contra Costa Co.			\$5,210						Φ000	# 000				Φ050	
	El Dorado Co.			\$2,795		0.4.400	A4 550			\$280	\$330			0074	\$650	
	Placer Co			\$3,876			\$1,559			\$310	\$250			\$371		
	Poway Co			\$10,566	\$1,260		\$1,178									
	Racklin Co		\$3,120							\$310				\$371		
	Sacramento		\$5,801		\$4,591	\$169	\$560	\$620								
	San Diego Co.	\$280								\$280						
	San Joaquin Co			\$3,710		\$423										
	San Jose	\$0														
CA	San Marcos Co	\$330	\$330							\$330						
	T	1											1	1	1	1
	Adams Co			\$4,264												
	Boulder			\$1,480			\$125				\$150		\$150	\$180		\$460
	Colorado Springs	\$1,417			\$982	\$176	\$259									
	Denver	\$0														
	Eagle Co		\$4,923													
	Ft Collins			\$4,232	\$655	\$1,535	\$396				\$174		\$174			
	Loveland		\$6,071		\$481						\$400		\$120			
	Larimer Co			\$5,829												
CO	Jefferson Co			\$3,100												
	Weld Co			\$5,949												
CO	Windson Co	\$4,984	\$4,984	\$4,984												
GA	Alpharetta			\$3,488				\$14								
	Atlanta			\$1,189				\$584			\$230		\$47			
	Canton	\$173						\$173								
	Forsyth Co.	\$173	\$173					\$173								
		•				u l	Ц	<u> </u>					•		•	
ОН	Chardon	\$0														
	•					u l	Ц	<u> </u>					•		•	
	Honolulu			\$4,053									1		1	

	1						ı. it. snop			1						
State	Jurisdiction	Total	Non-Util	Road	Drain	Water	Sewer	Park	Library	School	Fire	EMS	Police	GenGovt S	Waste	Other
ID	Boisie	\$3,158	\$3,158	\$3,158												
ID	Post Falls	\$1,659	\$1,136	\$874		\$161	\$362						\$262			
															•	
IA	West Des Moines	\$0														
	П								ı	l l	L.		ı			
IL	DuPage	\$822	\$822	\$822												
	1 0										I			I		
KY	Lexington-Fayette	\$0														
	, ,									!				ļ		
KS	Overland Park	\$1.167	\$1,167	\$1,167												
	Anne Arundel Co		\$2,230													
	Calvert Co	\$110													\$110	
MD	Caroline Co	\$0													Ψιισ	
	Carroll Co	\$0														
	Charles Co	\$0														
	Frederick Co	\$0														
	Howard Co	\$800		\$800												
	Montgomery Co	\$1,000		\$1,000												
MD	Prince Georges Co	\$0		ψ1,000												
	Queen Anne's Co	\$150									\$150					
	St Mary's Co	\$130	φ150								φ130					
IVID	St Mary S CO	φυ							1				1			
NAT	Damman	ΦE 440	C4747	#4.000		#207				1	¢470					
IVI I	Bozman	\$5,443	\$4,747	\$4,268		\$307	\$389		<u>. </u>	<u> </u>	\$479		<u>. </u>	<u> </u>		
NO	10	Φο οοο	00.005	Φο οοσ		# 005	Фооо			1				-		
NC	Cary	\$3,893	\$2,905	\$2,905		\$385	\$603									
	10	Φο οοοί	#0.000	Φο οοο					1	1			1			
NH	Concord	\$2,890	\$2,890	\$2,890												
	Lan								1	1	ı		1			
	Albuquerque	\$0			*											
	Bernalillo Co		\$5,071		\$1,341						\$892					
	Rio Rancho		\$2,848	\$2,177							\$634					\$37
NM	Santa Fe	\$0														
		, ,														
	Las Vegas	\$500		\$500												
NV	Reno	\$3,089	\$3,067	\$3,067			\$22									
OR	Eugene	\$2,999		\$2,999												
OR	Gresham	\$0														
	Beaufort Co.	\$0				_										
SC	Hilton Head	\$3,317	\$3,317	\$3,317												
	-		ı						•				•			

State Jurisdiction		Non-Util		Drain	Water	Sewer	Park	Library	School	Fire	EMS	Dolino	GenGovt	C Wasta	Other
State Jurisdiction	TOLAI	NOII-Utii	Ruau	Dialli	water	Sewei	Paik	Library	SCHOOL	FIIE	EIVIO	Police	Gendovi	3 Wasie	Other
TN Franklin	#4 202	#4 202	#4 202												
	\$1,302	\$1,302	\$1,302												
TN LaVergne	\$2,355	\$2,355	\$2,355							0000					
TN Smyna	\$1,909	\$1,909	\$1,279							\$630					
<u> </u>		4 I		1							1				
TX Colleville	\$1,026	\$697	\$697		\$329										
TX College Station	\$0														
				-							,				
WA Bothell	\$2,879	\$2,560	\$2,560		\$224	\$95									
WA Kirkman	\$2,075	\$1,520	\$1,520		\$281	\$274									
National Average	\$2,959	\$3,300	\$3,459	\$1,079	\$581	\$1,008	\$519	\$313	\$290	\$271	\$66		\$439	\$316	\$855
Sample Size	149	124	101	13	18	21	10	2	30	47	10	33	28	4	10
AZ State Average	\$7,905	\$5,989	\$6,683	\$318	\$371	\$2,823	\$206	\$7	n/a	\$80	n/a	\$354	\$178	n/a	n/a
CA State Average	\$3,510	\$3,682	\$4,362	\$1,516	\$674	\$1,125	\$807	\$620	\$290	\$348	n/a	\$448	\$1,015	\$650	\$1,659
CO State Average	\$4,222	\$4,395	\$4,426	\$706	\$856	\$260	n/a	n/a	n/a	\$241	n/a	\$148	\$188	n/a	\$460
FL State Average	\$3,071	\$3,320	\$3,252	\$841	\$1,236	\$1,422	n/a	n/a	n/a	\$206	\$66	\$227	\$320	\$252	\$354
GA State Average	\$1,474	\$1,474	\$2,338	n/a	n/a	n/a	\$236	n/a	n/a	\$230	n/a	\$47	n/a	n/a	n/a
ID State Average	\$2,409	\$2,147	\$2,016	n/a	\$161	\$362	n/a	n/a	n/a	n/a	n/a	\$262	n/a	n/a	n/a
MD State Average	\$390	\$858	\$1,343	n/a	n/a	n/a	n/a	n/a	n/a	\$150	n/a	n/a	n/a	\$110	n/a
NM State Average	\$1,980	\$3,960	\$2,508	\$1,341	n/a	n/a	n/a	n/a	n/a	\$763	n/a	n/a	n/a	n/a	\$37
NV State Average	\$1,795	\$1,784	\$1,784	n/a	n/a	\$22	n/a	n/a	n/a	n/a	n/a	n/a	n/a	n/a	n/a
OR State Average	\$1,500	\$2,999	\$2,999	n/a	n/a	n/a	n/a	n/a	n/a	n/a	n/a	n/a	n/a	n/a	n/a
SC State Average	\$1,659	\$3,317	\$3,317	n/a	n/a	n/a	n/a	n/a	n/a	n/a	n/a	n/a	n/a	n/a	n/a
TN State Average	\$1,855	\$1,855	\$1,645	n/a	n/a	n/a	n/a	n/a	n/a	\$630	n/a	n/a	n/a	n/a	n/a
TX State Average	\$513	\$697	\$697	n/a	\$329	n/a	n/a	n/a	n/a	n/a	n/a	n/a	n/a	n/a	n/a
WA State Average	\$2,477	\$2,040	\$2,040	n/a	\$253	\$185	n/a	n/a	n/a	n/a	n/a	n/a	n/a	n/a	n/a

State	Jurisdiction	Total	Non-Litil	Road	Drain	Water	Sower	Park	Library	School	Fire	EMS	Police	GenGovi	S Waste	Other
Otate	our isdiction	lotai	NOII-Otti	Noau	Diam	Water	OCWEI	I aik	Library	OCHOOL	THE	LIVIO	1 Olice	Ochoovi	O Waste	Other
FI	Altamonte Springs	\$1 109	\$1 109	\$988							\$74		\$47			
	Apopka			\$1,673							Ψ		Ψ17			
	Auberndale	\$2,168				\$562	\$1,447				\$47	\$44	\$69			
	Boca Raton		\$1,495			Ψ002	Ψ1,111				Ψ.,	Ψ	ΨΟΟ	\$115		
	Boynton Beach		\$1,495											\$115		
	Bradenton	\$0		4 1,000										7.1.5		
	Brooksville		\$1,394	\$1,192									\$87	\$115		
	Castleberry	\$303														
	Clearwater		\$2,471													
	Cocoa		\$1,353										\$16			
	Delray Beach	\$835												\$63		
	Davie	\$346									\$52		\$294			
FL	Fernandina Bch	\$758									\$49		\$35	\$64		
FL	Fort Myers	\$6,708	\$2,569	\$1,976		\$2,173	\$1,966				\$539	\$54				
FL	Lake Mary	\$1,656	\$1,656	\$1,547							\$36		\$56	\$17		
FL	Kissimmee	\$0														
FL	Leesburg	\$363	\$363	\$363												
	Orlando	\$1,313	\$1,313	\$1,313												
FL	Palm Beach Gdns		\$2,563								\$371		\$176	\$118		
	Tampa		\$3,640													
FL	Winter Springs	\$2,997	\$2,997	\$2,547							\$320		\$130			
	Brevard Co.		\$1,356	\$1,337								\$19			varies	
	Broward Co.	\$567														\$567
	Charlotte Co.		\$1,967								\$81	\$9				
	Citrus Co.		\$3,494								\$282	\$27				
	Collier Co.			\$5,450							\$300	\$60	\$1,326	\$56		\$50
	Dade Co.		\$2,324	\$1,938							\$239		\$147			
	Escambia Co.	\$0														
	Flagler Co.	\$800														
	Hernando Co.		\$1,459								\$70		\$82	\$115		
	Hillsborough Co.		\$1,886								\$41					
	Indian River Co.		\$1,550													
	Lake Co.	\$24									\$24					
	Lee Co.		\$2,776								\$423	\$48				
	Manatee Co.		\$1,433										\$110		\$90	\$93
	Marion Co.		\$2,237		\$635						\$100					
	Martin Co.		\$3,950										\$157			
	Nassau Co.		\$818								\$49		\$35			
	Monroe Co.		\$1,774								\$64	\$64	\$112		\$54	\$54
	Orange Co.	\$3,055	\$3,055	\$2,783							\$255		\$17			
FL	Osceola Co.			\$1,808												

Ctoto	luriodiction			Road			1. It. gene			School	Eiro	EMS	Delies	ConCove	C Woote	Othor
State	Jurisdiction	Total	NON-Util	Roau	Drain	water	Sewer	Park	Library	School	Fire	EIVIO	Police	Gendovi	S Waste	Other
Г	Palm Beach Co.	1 1		\$1,380							\$135		\$226	\$115		
	Pasco Co.			\$1,360							\$135		\$220	GII¢		
	Pinellas Co.	\$2,077	\$2,077	\$1,450												
	Polk Co.	\$2,077										\$44				
	Sarasota Co.			\$2,310		\$1,630	\$985					\$44				
	Seminole Co.	\$2,393				\$1,630	\$900				\$72					
	St. Johns Co.	\$2,393									\$89	\$7	\$42	\$227		
				\$664							\$112	Φ1	\$42	\$345		
	St. Lucie Co.	\$1,121												\$345		
	Volusia Co.	\$998		\$950							\$48					
FL	Walton Co.	\$0														
	D 4 111 -	<u> </u>	C C 40			CO40	#070				C C 40		ı			
AR	Bentonville	\$1,144	\$649			\$219	\$276				\$649					
^ 7	A	<u> </u>	#0.070	Φ4 7 00									Фоос	C4.44		
	Apache Junction	\$2,076				00.40	# 007				Φ00		\$226	\$141		
	Chandler	\$3,127		\$2,310		\$340	\$327				\$30		\$50	\$70		
	Peoria	\$6,298			004	\$387	\$763	Φ000	0.40		\$184		\$379	\$598		
	Phoenix	\$11,331		\$8,186	\$81	\$1,704	\$845	\$280	\$18		\$86		\$62	\$69		
AZ	Scottsdale	\$333	\$333		\$333											
	In			· I									ı	1		
	Bakersfield	\$310								\$310						
	Berkeley		\$5,270				\$130			\$270						\$5,000
	Chico	\$1,138		\$1,078							\$50		\$10			
	Chula Vista	\$270								\$270					varies	
	Clovis	\$610						\$300		\$310						
	Concord	\$4,755		\$4,160						\$250						\$345
	Costa Mesa	\$2,629								\$300	\$285					
	Davis	\$498						\$498								
	Del Mar	\$0														
	Escondido		\$2,530		\$590					\$270				\$740		
	Eureka	\$270								\$270						
	Fairfield	\$2,360														
	Fremont	\$4,992								\$330	\$202					\$540
CA	Glendale	\$270								\$270						
	Hayward	\$270	\$270							\$270						
CA	Hemet City	\$0														
	Huntington	\$270	\$270							\$270						
	Lancaster	\$490	\$490		\$220					\$270	İ					
CA	Lodi	\$15,093	\$15,093	\$5,337	\$3,045			\$1,917			\$399		\$1,260	\$3,135		
CA	Long Beach	\$2,810						*		\$310				*		
	Merced	\$4,022								\$310	\$218		\$236			\$910
	Napa	\$270								\$270						

	Office (per 1,										_			
State Jurisdiction	Total Non	-Util Road	Drain	Water	Sewer	Park	Library	School	Fire	EMS	Police	GenGov	S Waste	Other
	1 00101 4	2010			Γ		ı		· · · · · · · · · · · · · · · · · · ·		1	1	ı	
CA Oakland		310						\$310						
CA Oceanside	\$1,143 \$1		3		0000			\$310						
CA Pasadena		310			\$988			\$310						
CA Petaluma		,929 \$2,619						\$310						
CA Salinas		,653 \$1,918	\$405					\$330						
CA San Bernadino		5270				*		\$270					varies	
CA San Diego	\$6,472 \$6					\$1,861	\$620		\$1,240					
CA San Francisco		5240						\$240						
CA Santa Ana		,380 \$3,670						\$270	\$440					
CA Contra Costa Co.	\$3,995 \$3													
CA El Dorado Co.	\$2,975 \$2							\$270					\$200	
CA Placer Co		,344 \$3,276			\$1,559			\$310	\$160			\$598		
CA Poway Co	\$6,004 \$4				\$1,178									
CA Racklin Co	\$3,577 \$3	,577 \$2,669						\$310				\$598		
CA Sacramento	\$4,692 \$3	,963 \$756	\$2,755	\$169	\$560	\$452								
CA San Diego Co.	\$270	270						\$270						
CA San Joaquin Co	\$2,007 \$1	,582 \$1,582)	\$425										
CA San Jose	\$0													
CA San Marcos Co		330						\$330						
		1			I.		l		1					
CO Adams Co	\$2,357 \$2	,357 \$2,357	7											
CO Boulder	\$3,136 \$2	,420 \$1,480)	\$591	\$125				\$150		\$150	\$180		\$460
CO Colorado Springs		982	\$982		\$259									
CO Denver	\$0													
CO Eagle Co		,840 \$1,840)											
CO Ft Collins		,062 \$2,917		\$1,535	\$396				\$174		\$121	\$195		
CO Loveland		,238 \$3,430			, , , , ,				\$400		\$120			
CO Larimer Co		,408 \$2,408							¥ 100		*			
CO Jefferson Co		,080 \$2,080												
CO Weld Co		,461 \$2,46												
CO Windson Co		,509 \$2,509												
CC Williadell CC	Ψ2,000 Ψ2	,000 ψ2,000	′					1			1			
GA Alpharetta	\$1,274 \$1	,274 \$1,260)			\$14								
GA Atlanta		,935 \$1,608				\$241			\$67		\$19	1		
GA Canton		3173	<u>'</u>			\$173			ΨΟΙ		ψιθ			
GA Forsyth Co.		5173				\$173		1			+			
GA [Folsyth Co.	φι/υ ↓	0110	1			φ1/3		1			1			
OH Chardon	\$0													
OTT CITATUOTT	φυ		1					<u> </u>			1	I		
HI Honolulu	\$3.403 ¢3	,403 \$3,403	2											
i ii ji ioriolulu	φυ, 4 υυ φυ	, + 03 \$3,400	<u>'</u>	<u> </u>				1			1	1	l	

_									bullaing							
State	Jurisdiction	Total	Non-Util	Road	Drain	Water	Sewer	Park	Library	School	Fire	EMS	Police	GenGovt S	Waste	Other
ID	Boisie	\$2,772	\$2,772	\$2,772												
ID	Post Falls	\$1,372	\$849	\$616		\$161	\$362						\$233			
		+ /-	*	*		T -	*		1	l I				<u> </u>	ı.	
IA	West Des Moines	\$0														
.,,	Wood Boo Monioo	ΨΟ		ı											J	
IL	DuPage	\$3,992	\$3,992	\$3,992												
_ ''_	Dui age	ψ0,332	ψ0,002	ψ0,332											l	
KV	Lexington-Fayette	\$0													I	
Κī	Lexingion-rayette	φυ														
140	0 . 1 . 1 . 1	Φ 7 00	Φ700	Φ 7 00											1	
	Overland Park	\$700	\$700	\$700												
	Anne Arundel Co	\$896	\$896	\$896												
	Calvert Co	\$110	\$110												\$110	
	Caroline Co	\$0														
	Carroll Co	\$0														
	Charles Co	\$0														
MD	Frederick Co	\$0														
MD	Howard Co	\$800	\$800	\$800												
	Montgomery Co	\$1,000	\$1,000													
MD	Prince Georges Co	\$0	+ /	7 /												
	Queen Anne's Co	\$150	\$150								\$150					
	St Mary's Co	\$0	ψισσ								ψισσ					
IVID	ot Mary 5 CO	ΨΟ													l	
NAT	Bozman	\$3,784	<u></u> ተ2 ለ00	\$2,768		\$307	\$389				\$320				I	
IVII	DUZIIIaII	\$3,704	φ3,000	φ2,700		\$307	Ф 309				φ32U					
NO	0	Ф4 7 00	CO 744	₾ 0 7 44		# 00 <i>E</i>	ФСОО		1						1	
NC	Cary	\$4,729	\$3,741	\$3,741		\$385	\$603									
	10 .		A.	*	1	· · · · · · · · · · · · · · · · · · ·			1	1						
NH	Concord	\$1,100	\$1,100	\$1,100												
			1	1	1	1			1	1						
	Albuquerque	\$0														
	Bernalillo Co		\$4,393		\$805						\$494					
	Rio Rancho		\$2,000	\$1,774							\$196					\$30
NM	Santa Fe	\$0														
			'			'				'	•			•		
NV	Las Vegas	\$500	\$500	\$500												
	Reno	\$1,796					\$22									
	ļ	<i>ϕ</i> . ,	<i>+</i> · ,· · ·	+·,···		ļ.	+		!	<u> </u>			-	<u> </u>		
OR	Eugene	\$857	\$857	\$857												
OP	Gresham	\$0	ψοσι	ψοστ												
UK	Orestiani	φυ							<u> </u>				L			
80	Beaufort Co.	¢Ω	1	1	1	ı	ı		1		1				1	
		\$0	Φ4 000	#4.000					1				1			
SU	Hilton Head	\$1,988	\$1,988	\$1,988					<u> </u>							

01-1-					sea on 13							E140	D. P.		0.14/	011
State	Jurisdiction	Total	Non-Util	Road	Drain	Water	Sewer	Park	Library	School	Fire	EMS	Police	GenGovi	S Waste	Other
			•													
	Franklin	\$1,323	\$1,323	\$1,323												
TN	LaVergne	\$1,305	\$1,305	\$1,305												
TN	Smyna	\$2,005	\$2,005	\$1,626							\$379					<u> </u>
TX	Colleville	\$1,044	\$715	\$715		\$329										·
TX	College Station	\$0														·
WA	Bothell	\$3,719	\$3,400	\$3,400		\$224	\$95									1
WA	Kirkman	\$2,625	\$2,070	\$2,070		\$281	\$274									
		•	•	•	•	•	•	•		•	•	•			•	
Natio	nal Average	\$1,970	\$2,091	\$2,046	\$927	\$761	\$645	\$591	\$319	\$289	\$223	\$38	\$192	\$344	\$114	\$805
	ole Size	149	127	102	13	19	21	10	2	30	47	10	33	26	4	10
		•			•					•						
ΑZ	State Average	\$4,633	\$3,760	\$4,048	\$207	\$810	\$645	\$280	\$18	n/a	\$100	n/a	\$179	\$220	n/a	n/a
CA	State Average	\$2,477	\$2,466	\$2,582	\$1,379	\$1,151	\$883	\$1,006	\$620	\$289	\$369	n/a	\$502	\$1,268	\$200	\$1,699
CO	State Average	\$2,585	\$2,536	\$2,387	\$642	\$767	\$260	n/a	n/a	n/a	\$241	n/a	\$130	\$188	n/a	\$460
FL	State Average	\$1,818	\$1,785	\$1,669	\$635	\$1,455	\$1,466	n/a	n/a	n/a	\$155	\$38	\$165	\$164	\$72	\$191
GA	State Average	\$889	\$889	\$1,434	n/a	n/a	n/a	\$150	n/a	n/a	\$67	n/a	\$19	n/a	n/a	n/a
ID	State Average	\$2,072	\$1,811	\$1,694	n/a	\$161	\$362	n/a	n/a	n/a	n/a	n/a	\$233	n/a	n/a	n/a
MD	State Average	\$269	\$591	\$899	n/a	n/a	n/a	n/a	n/a	n/a	\$150	n/a	n/a	n/a	\$110	n/a
NM	State Average	\$1,598	\$3,197	\$2,434	\$805	n/a	n/a	n/a	n/a	n/a	\$345	n/a	n/a	n/a	n/a	\$30
NV	State Average	\$1,148	\$1,137	\$1,137	n/a	n/a	\$22	n/a	n/a	n/a	n/a	n/a	n/a	n/a	n/a	n/a
OR	State Average	\$428	\$857	\$857	n/a	n/a	n/a	n/a	n/a	n/a	n/a	n/a	n/a	n/a	n/a	n/a
SC	State Average	\$994	\$1,988	\$1,988	n/a	n/a	n/a	n/a	n/a	n/a	n/a	n/a	n/a	n/a	n/a	n/a
TN	State Average	\$1,544	\$1,544	\$1,418	n/a	n/a	n/a	n/a	n/a	n/a	\$379	n/a	n/a	n/a	n/a	n/a
TX	State Average	\$522	\$715	\$715	n/a	\$329	n/a	n/a	n/a	n/a	n/a	n/a	n/a	n/a	n/a	n/a
WA	State Average	\$3,172	\$2,735	\$2,735	n/a	\$253	\$185	n/a	n/a	n/a	n/a	n/a	n/a	n/a	n/a	n/a

	T		a. (po. 1)	000 Sq. 1	., 54554	****	o oqi it		3/							
State	Jurisdiction	Total	Non-Util	Road	Drain	Water	Sewer	Park	Library	School	Fire	EMS	Police	GenGov	S Waste	Other
	1															
	Altamonte Springs	\$563											\$21			
	Apopka	\$940														
	Auberndale	\$436				\$101	\$253				\$31	\$4	\$46			
	Boca Raton	\$848												\$49		
	Boynton Beach	\$848		\$799										\$49		
		\$0														
		\$696											\$44	\$58		
	Castleberry	\$110														
	Clearwater	\$1,061		\$1,061												
FL		\$0														
FL	Delray Beach	\$391	\$391	\$383										\$7		
FL		\$88	\$88								\$41		\$47	'		
FL	Fernandina Bch	\$336	\$336	\$266							\$23		\$17	\$30		
FL	Fort Myers	\$6,062	\$1,923	\$1,731		\$2,173	\$1,966				\$187	\$5				
FL		\$739	\$739	\$630							\$36		\$56	\$17		
FL	Kissimmee	\$0														
FL	Leesburg	\$229	\$229	\$229												
FL	Orlando	\$746	\$746	\$746												
	Palm Beach Gdns			\$1,031							\$95		\$90	\$49		
FL			\$1,400													
FL	Winter Springs	\$2,218									\$320		\$130)		
	Brevard Co.			\$1,010							·		·			
	Broward Co.	\$185														\$185
	Charlotte Co.		\$1,028								\$36	\$5	\$26	\$60		
	Citrus Co.		\$2,143								\$181	\$18				
		\$4,801									\$300	\$41	\$31			\$50
	Dade Co.	\$1,383									\$166	*	\$147			***
	Escambia Co.	\$0		4 1,010							*		*			
	Flagler Co.	\$302		\$302												
	Hernando Co.	\$768									\$72		\$44	\$58		
	Hillsborough Co.	\$782		\$767							\$16		*	***		
	Indian River Co.	\$446									Ψ.υ					
FL		\$10									\$10					
	Lee Co.	\$1,873									\$150	\$4				
	Manatee Co.	\$555									ψισσ	Ψ.	\$30)	\$170	
FL	Marion Co.	\$1,163			\$297						\$57		ΨΟΟ		ψ170	
	Martin Co.		\$1,240		Ψ201						ΨΟ1		\$54	\$214		
	Nassau Co.	\$362									\$23		\$17			
	Monroe Co.	\$661		\$406							\$64	\$64			\$54	\$54
		\$1,882									\$48	ΨΟΤ	\$92		ψΟ Т	ψΟ τ
	Osceola Co.	ψ1,002	Ψ1,002	\$638							Ψ-τΟ		ΨυΖ	-		
		l		ΨΟΟΟ					L				l		<u> </u>	

	T						Juu sq. it.							_		
State	Jurisdiction	Total	Non-Util	Road	Drain	Water	Sewer	Park	Library	School	Fire	EMS	Police	GenGov	S Waste	Other
	T=	1	1						ı	1					1 1	
	Palm Beach Co.			\$799							\$135		\$37	\$49		
	Pasco Co.			\$640												
	Pinellas Co.	\$1,061		\$1,061												
FL	Polk Co.	\$113										\$4				
FL	Sarasota Co.	\$2,063				\$489	\$295									
	Seminole Co.	\$793		\$787							\$6					
	St. Johns Co.	\$1,014									\$39	\$9	\$23			
	St. Lucie Co.	\$598		\$425							\$94			\$79		
	Volusia Co.	\$0														
FL	Walton Co.	\$0														
AR	Bentonville	\$915	\$420			\$219	\$276				\$420					
	Apache Junction		\$1,337										\$157			
ΑZ	Chandler	\$2,487		\$1,670		\$340	\$327				\$30		\$50			
	Peoria	\$3,924	\$3,232	\$2,459		\$387	\$305				\$127		\$234			
AZ	Phoenix	\$4,881	\$3,657	\$3,229	\$81	\$710	\$514	\$162	\$5		\$86		\$62	\$32		
AZ	Scottsdale	\$555	\$555		\$555											
CA	Bakersfield	\$576	\$576	\$266						\$310						
CA	Berkeley	\$2,770	\$2,770							\$270						\$2,500
CA	Chico	\$810	\$810	\$810												
CA	Chula Vista	\$1,158	\$1,158	\$888						\$270					varies	
	Clovis	\$610						\$300		\$310						
		\$3,854								\$250						\$204
CA	Costa Mesa	\$1,681							\$58	\$300	\$285					·
CA	Davis	\$498	\$498					\$498								
	Del Mar	\$0						-								
	Escondido		\$1,970	\$550	\$590					\$270				\$560		
	Eureka	\$700								\$270				\$430		
		\$880								·				·		
		\$2,593							\$58	\$330	\$33					\$220
	Glendale	\$270							, , ,	\$270						
	Hayward	\$270								\$270						
	Hemet City	\$0								,						
		\$270								\$270						
		\$490			\$220					\$270						
	Lodi			\$3,808				\$952	\$58		\$123		\$119	\$1,530		
	Long Beach			\$1,100				+	+50	\$310	Ţ. <u>_</u> _		70	Ţ.,000		
	Merced		\$2,116						\$58		\$87		\$157			\$910
	Napa	\$270							400	\$270	Ψ		7.01		İ	70.0

							υυ sq. π.									
State	Jurisdiction	Total	Non-Util	Road	Drain	Water	Sewer	Park	Library	School	Fire	EMS	Police	GenGov	S Waste	Other
	1				Т		T T				Т			1	ı	
	Oakland	\$310								\$310						
CA	Oceanside	\$726		\$416						\$310						ļ
	Pasadena	\$40								\$40						ļ
CA	Petaluma	\$1,306		\$996						\$310						
	Salinas	\$1,656		\$818	\$508					\$330						ļ
	San Bernadino	\$270								\$270					varies	var
	San Diego	\$2,537		\$988				\$741	\$44	\$270	\$494					ļ
CA	San Francisco	\$220								\$220						<u> </u>
CA	Santa Ana		\$2,578						\$58	\$270	\$440					<u> </u>
CA	Contra Costa Co.	\$2,000														
CA	El Dorado Co.	\$2,248	\$2,248	\$1,240					\$58	\$270	\$330				\$350	
CA	Placer Co	\$5,234	\$2,768	\$1,722		\$915	\$1,551		\$58	\$310	\$380			\$297		
CA	Poway Co	\$4,247		\$1,809	\$1,260		\$1,178									
	Racklin Co	\$1,979								\$310				\$297		
	Sacramento		\$5,347	\$961	\$3,826	\$169	\$560	\$560		·				·		
	San Diego Co.	\$270		*	+ - ,	,	*	*		\$270						
	San Joaquin Co	\$805		\$634		\$171				V V						
	San Jose	\$0		4 00.		¥ · · · ·										
	San Marcos Co	\$330								\$330						
<u> </u>	Carr marcos Co	φοσσ	φοσσ				l.			ΨΟΟΟ						
CO	Adams Co	\$1,552	\$1.552	\$1,552												 I
	Boulder	\$3,136		\$1,480		\$591	\$125				\$150		\$150	\$180		\$460
	Colorado Springs	\$1,417		ψ.,.σσ	\$982	\$176	\$259				ψ.σσ		ψ.σσ	ψ.σσ		Ψ.σσ
	Denver	\$0			Ψ002	Ψιισ	ΨΣου									
	Eagle Co		\$1,166	\$1 166												
	Ft Collins	\$4,141	\$2 210	\$1,279	\$655	\$1,535	\$396				\$48		\$33	\$195		
		\$2,611			\$451	ψ1,000	ψυσυ				\$350		\$60	ψ133		
	Larimer Co	\$1,392			ψ η σι						ψυυ		φου			
	Jefferson Co	\$890		\$890												
	Weld Co		\$1,420													
	Windson Co															
CO	vvindson Co	\$1,448	\$1,448	\$1,448												
	A1.1	Φ000	Φ000	0054				044								
	Alpharetta	\$668		\$654				\$14								
	Atlanta	\$1,305		\$1,075				\$169			\$47		\$14			
	Canton	\$173						\$173								
GA	Forsyth Co.	\$173	\$173					\$173								
	T=: .	1 .	1 1							1						
ОН	Chardon	\$0														
Н	Honolulu	\$2,019	\$2,019	\$2 019						Γ			T 1			
_ '''	i iorioidia	Ψ2,013	Ψ2,013	Ψ2,013						ll			1			

							ou sq. it.									
State	Jurisdiction	Total	Non-Util	Road	Drain	Water	Sewer	Park	Library	School	Fire	EMS	Police	GenGov	S Waste	Other
ID	Boisie	\$1,827	\$1,827	\$1,827												
	Post Falls	\$705		\$174		\$161	\$362						\$8			
		4.00	¥	¥ · · · ·		¥ · · · ·	7		l	l l				l L	Į.	
IA '	West Des Moines	\$0														
.,,	TYOUR DOO MIGHTOO	ΨΟ							l				l	<u> </u>	ļ	
IL	DuPage	\$364	\$364	\$364					1				1			
IL.	Dui age	ψ504	ψ30 4	ψ504					1				1			
IVV	Lovington Fountto	\$0							1	1						1
Νī	Lexington-Fayette	Φυ							<u>. </u>				<u>. </u>	<u> </u>		
140	0 1 10 1	\$4.40 7	04.40 7	A. 107										T T		
	Overland Park	\$1,167														
	Anne Arundel Co	\$391	\$391	\$391											4	
	Calvert Co	\$110	\$110												\$110	
	Caroline Co	\$0														
	Carroll Co	\$0														
MD	Charles Co	\$0														
MD	Frederick Co	\$0														
MD	Howard Co	\$400	\$400	\$400												
	Montgomery Co	\$500	\$500	\$500												
MD	Prince Georges Co	\$0														
	Queen Anne's Co	\$150									\$150					
	St Mary's Co	\$0									Ψίου					
IVID	ot Mary 5 00	ΨΟ							l				l	<u> </u>	ļ	
MT	Bozman	\$2,337	\$1,641	\$1,162		\$307	\$389		1		\$479		1			
IVII	DUZIIIaII	φ2,337	φ1,0 4 1	φ1,102		φ307	φουσ		ļ	ļ	Φ419		ļ		ļ	
NC	Comi	#0.007	\$2,309	\$2,309		\$385	\$603									1
NC	Cary	\$3,297	\$2,309	\$2,309		\$385	\$603									
		# 700	# 700	# 700					1	1			1	1	1	
NH	Concord	\$700	\$700	\$700												
			T	-		1			_	1			_	Г		
	Albuquerque	\$0														
	Bernalillo Co		\$3,387		\$1,341						\$250					
	Rio Rancho		\$1,092	\$961							\$115					\$16
NM	Santa Fe	\$0														
NV	Las Vegas	\$500	\$500	\$500												
	Reno	\$1,067	\$1,045	\$1.045			\$22									
· · · · · · · · · · · · · · · · · · ·		+ /	. ,	. ,			· · · ·							!!	!	
OR	Eugene	\$497	\$497	\$497												
	Gresham	\$0	ψ 107	Ψ107												
	O. O. O. I.	ΨΟ							1				<u> </u>			
SC	Beaufort Co.	\$0	Ι	Ī											ı	
	Hilton Head	\$595	\$595	\$595					-				-			
	I IIIUII HEAU	ΦΟΥΟ	φοθο	φοθο												

	I						ου sq. π.		•							
State	Jurisdiction	Total	Non-Util	Road	Drain	Water	Sewer	Park	Library	School	Fire	EMS	Police	GenGov	S Waste	Other
TN	Franklin	\$668	\$668	\$668												
TN	LaVergne	\$858	\$858	\$858												
TN	Smyna	\$1,222	\$1,222	\$997							\$225					
TX	Colleville	\$1,622	\$1,293	\$1,293		\$329										
TX	College Station	\$0														
			•	•	•		•									
WA	Bothell	\$2,539	\$2,220	\$2,220		\$224	\$95									
WA	Kirkman	\$1,925	\$1,370	\$1,370		\$281	\$274									
	!															
Natio	nal Average	\$1,187	\$1,260	\$1,111	\$1,101	\$509	\$513	\$374	\$51	\$279	\$154	\$17	\$70	\$194	\$171	\$511
Samp	ole Size	149	125	102	13	19	19	10	9	30	44	9	31	27	4	9
			· ·	<u> </u>	· ·	l l	· ·	l l		1				l .	1	
ΑZ	State Average	\$2,637	\$2,120	\$2,110	\$318	\$479	\$382	\$162	\$5	n/a	\$81	n/a	\$126	\$153	n/a	n/a
CA	State Average	\$1,614	\$1,622	\$1,307	\$1,660	\$418	\$1,096	\$610	\$56	\$279	\$271	n/a	\$138	\$623	\$350	\$959
CO	State Average	\$1,743	\$1,609	\$1,375	\$696	\$767	\$260	n/a	n/a	n/a	\$183	n/a	\$81	\$188	n/a	\$460
FL	State Average	\$942	\$951	\$900	\$297	\$921	\$838	n/a	n/a	n/a	\$93	\$17	\$56	\$71	\$112	\$96
GA	State Average	\$580	\$580	\$865	n/a	n/a	n/a	\$132	n/a	n/a	\$47	n/a	\$14	n/a	n/a	n/a
ID	State Average	\$1,266	\$1,005	\$1,001	n/a	\$161	\$362	n/a	n/a	n/a	n/a	n/a	\$8	n/a	n/a	n/a
MD	State Average	\$141	\$310	\$430	n/a	n/a	n/a	n/a	n/a	n/a	\$150	n/a	n/a	n/a	\$110	n/a
NM	State Average	\$1,120	\$2,240	\$1,379	\$1,341	n/a	n/a	n/a	n/a	n/a	\$183	n/a	n/a	n/a	n/a	\$16
NV	State Average	\$784	\$773	\$773	n/a	n/a	\$22	n/a	n/a	n/a	n/a	n/a	n/a	n/a	n/a	n/a
OR	State Average	\$248	\$497	\$497	n/a	n/a	n/a	n/a	n/a	n/a	n/a	n/a	n/a	n/a	n/a	n/a
SC	State Average	\$298	\$595	\$595	n/a	n/a	n/a	n/a	n/a	n/a	n/a	n/a	n/a	n/a	n/a	n/a
TN	State Average	\$916	\$916	\$841	n/a	n/a	n/a	n/a	n/a	n/a	\$225	n/a	n/a	n/a	n/a	n/a
TX	State Average	\$811	\$1,293	\$1,293	n/a	\$329	n/a	n/a	n/a	n/a	n/a	n/a	n/a	n/a	n/a	n/a
WA	State Average	\$2,232	\$1,795	\$1,795	n/a	\$253	\$185	n/a	n/a	n/a	n/a	n/a	n/a	n/a	n/a	n/a

Appendix C: NAR Survey of Single-Family Impact Fees, 2002

State	County	Place	Туре	Total	Non-Util	Road	Water	Sewer	Park	Library	Fire	Police	School	Public	Drain
	Maricopa	Avondale	City	\$4,045	\$1,395	\$400	\$750	\$1,900	\$300	\$300	\$250	\$145			
	Maricopa	Fountain Hills	City	\$10,835	\$3,495	\$609	\$840	\$6,500		Ţ	¥	\$32		\$466	
	Maricopa	Gilbert	City	\$7,028	\$1,930	\$108	\$2,650	\$2,448	\$1,306		\$180	\$336		•	
	Maricopa	Mesa	City	\$2,914			\$901	\$920	\$559	\$322	\$108	\$104			
	Pima	Oro Valley	Town	\$4,082	\$2,008	\$2,008	\$2,074					·			
ΑZ	Pinal	Apache Junction	City	\$2,321	\$2,321	\$270	. ,		\$366	\$199		\$118	\$1,368		
ΑZ	Yavapai	Sedona	City	\$8,447	\$4,172	\$811		\$4,275	\$2,378			\$66		\$153	\$764
CA	El Dorado		County	\$17,443	\$17,443	\$9,896			\$1,772		\$1,915		\$3,860		
CA	Imperial	El Centro	City	\$2,536	\$2,536	\$333			\$696	\$480	\$173	\$265		\$589	
CA	Kern	Bakersfield	City	\$9,012	\$6,912	\$2,197		\$2,100	\$615				\$4,100		
CA	Kings	Lemoore	City	\$11,945	\$9,827	\$1,046	\$1,287	\$831	\$1,543		\$75	\$198	\$4,100	\$626	\$2,239
CA	Lassen	Susanville	City	\$7,516	\$6,881	\$980	\$635		\$201		\$960	\$880	\$3,860		
CA	Los Angeles	Signal Hill	City	\$25,993	\$13,658	\$218	\$12,335		\$13,440						
CA	Nevada	Truckee	Town	\$2,500	\$2,500				\$0		\$600		\$1,900		
CA	Orange	Garden Grove	City	\$2,745	\$1,795	\$595	\$950		\$1,200						
CA	Orange	Rancho Santa Mar	City	\$4,608	\$4,608	\$4,575						\$33			
CA	Riverside	Calimesa	City	\$10,052	\$3,603	\$24	\$2,561	\$3,888	\$2,727	\$378	\$141	\$333			
CA	Sacramento	Folsom	City	\$10,465		\$3,761			\$2,160		\$444		\$4,100		
CA	San Bernadino	Montclair	City	\$8,696	\$4,100		\$600	\$3,996					\$4,100		
CA	San Bernadino	Upland	City	\$7,404	\$7,404	\$1,252			\$2,052				\$4,100		
CA	San Bernardino	Hesperia	City	\$1,803	\$1,803	\$1,000			\$776			\$27			
CA	San Bernardino	Victorville	City	\$14,603	\$6,336	\$1,129	\$3,974	\$4,293	\$659	\$436	\$92		\$4,020		
CA	San Bernardino	Yucaipa	City	\$9,590	\$9,590	\$5,012			\$654		\$243		\$3,680		
CA	San Diego	Coronado	City	\$10,093	\$1,000		\$4,690	\$4,403						\$1,000	
	San Diego	Escondido	City	\$13,987	\$5,781	\$2,193	\$6,981	\$1,225	\$1,098					\$1,582	\$908
CA		Pismo Beach	City	\$5,061	\$2,691	\$718	\$1,203	\$1,167	\$751		\$502	\$172		\$549	
CA	Santa Barbara	Santa Maria	City	\$14,269	\$11,867	\$1,541	\$1,121	\$1,281	\$2,802	\$442	\$482		\$6,600		
	Stanislaus	Ceres	City	\$7,392	\$7,392	\$1,161			\$1,675		\$456		\$4,100		
CA	Stanislaus	Turlock	City	\$14,762	\$3,462		\$7,600	\$3,700	\$943					\$2,519	
	Adams	Brighton	City	\$8,757	\$4,632	\$457	\$3,000	\$1,125	\$600						\$3,575
CO	Arapahoe	Littleton	City	\$7,221	\$1,226		\$4,855	\$1,140	\$606			\$220	\$400		
	Boulder	Boulder	City	\$16,293	\$6,343	\$1,742	\$6,750	\$3,200		\$344	\$184		\$1,400		\$1,095
	Boulder	Longmont	City	\$8,309	\$3,797	\$600	\$3,774	\$738	\$2,300				\$640		\$257
	El Paso	Colorado Springs	City	\$1,604	\$1,604										\$1,604
	Mesa	Grand Junction	Town	\$725	\$725	\$500			\$225						
CO	Summit	Breckenridge	City	\$3,200			\$3,200								
	Weld	Windsor	Town	\$12,556	\$3,956	\$1,993	\$6,000	\$2,600							\$700
	Westminster	Westminster	City	\$2,338	\$2,338				\$1,462				\$876		
		Lewes	City	\$1,750				\$1,750							
	Brevard	Melbourne	City	\$3,692		\$864		\$1,551	\$288			\$34			
	Brevard	Viera	City	\$5,489		\$885	\$1,903	\$2,610			\$58	\$34			
	Broward		County	\$2,734	\$2,734				\$371				\$2,363		
	Clay	Green Cove Spring	•	\$1,387				\$1,152							
	Collier		County	\$8,346			\$1,275	\$1,575		\$299	\$430	\$118	\$1,778		
FL	Hillsborough	Tampa	City	\$2,445	\$1,095	\$900	\$1,350						\$195		

State	County	Place	Туре	Total	Non-Util	Road	Water	Sewer	Park	Library	Fire	Police	School	Public	Drain
FL	Indian	River	County	\$5,619		\$1,523	\$1,300	\$2,796							
FL	Lake	Mount Dora	City	\$6,523	\$2,765	\$1,083	\$1,290	\$2,468	\$308	\$47	\$60	\$35	\$1,232		
FL	Lake		County	\$2,705		\$1,343	+ 1,= 0 0	+ -, · · ·	*****	¥	\$130	***	\$1,232		
FL	Lee	City of Cape Coral		\$4,154		\$1,137	\$864	\$1,572	\$453		\$128		ψ·,===		
FL	Marion	Ocala	City	\$1,359	\$1,359	\$1,359	Ψ00.	Ψ.,σ.=	ψ.00		ψ				
FL	Miami-Dade	Aventura	City	\$1,555	\$1,555	ψ1,000			\$1,453			\$101			
FL	Orange	Avontara	County	\$8,704		\$2,075	\$1,095	\$2,487	ψ1,100		\$149	\$70	\$2,828		
FL	Palm Beach	Royal Palm Beach		\$1,637	\$1,637	Ψ2,010	ψ1,000	Ψ2,+01	\$1,176		\$340	\$46	Ψ2,020	\$75	
FL	Palm Beach	Wellington	City	\$1,743	\$1,743	\$332			\$1,411		ΨΟΙΟ	Ψισ		Ψισ	
FL	Palm Beach	vveiiington	County	\$5,576		\$3,055			\$1,173	\$221	\$110	\$115	\$901		
FL	Pinellas	Clearwater	City	\$3,212	\$1,832	\$1,632	\$480	\$900	ψ1,170	ΨΖΖΙ	ψιιο	ψιισ	ΨΟΟΙ	\$200	
FL	Polk	Lakeland	City	\$2,991	\$981	\$374	\$910	\$1,100	\$415		\$112	\$80		Ψ200	
FL	Polk	Lakeland	County	\$1,194	\$1,194	\$993	ψυτο	ψ1,100	ΨΤΙΟ		\$49	\$152			
FL	Sarasota		County	\$1,959	\$1,959	\$1,959					ψ+υ	ΨΙΟΖ			
FL	Seminole		County	\$5,971	\$2,881	\$1,271	\$990	\$2,100		\$54	\$172		\$1,384		
FL	St. Lucie	Port St. Lucie	City	\$3,683	\$3,683	\$1,632	φθθΟ	φ2,100	\$403	\$161	\$172	\$338	\$800	\$220	
FL	St. Lucie	FUIT St. Lucie	County	\$3,065	\$3,003	\$1,632			\$403	\$161	\$129	φυυσ	\$800	φΖΖΟ	
FL	Volusia	Deltona	City	\$569	\$5,125 \$569	φ1,03Z			\$433	\$101	\$136		φουυ		
GA	Cobb		City	\$509 \$500	\$509						\$130				
		Acworth							\$500	_ው	Ф4 О 4	¢7			
GA	Fayette	Peachtree	City	\$1,193	\$1,193				\$1,040 \$1,075	\$25	\$121	\$7			
GA	Fayette	Tyrone	City	\$1,075	\$1,075	CO4						Ф ГГО		Фго	
GA	Fulton	Roswell	City	\$1,995	\$1,995	\$81	#050	0750	\$1,303			\$553		\$58	
GA	Liberty	Hinesville	City	\$1,000	04.47 5	04.47 5	\$250	\$750							
ID	Ada	Ada Co Hwy Dist	Sp. Dist	\$1,175		\$1,175			Φ=00						
ID	Ada	Meridian	City	\$529	\$529				\$529						
	Bonner	Sandpoint	City	\$372	\$372		0000	A4 000	\$372		A 40				
ID	Elmore	Mountain Home	City	\$2,441	\$441		\$800	\$1,200	\$398		\$43				
ID	Jerome	Jerome	City	\$6,900	A 100		\$5,400	\$1,500	A 100						
ID	Polk	Johnston	City	\$432	\$432		0.1.100	**	\$432						
ID	Valley	McCall	City	\$7,315			\$4,400	\$2,915							
IL	Kane	Carpentersville	Village	\$2,365	\$65		\$900	\$1,400		\$65					
IN	Hamilton	Fishers	City	\$3,817	\$1,317	\$500		\$2,500	\$817						
KS	Leavenworth	Tonganoxie	City	\$1,750			\$500	\$1,250							
KS	Sedgwick	Wichita	City	\$1,440			\$940	\$500							
ME	York	Saco	City	\$2,465				\$2,465							
MD	Carroll		County	\$4,744					\$547				\$4,197		
MD	Charles		County	\$4,801	\$4,801								\$4,801		
	Frederick		County	\$6,901	\$6,901					\$392			\$6,509		
MD	Queen Anne's	Centreville	City	\$2,335	\$2,335						\$55		\$2,280		
MD	St. Mary's		County	\$4,500	\$4,500	\$450			\$675				\$3,375		
NV	Washoe	Sparks	City	\$3,440	\$3,220	\$1,928		\$220	\$628		\$121				\$543
NH	Hillsborough	Bedford	Town	\$6,709	\$6,709				\$1,025				\$5,684		
NH	Hillsborough	Manchester	Town	\$1,822	\$1,822						\$190		\$1,632		
NH	Merrimack	Bow	Town	\$7,683									\$7,683		
	Rockingham	Windham	Town	\$2,500									\$2,500		
	Orange	Carrboro	City	\$4,407									\$4,407		
	Butler	Oxford	City	\$20				\$20							

State	County	Place	Туре	Total	Non-Util	Road	Water	Sewer	Park	Library	Fire	Police	School	Public	Drain
	Shelby	Sidney	City	\$580			\$580								
	Warren	Lebanon	City	\$4,290	\$450		\$2,400	\$1,440	\$450						
	Cleveland	Norman	City	\$850	ψ.00		ψ=,	\$850							
	Payne	Stillwater	City	\$1,193			\$493	\$700							
	Clackamas	Molalla	City	\$8,630	\$3,536	\$2,939	\$2,113	\$2,981	\$308						\$289
	Clackamas	Wilsonville	City	\$10,658	\$5,256	\$2,693	\$3,898	\$1,504	\$2,142						\$421
	Deschutes	Redmond	City	\$3,369	\$3,369	\$1,664	ψ0,000	ψ1,001	\$1,611		\$94				Ψ121
OR	Jackson	reamona	County	\$761	\$761	ψ1,00-			\$761	+	ΨΟΤ				
	Klamath	Klamath Falls	City	\$3,078	\$798		\$855	\$1,425	\$798						
OR	Lane	Cottage Grove	City	\$864		\$615	\$24	\$36							
OR	Lane	Veneta	City	\$5,917	\$730	ψΟΙΟ	\$1,937	\$3,250	\$365	+					\$365
OR	Linn	Tangent	City	\$1,581	\$1,250	\$325	ψ1,337	\$331	\$805						\$120
	Marion	Salem	City	\$6,478	\$1,049	\$1,049	\$3,250	\$2,179	ψΟΟΟ						Ψ120
	Morrow	Irrigon	City	\$4,572	Ψ1,043	Ψ1,0-3	\$1,946	\$2,626							
	Multnomah	Fairview	City	\$5,259	\$1,371		\$2,056	\$1,832	\$1,031					\$100	\$240
	Umatilla	Hermiston	City	\$907	φ1,371		\$504	\$403	φ1,031					\$100	Ψ240
	Union	La Grande	City	\$525	\$525		φ50 4	ψ 4 03	\$525	-					
	Washington	Tigard	City	\$13,883	\$9,542	\$2,260	\$2,041	\$2,300	\$1,679				\$5,103		\$500
OR	Yamhill		City		\$1,980		\$1,100	\$1,200	\$480	+			φ υ, 103		\$300
	Kent	Newberg East Greenwich	City	\$4,280 \$8,178	\$8,178	\$1,500	\$1,100	φ1,200	\$3,164				\$4,690	\$324	
	Robertson	White House	City	\$1,245	\$1,245	\$381			\$3,164	-	\$186	\$282	Φ4,090	 \$324	
			City		\$1,245	φ30 I	\$396	\$72	\$390		\$100	⊅ ∠0∠			
	Burnet Collin	Marble Falls		\$468	Ф7 ГО	\$750		\$525		-					
		McKinney	City	\$1,700		\$750	\$425		Ф4C7						
	Collin Dallas	Plano Carrollton	City City	\$1,708 \$684	\$467		\$912 \$431	\$329 \$253	\$467						
															<u>ФОО</u>
	Guadalupe	Cibolo	City	\$1,320	\$353	\$260	\$568	\$398							\$93
	Kendall	Boerne	City	\$2,637	CO 704	#4.000	\$1,464	\$1,173	#4 000						
TX	Tarrant	Colleyville	City	\$6,956	\$3,764	\$1,962	\$2,936	\$256		-					
TX	Tarrant	Saginaw	City	\$1,838			\$1,538	\$225	\$75						
TX	Travis	Pflugerville	City	\$1,716			\$796	\$920	0.450	-					
UT	Salt Lake	Holladay	City	\$450					\$450				00.404		
	Chittenden	Richmond	Town	\$3,131	\$3,131				#4.050				\$3,131		
	Chittenden	Shelburne	Town	\$1,658	\$1,658	0.4.45			\$1,658	00.44	0 405	400	0747		
	Chittendon	Burlington	City	\$1,956	\$1,956	\$145			\$553	\$344	\$165	\$32	\$717		
	Franklin	Pasco	City	\$565	\$565	\$65	# 0.000	40.500	\$500						
	Grant	George	City	\$4,530	04.070		\$2,000	\$2,530					1 4.070		
	King	Carnation	City	\$1,378		A = 10			*				\$1,378		
	King	Duvall	City	\$6,435		\$2,710			\$1,000				\$2,725		
	King	Federal Way	City	\$2,710									\$2,710		
	King	Kenmore	City	\$3,308					\$1,087						
	King	Kirkland	City	\$1,578		\$966			\$612						
	King	North Bend	City	\$1,571	\$1,571				\$591				\$980		
	Kitsap	Bainbridge	City	\$4,390									\$4,390		
	Pierce	Gig Harbor	City	\$10,437		\$517	\$3,760	\$3,260	\$1,500				\$1,400		
	Pierce	Milton	City	\$2,134									\$2,134		
	Skagit	Mount Vernon	City	\$6,726					\$855		\$152		\$2,912	\$140	
WA	Skagit	Sedro-Woolley	City	\$4,715	\$4,715	\$2,820			\$250		\$227		\$1,418		

State	County	Place	Type	Total	Non-Util	Road	Water	Sewer	Park	Library	Fire	Police	School	Public	Drain
WA	Snohomish	Snohomish	City	\$4,687	\$4,687								\$4,687		
WA	Whatcom	Lynden	City	\$4,660	\$960		\$1,700	\$2,000	\$400		\$360				\$200
WI	Brown	De Pere	City	\$350	\$350				\$350						
WI	Dane	Cottage Grove	Village	\$1,490	\$215		\$731	\$544	\$215						
WI	Dane	Waunakee	Village	\$939	\$939				\$939						
WI	Dodge	Mayville	City	\$200	\$200				\$200						
WI	Milwaukee	Franklin	City	\$1,025	\$1,025				\$340	\$38	\$399	\$248			
WI	Milwaukee	Oak Creek	City	\$902	\$902				\$551	\$185	\$101	\$65			
WI	Ozaukee	Cedarburg	City	\$2,282	\$1,848			\$434	\$1,306	\$540		\$2			
WI	Ozaukee	Grafton	Town	\$1,000	\$1,000				\$1,000						
WI	Waukesha	New Berlin	City	\$493	\$493				\$142	\$154	\$174	\$23			
Count		•		150	130	73	69	72	96	22	44	33	51	15	17
Avera	ge Fee			\$4,465	\$3,075	\$1,462	\$2,108	\$1,729	\$1,044	\$254	\$257	\$159	\$2,905	\$573	\$818

Source: National Association of Realtors, NAR Survey of Single-Family Impact Fees, 2002 www.realtor.org/libweb.nsf/pages/fg805

Notes: derived from above source by Clancy Mullen, AICP, Duncan Associates, September 2003

Where fee appeared to be per square foot, 2,000 sq. ft. unit assumed; some fees are averages of low and high end of range.

Appendix D: Single-Family Impact Fees in California, 1999

Jurisdiction	Total	Non-Util	Roads	Water	Sewer	Drainage	Parks	Libraries	Fire	Police	Gen. Govt	Schools	Other
Arcadia	\$8,241	\$4,045		\$2,946	\$1,250		\$185					\$3,860	
Bakersfield	\$8,670	\$6,920	\$2,197	. ,	\$1,750		\$615					\$3,860	\$248
Berkeley	\$5,040	\$0	. ,	\$2,270	\$2,770							. ,	·
Brentwood	\$48,139	\$41,157	\$12,278	\$3,909	\$3,073		\$6,377		\$296		\$2,293	\$9,463	\$8,800
Brisbane	\$6,033	\$3,033	. ,	\$1,600	\$1,400		. ,		·		. ,	\$3,000	\$33
Butte Co.	\$7,123	\$7,123	\$1,670				\$1,189			\$389		\$3,860	\$15
Carlsbad	\$11,111	\$4,546		\$4,065	\$2,500	\$1,138	\$1,755				\$870	\$783	·
Chico	\$12,590	\$8,580	\$1,646		\$4,010		\$1,333		\$160	\$268	\$509	\$3,860	
Chino	\$15,323	\$9,964	\$669	\$1,252	\$4,107	\$1,186	\$3,155		\$309	\$309	\$475	\$3,860	
Chula Vista	\$23,468	\$16,024	\$4,948	\$4,500	\$2,944	\$916	\$3,625				\$2,150	\$3,860	\$525
Clovis	\$17,088	\$10,334	\$3,776	\$2,346	\$4,409	\$1,648	\$575		\$265			\$3,860	\$210
Corona	\$26,592	\$26,592	\$11,080			\$4,359	\$6,552	\$177	\$112	\$136		\$3,860	\$316
Cupertino	\$22,376	\$21,788			\$588	\$258	\$15,750					\$3,780	\$2,000
Dana Point	\$20,364	\$15,268	\$4,591	\$5,096			\$6,000		\$65		\$212	\$3,860	\$540
Delano	\$9,215	\$5,497	\$51	\$547	\$3,171	\$779	\$422		\$187	\$85	\$113	\$3,860	
El Dorado Co.	\$31,765	\$19,344	\$6,256	\$6,613	\$5,808		\$2,762		\$900			\$8,541	\$885
El Monte	\$8,230	\$6,673	\$883		\$1,557	\$307	\$1,623					\$3,860	
Fairfield	\$21,268	\$11,527		\$3,798	\$5,943		\$4,230				\$1,013	\$3,860	\$2,424
Folsom	\$24,267	\$19,425	\$3,381	\$2,457	\$2,385	\$540	\$3,974		\$426	\$320	\$840	\$9,616	\$328
Freemont	\$31,580	\$20,802	\$1,614	\$8,160	\$2,618		\$11,906		\$202		\$1,760	\$3,860	\$1,460
Fresno	\$10,711	\$5,929	\$716	\$1,666	\$3,115	\$738	\$338		\$278			\$3,860	
Grass Valley	\$19,157	\$8,003	\$660	\$3,045	\$8,109	\$238	\$1,948		\$710	\$459	\$308	\$3,680	
Gilroy	\$16,506	\$9,721	\$3,730	\$1,784	\$5,001				\$89	\$1,293	\$749	\$3,860	
Hayward	\$14,560	\$8,810		\$3,842	\$1,908		\$3,000					\$3,860	\$1,950
Half Moon Bay	\$30,847	\$9,286	\$1,825	\$6,970	\$14,591	\$555	\$2,970				\$76	\$3,860	
Huntington Beach	\$20,578	\$15,818	\$900	\$2,400	\$2,360	\$1,400	\$8,858	\$800				\$3,860	
Irvine	\$21,011	\$21,011	\$3,831				\$13,320					\$3,860	
Kern Co.	\$8,789	\$6,920	\$2,197		\$1,869		\$615					\$3,860	\$248
Lincoln	\$25,180	\$15,568	\$1,649	\$6,404	\$3,208		\$2,205	\$337	\$230	\$221	\$1,871	\$8,260	\$526
Long Beach	\$10,579	\$7,789	\$1,125	\$1,500	\$1,290		\$2,680		\$124			\$3,860	
Los Angeles	\$9,015	\$8,290			\$725	\$2,881	\$1,049					\$3,860	\$500
Los Angeles Co.	\$25,915	\$16,019	\$2,000	\$7,566	\$2,330		\$2,407	\$584				\$11,028	
Los Gatos	\$12,226	\$10,776	\$5,991	\$450	\$1,000	\$825	\$100					\$3,860	
Manteca	\$18,004	\$11,987	\$1,910	\$2,198	\$3,819	\$960	\$1,675	\$250		\$250	\$700	\$3,860	\$2,382
Merced	\$14,855	\$10,993	\$1,239	\$1,952	\$1,910	\$171	\$1,587		\$216	\$390		\$7,390	
Modesto	\$24,059	\$22,440			\$1,619							\$7,540	\$14,900
Monterey Co.	\$24,795	\$17,014	\$2,000	\$3,500	\$4,281		\$2,250		\$580			\$3,860	\$8,324
Moorpark	\$13,250	\$8,900		\$1,850	\$2,500	\$480	\$702	\$461	\$233	\$392		\$3,860	\$2,772
Moreno Valley	\$16,739	\$11,384	\$340	\$1,510	\$3,845		\$4,084				\$3,100	\$3,860	
Napa	\$29,050	\$15,338	\$7,339	\$8,052	\$5,660		\$3,185		\$216			\$3,860	\$738
Norco	\$17,106	\$13,563	\$999	\$1,485	\$2,058		\$3,483		\$1,560		\$1,190	\$4,860	
Oakland	\$9,095	\$4,160		\$4,330	\$605							\$3,860	\$300
Ontario	\$10,311	\$5,145		\$1,691	\$3,475		\$810		\$475			\$3,860	
Orange Co.	\$19,649	\$19,649					\$15,408	\$200	\$181			\$3,860	
Pasadena	\$7,752	\$5,192		\$1,300	\$1,260		\$756					\$3,680	\$756
Placerville	\$14,083	\$6,652	\$1,692	\$3,631	\$3,800		\$600		\$500			\$3,860	

Jurisdiction	Total	Non-Util	Roads	Water	Sewer	Drainage	Parks	Libraries	Fire	Police	Gen. Govt	Schools	Other
Redding	\$10,475	\$5,732	\$965	\$2,121	\$2,622	\$375	\$332					\$3,860	\$200
Redwood City	\$7,323	\$3,860	·	\$1,787	\$1,676		•					\$3,860	
Roseville	\$24,169	\$17,509	\$1,268	\$3,495	\$3,165	\$693	\$2,487		\$1,033		\$740	\$10,808	\$480
Sacramento	\$13,700	\$9,458	\$1,273	\$1,906	\$2,336	\$119	\$2,066					\$3,680	\$2,320
Sacramento Co.	\$23,388	\$16,826	\$5,172	\$3,662	\$2,900	\$1,830	\$2,570	\$265	\$449			\$6,540	
St. Helena	\$29,245	\$12,580	\$820	\$11,505	\$5,160	\$1,420	\$120		\$2,880		\$4,040	\$3,300	
Salinas	\$10,819	\$8,192	\$1,330		\$2,627	\$933	\$1,596	\$311				\$3,860	\$162
San Buenaventura	\$18,589	\$13,250	\$5,245	\$3,720	\$1,619	\$600	\$3,011					\$3,680	\$714
San Diego	\$14,615	\$5,405	\$175	\$4,135	\$5,075		\$1,084	\$256	\$30			\$3,860	
San Diego Co.	\$9,496	\$7,496			\$2,000	\$2,001	\$800		\$835			\$3,860	
San Francisco	\$6,116	\$3,440		\$2,676								\$3,440	
San Francisco Co.	\$12,338	\$11,161		\$667	\$510	\$1,111	\$3,570		\$300			\$6,180	
San Luis Obispo	\$25,180	\$18,150	\$1,350	\$4,398	\$2,632		\$3,594		\$368			\$3,000	\$9,838
San Luis Obispo Co.	\$16,212	\$11,001	\$1,875	\$3,180	\$2,031		\$1,708				\$3,277	\$3,860	\$281
San Mateo	\$17,875	\$14,440	\$2,241		\$3,435		\$8,269					\$3,800	
Santa Ana	\$15,329	\$11,916	\$7,126		\$3,413	\$540						\$3,860	\$390
Santa Barbara	\$8,221	\$3,860		\$3,018	\$1,343							\$3,860	
Santa Barbara Co.	\$31,168	\$22,953	\$9,075	\$6,841	\$1,374		\$7,186	\$289	\$933	\$329	\$1,281	\$3,860	
Santa Clarita	\$24,190	\$14,600	\$5,300	\$7,260	\$2,330		\$2,745					\$6,555	
Santa Cruz	\$25,187	\$21,111		\$3,356	\$720		\$6,000					\$3,300	\$11,811
Santa Maria	\$11,872	\$8,742	\$1,632	\$2,034	\$1,096	\$25	\$2,475	\$214	\$116	\$90	\$145	\$3,860	\$185
Santa Monica	\$20,081	\$15,699		\$2,400	\$1,982		\$200					\$3,860	\$11,639
Saratoga	\$13,995	\$12,995			\$1,000		\$9,315					\$3,680	
Shasta Lake	\$9,705	\$4,967	\$800	\$1,300	\$3,438		\$307					\$3,860	
Simi Valley	\$12,425	\$6,686	\$250	\$3,050	\$2,689	\$600	\$2,676					\$3,160	
Soledad	\$11,397	\$6,414	\$359	\$3,007	\$1,976	\$671	\$880		\$176	\$155	\$733	\$3,440	
Sonoma Co.	\$9,066	\$9,066	\$4,211				\$1,555					\$3,300	
S. Lake Tahoe	\$17,340	\$8,940		\$4,200	\$4,200							\$3,860	\$5,080
Stockton	\$19,077	\$11,572	\$2,132	\$1,805	\$5,700		\$1,479	\$239	\$118	\$259	\$124	\$6,540	\$129
Temecula	\$14,799	\$9,444	\$847	\$1,510	\$3,845	\$458	\$1,629	\$210	\$56		\$224	\$6,020	
Tracy	\$15,472	\$14,295	\$1,670	\$667	\$510		\$4,958				\$1,616	\$3,860	\$1,080
Truckee	\$13,102	\$7,470	\$1,700	\$707	\$4,925		\$1,010		\$900			\$3,860	
Tustin	\$17,530	\$14,865	\$2,725	\$500	\$2,165		\$8,280					\$3,860	
Vacaville	\$19,349	\$13,958	\$6,167	\$5,391		\$1,305	\$2,968		\$216	\$482	\$476	\$600	\$1,744
Vallejo	\$25,339	\$19,395	\$3,043	\$4,339	\$1,605		\$4,652		\$216		\$2,291	\$3,880	\$5,313
Visalia	\$6,641	\$5,671	\$842		\$970		\$534					\$3,860	
Walnut Creek	\$26,958	\$9,786	\$1,528	\$14,600	\$2,572	\$1,800	\$3,000					\$3,300	\$158
Wasco	\$7,521	\$3,947	\$87	\$1,150	\$2,424							\$3,860	
Watsonville	\$44,916	\$41,324	\$1,589	\$2,388	\$1,204	\$4,178	\$2,250		\$400		\$800	\$3,860	\$28,247
Windsor	\$23,086	\$14,357	\$5,788	\$1,229	\$7,500		\$1,254		\$287		\$1,258	\$3,860	\$106
Yuba City	\$10,003	\$6,403		\$1,800	\$1,800							\$3,860	\$2,543
Sample Size	87	87	63	69	79		75	14	40	17	30	86	44
Average Fee	\$17,191	\$11,884	\$2,758	\$3,369	\$2,901	\$1,051	\$3,235	\$328	\$441	\$343	\$1,174	\$4,354	\$3,036

California Department of Housing and Community Development, "Pay to Play: Residential Development Fees in California Cities and Counties, 1999," August 2001 http://www.hcd.ca.gov/hpd/pay2play/pay_to_play.html

Note: derived by Clancy Mullen, AICP, Duncan Associates, based on assumed single-family home of 2,000 sq. ft. with 3 bedrooms, September 2003

Appendix E: Oregon Survey of System Development Charges, 2002

										Lake					W	/ashington			
	# of Fees	Avg. Fee	Albany	Ashland	Bend	Corvalis	Eugene	Gresham	Hillsboro	Oswego	Medford	Portland	Roseburg	Salem	Springfield	County	West Linn	Wilsonville	Woodburn
Single-Family																			
Roads	16	\$2,289	\$1,502	\$2,044	\$2,600	\$1,890	\$1,312	\$1,202	\$2,390	\$4,226	\$3,370	\$1,506		\$1,049	\$871	\$2,390	\$4,217	\$2,774	\$3,286
Water	17	\$2,295	\$1,291	\$3,362	\$2,188	\$1,390	\$1,860	\$2,200	\$2,928	\$2,015	\$783	\$2,279	\$710	\$3,567	\$1,860	\$2,200	\$4,395	\$3,909	\$2,085
Wastewater	17	\$2,067	\$2,147	\$2,482	\$1,020	\$4,198	\$789	\$1,900	\$2,300	\$1,837	\$1,612	\$2,275	\$1,400	\$2,391	\$1,301	\$2,300	\$2,660	\$1,549	\$2,977
Drainage	15	\$477		\$532		\$96	\$560	\$1,012	\$500	\$107	\$463	\$475	\$400	\$383	\$888	\$500	\$455	\$434	\$347
Parks	16	\$1,881	\$1,745	\$1,041	\$921	\$1,835	\$982	\$1,038	\$1,748	\$2,281	\$1,086	\$1,611	\$500	\$2,485	\$1,000		\$8,228	\$2,206	\$1,386
Total	17	\$8,708	\$6,685	\$9,461	\$6,729	\$9,409	\$5,503	\$7,352	\$9,866	\$10,466	\$7,314	\$8,146	\$3,010	\$9,875		\$7,390	\$19,955	\$10,872	\$10,081
Non-Utility	17	\$4,346	\$3,247	\$3,617	\$3,521	\$3,821	\$2,854	\$3,252	\$4,638	\$6,614	\$4,919	\$3,592	\$900	\$3,917	\$2,759	\$2,890	\$12,900	\$5,414	\$5,019
Multi-Family																			
Roads	16	\$1,521	\$1,040	\$1,344	\$1,801	\$1,310	\$753	\$738	\$1,458	\$3,026	\$2,225	\$1,082		\$705	\$603	\$1,458	\$2,589	\$1,935	\$2,276
Water	16	\$918	\$1,291	\$1,871	\$547	\$420	\$822	\$375	\$1,505	\$537	\$278	\$380	\$189	\$1,784	\$481		\$1,151	\$977	\$2,085
Wastewater	17	\$1,502	\$2,147	\$1,929	\$816	\$1,268	\$675	\$1,330	\$2,300	\$490	\$1,048	\$1,820	\$1,400	\$1,196	\$597	\$2,300	\$2,068	\$1,176	\$2,977
Drainage	15	\$234		\$253		\$46	\$261	\$482	\$284	\$53	\$232	\$183	\$200	\$180	\$423	\$284	\$234	\$237	\$165
Parks	16	\$1,431	\$1,177	\$815	\$660	\$1,390	\$982	\$1,038	\$1,748	\$1,558	\$669	\$1,038	\$500	\$1,625	\$692		\$5,818	\$1,677	\$1,508
Total	17	\$5,352	\$5,655	\$6,212	\$3,824	\$4,434	\$3,493	\$3,963	\$7,295	\$5,664	\$4,452	\$4,503	\$2,289	\$5,490	\$2,796	\$4,042	\$11,860	\$6,002	\$9,011
Non-Utility	17	\$2,986	\$2,217	\$2,412	\$2,461	\$2,746	\$1,996	\$2,258	\$3,490	\$4,637	\$3,126	\$2,303	\$700	\$2,510	\$1,718	\$1,742	\$8,641	\$3,849	\$3,949
Quality Resta	urant																		
Roads	16	\$14,752	\$5,108	\$9,617	\$19,114	\$8,876	\$8,004	\$7,237	\$14,646	\$26,657	\$21,853	\$13,796		\$3,202	\$3,680	\$21,362	\$22,392	\$30,044	\$20,439
Water	16	\$3,419	\$1,404	\$1,946	\$3,572	\$757	\$3,037	\$2,449	\$4,780	\$2,741	\$1,709	\$2,480	\$1,159	\$5,823	\$2,568		\$7,177	\$9,254	\$3,840
Wastewater	17	\$3,112	\$1,899	\$1,434	\$2,082	\$2,285	\$2,760	\$10,531	\$763	\$2,499	\$1,073	\$4,127	\$1,714	\$3,904	\$1,365	\$1,878	\$5,384	\$886	\$8,327
Drainage	16	\$1,205	\$0	\$1,385		\$251	\$1,427	\$2,633	\$1,553	\$289	\$1,265	\$1,064	\$1,093	\$984	\$2,312	\$1,553	\$1,280	\$1,295	\$902
Parks	3	\$1,539							\$2,990									\$1,136	\$490
Total	17	\$21,620	\$8,411	\$14,382	\$24,768	\$12,169	\$15,228	\$22,850	\$24,732	\$32,186	\$25,900	\$21,467	\$3,966	\$13,913	\$9,925	\$24,793	\$36,233	\$42,615	\$33,998
Non-Utility	17	\$15,290	\$5,108	\$11,002	\$19,114	\$9,127	\$9,431	\$9,870	\$19,189	\$26,946	\$23,118	\$14,860	\$1,093	\$4,186	\$5,992	\$22,915	\$23,672	\$32,475	\$21,831
Office																			
Roads	16	\$3,614	\$1,251	\$2,356	\$4,683	\$2,175	\$1,961	\$1,773	\$3,588	\$6,531	\$5,354	\$3,380		\$785	\$902	\$5,234	\$5,486	\$7,361	\$5,008
Water	16	\$838	\$344	\$477	\$875	\$185	\$744	\$600	\$1,171	\$672	\$419	\$608	\$284	\$1,427	\$629		\$1,758	\$2,267	\$941
Wastewater	17	\$763	\$465	\$351	\$510	\$560	\$676	\$2,580	\$187	\$612	\$263	\$1,011	\$420	\$957	\$335	\$460	\$1,319	\$217	\$2,040
Drainage	15	\$315		\$339		\$61	\$350	\$645	\$380	\$71	\$310	\$261	\$268	\$241	\$566	\$380	\$314	\$317	\$221
Parks	3	\$377							\$733									\$278	\$120
Total	17	\$5,297	\$2,060	\$3,523	\$6,068	\$2,981	\$3,731	\$5,598	\$6,059	\$7,886	\$6,346	\$5,260	\$972	\$3,410	\$2,432	\$6,074	\$8,877	\$10,440	\$8,330
Non-Utility	17	\$3,746	\$1,251	\$2,695	\$4,683	\$2,236	\$2,311	\$2,418	\$4,701	\$6,602	\$5,664	\$3,641	\$268	\$1,026	\$1,468	\$5,614	\$5,800	\$7,956	\$5,349
Home Improve	ement Supe	rstore																	
Roads	16	\$3,652	\$2,165	\$2,757	\$3,681	\$4,521	\$3,727	\$1,923	\$1,834	\$2,840	\$6,971	\$2,940		\$1,412	\$2,710	\$1,834	\$10,579	\$729	\$7,816
Water	16	\$189	\$72	\$84	\$173	\$33	\$148	\$118	\$704	\$170	\$88	\$120	\$60	\$300	\$152		\$363	\$239	\$206
Wastewater	17	\$319	\$64	\$62	\$1,326	\$99	\$153	\$272	\$26	\$155	\$45	\$399	\$368	\$629	\$127	\$81	\$1,114	\$55	\$447
Drainage	15	\$361		\$390		\$71	\$402	\$742	\$438	\$81	\$357	\$285	\$308	\$277	\$652	\$438	\$361	\$365	\$254
Parks	3	\$301							\$771									\$92	\$39
Total	17	\$4,307	\$2,301	\$3,293	\$5,180	\$4,724	\$4,430	\$3,055	\$3,773	\$3,246	\$7,461	\$3,744	\$736	\$2,618		\$2,353	\$12,417	\$1,480	\$8,762
Non-Utility	17	\$3,810	\$2,165	\$3,147	\$3,681	\$4,592	\$4,129	\$2,665	\$3,043	\$2,921	\$7,328	\$3,225	\$308	\$1,689	\$3,362	\$2,272	\$10,940	\$1,186	\$8,109

Source: City of Eugene Public Works, "Systems Develoment Charges: Community Comparison," November 2002 http://www.ci.eugene.or.us/PW/SDC

Notes: Fees per dwelling unit or 1,000 sq. ft. based on 60-unit apartment complex, 1,900 sq. ft. restaurant, 20,000 sq. ft. office building and 190,000 sq. ft. home improvement supercenter Derived from original source by Clancy Mullen, AICP, Duncan Associates, September 2003

Appendix F: Texas Water and Wastewater Impact Fees

City	Water	Sewer	Total
Garland	\$357	\$0	\$357
Coppell	\$280	\$280	\$560
Grand Prairie	\$402	\$223	\$625
Carrollton	\$431	\$253	\$684
Arlington	\$383	\$315	\$698
Azle	\$600	\$105	\$705
Fort Worth	\$372	\$454	\$826
McKinney	\$425	\$525	\$950
Conroe	\$600	\$450	\$1,050
Houston	\$270	\$945	\$1,215
Plano	\$912	\$329	\$1,241
Frisco	\$570	\$768	\$1,338
Georgetown	\$825	\$600	\$1,425
New Braunfels	\$700	\$1,160	\$1,860
Keller	\$1,120	\$1,063	\$2,183
Allen	\$1,671	\$710	\$2,381
Lewisville	\$1,297	\$1,418	\$2,715
Grapevine	\$1,698	\$1,082	\$2,780
Laredo	\$1,229	\$2,074	\$3,303
Round Rock	\$2,910	\$1,059	\$3,969
Denton	\$3,155	\$1,437	\$4,592
Corinth	\$3,300	\$1,573	\$4,873
Highland Village	\$2,495	\$2,501	\$4,996
Flower Mound	\$1,212	\$4,204	\$5,416
Average	\$1,134	\$980	\$2,114

Source: City of Denton, "Development Impact Fee Survey: Water and Sewer Impact Fees as of 11-22-02"

Note: Denton fees were adopted May 13, 2003

Appendix G: Single-Family Impact Fees in Virginia, 2002

Jurisdiction	Water	Sewer	Roads	Total	Notes
Albermarle Co.	\$2,833	\$2,640		\$5,473	Local facilities charge + system devt charge + capacity charge
Appomattox	\$750	\$800		\$1,550	Availability fee
Augusta Co.	\$2,025	\$3,725		\$5,750	Excludes hookup fee
Bath Co.	\$400	\$400		\$800	Transmission and treatment fee
Bedford Co.	\$2,250	\$2,750		\$5,000	Excludes meter fee
Berryville	\$3,600	\$5,820		\$9,420	
Botetourt Co.	\$2,000	\$1,000		\$3,000	Offsite facilities fee
Bowling Green	\$3,000	\$3,500		\$6,500	
Caroline Co.	\$2,500	\$2,900		\$5,400	Availability fee
Chesapeake	\$2,580	\$2,860		\$5,440	Developer-funded portion plus regional sanitation district fee
Chesterfield Co.	\$2,877	\$1,465		\$4,342	
Culpeper	\$2,660	\$3,840		\$6,500	
Danville	, ,		\$500	\$500	
Dinwiddle Co.	\$1,700	\$3,100		\$4,800	
Fairfax Co.	\$6,000	\$0		\$6,000	Local facilities charge + availability fee
Falls Church	\$2,400	\$1,035		\$3,435	· ·
Fluvanna Co.	\$520	+ /		\$520	Fork Union Sanitary District
Frederick Co.	\$4,320	\$4,795		\$9,115	
Fredericksburg	\$2,400	\$2,400		\$4,800	Availability fee in expansion area
Front Royal	\$2,800	\$2,800		\$5,600	, , , , , , , , , , , , , , , , , , , ,
Goochland Co.	\$2,500	\$3,500		\$6,000	
Hamilton	\$10,000	\$500		\$10,500	
Hanover Co.	\$3,280	\$5,560		\$8,840	
Harrisonburg	ψο,200	\$315		\$315	Availability fee
Henrico Co.	\$1,470	\$2,960		\$4,430	/ trailability 100
Henry Co.	Ψ1,470	Ψ2,000	\$815	\$815	
Herndon	\$2,130	\$600	ψΟ1Ο	\$2,730	
Isle of Wight Co.	\$3,000	\$3,000		\$6,000	Excludes \$3,000 "meter fee"
James City Co.	\$1,300	ψ5,000		\$1,300	Local facilities fee
Kilmamock	\$1,500	\$2,500		\$4,000	Local facilities fee
King George Co.	\$3,700	\$4,800		\$8,500	
Loudoun Co.	\$3,700	\$4,933		\$8,508	Excludes meter fee
Manassas	\$2,000	\$5,000		\$7,000	First 24 fixture units
Manassas Park	\$2,800	\$8,200		\$11,000	1 list 24 lixture utilis
Middleburg	\$4,500	\$4,500		\$9,000	Excludes meter fee
Middletown	\$2,000	\$2,500		\$4,500	Excludes fileter fee
New Kent Co.	\$2,000	\$4,000	\$1,000	\$7,200	Excludes meter fee
Newport News	\$951	\$2,000	\$633	\$3,584	System development charge
Orange	\$1,500	\$2,000	ψυυυ	\$3,500	System development charge
Poquoson	ψ1,500	\$6,000		\$6,000	Availability fee (low income exemptions)
Powhatan Co.		\$0,000	\$2,696	\$2,696	Availability lee (low income exemptions)
Prince George Co	\$2,500	\$3,500	φ2,090	\$6,000	
Prince William Co	\$4,100	\$5,700		\$9,800	Excludes meter fee (local facilities fees may apply)
Purcellville	\$8,000	\$7,000		\$15,000	Availability fee
Remington	\$3,000	Ψ1,000		\$3,000	Availability 100
Roanoke Co.	\$2,690	\$2,000		\$4,690	Offsite facilities fee
Rockbridge Co.	\$2,690	\$1,400		\$2,500	Availability fee (excludes hookup fee)
Round Hill	\$1,100	\$8,000		\$2,500	Fees higher outside town
Shenandoah	\$1,500	\$2,000		\$3,500	Fees higher outside town
Smithville	\$1,100	\$3,740		\$4,840	rees riigher outside town
	\$4,075				Excludes meter fee
Spotsylvania Co. Stafford Co.	\$3,600	\$2,850 \$3,500	¢4 200	\$6,925 \$8,300	Availability fee; average road fee
Staunton	\$2,625	\$3,200	\$1,200	\$5,825	Availability lee, average load lee
Suffolk	\$3,590 \$1,250	\$1,750		\$5,340 \$3,250	
Urbanna	\$1,250	\$2,000			
Warrenton	\$2,700 \$1,700	\$4,100		\$6,800	Availability foo /higher systems sity)
Winchester	\$1,700	\$2,200		\$3,900	Availability fee (higher outside city)
Woodstack	\$2,000	#0.000		\$2,000	Foo is ever and above setual seet
Woodstock	\$2,000	\$3,000		\$5,000 \$5,705	Fee is over and above actual cost
York Co.	\$2,875	\$2,850		\$5,725	
Averege	#0.70 E	¢2.400	64 4 44	ΦE 440	
Average	\$2,735	\$3,160	\$1,141	\$5,413	
Sample Size	55	53	6	60	

Source: University of Virginia, Weldon Cooper Center for Public Service, "2002 Tax Rates, Virginia's Cities, Counties and Selected Towns," 21st Annual Edition, Sections 22 and 23, http://www.virginia.edu/coopercenter/vastat/taxrates2002

Note: Utility connection fees not specified as to type and less than \$2,000 each for both water and sewer were excluded.

Appendix H: Single-Family Impact Fee Survey, Washington State, 1998-1999

	Roads	Parks	Schools	Fire	Total	Notes
Clark County	\$1,707	\$1,400	\$2,150		\$5,257	Road fee is avg.
La Center	\$2,248	\$698	\$1,130		\$4,076	
Ridgefield	\$1,913	\$1,408	\$1,600		\$4,921	
Washougal	\$775	\$600	\$1,600		\$2,975	
King County	\$1,301	\$1,993	\$2,575		\$5,869	Road/school fees avg.
Bellevue	\$750				\$750	
Enumclaw	\$2,610		\$2,096		\$4,706	
Duvall	\$2,710	\$1,000	\$973		\$4,683	
North Bend		\$591	\$980		\$1,571	
Redmond	\$967	\$1,478		\$78	\$2,523	
Kittitas County						
Ellensburg		\$613			\$613	
Kitsap County	\$520	\$491	\$963		\$1,974	
Bainbridge Island			\$3,030		\$3,030	
Pierce County		\$250	\$1,425		\$1,675	
Buckley		\$447	\$1,425		\$1,872	
Eatonville		\$400	\$1,425		\$1,825	
Puyallup		\$491	\$1,425		\$1,916	
University Place		\$322			\$322	
Skagit County			\$1,654		\$1,654	
Burlington	\$35	\$250	\$2,652	\$68	\$3,005	
Mt. Vernon	\$2,442	\$855	\$2,912	\$313	\$6,522	
Snohomish County	\$1,665	\$1,899	\$1,610		\$5,174	Road est.; park/school avg.
Gold Bar	\$5,145	\$628	\$1,760		\$7,533	
Mukilteo		\$1,300			\$1,300	
Stanwood	\$800	\$641	\$635	\$200	\$2,276	
Sultan	\$1,628				\$1,628	
Thurston County			\$985		\$985	
Tumwater	\$979	\$564	\$1,703		\$3,246	
Yelm	\$758				\$758	
Wahkiakum County			\$2,200		\$2,200	
Average Non-Utility Fee	\$1,609	\$833	\$1,692	\$165	\$2,895	
Sample Size	18	22	23	4	30	

Source: Municipal Research & Services Center website (www.mrsc.org) accessed 6/5/2000, no longer available on-line based on Association of Washington Cities 1998 Tax & User Fee Survey, 1998 Washington Association of Counties survey and 1999 Survey of Clark and Thurston Counties by MRSC.